



FRC B2M-B2B Hub System Architecture for theWA Gas Retail Market





Prepared by: AEMO Reform Delivery

Version: 3.7

Effective date: 30 June 2023

Status: FINAL

Approved for distribution and use by:

Approved by: Violette Mouchaileh

Title: Executive General Manager – Reform Delivery

Date: 10/03/2023



Contents

Curre	ent versio	on release details	3	
1.	Introduc	etion	4	
1.1.	Purpose		4	
1.2.	Audience			
1.3.	Related documents			
1.4.	Definitio	ns and acronyms	5	
1.5.	Outline		6	
2.	Archited	ctural overview	7	
2.1.	Design of	putline	7	
2.2.	Compon	ent layers	9	
2.3.	Commu	nication methodology	10	
2.4.	Timing o	onsiderations for transaction priorities	12	
3.	Applica	tion layer	16	
3.1.	Transac	tion application	16	
3.2.	External	connectivity	20	
3.3.	Message	e service interface	21	
4.	Messag	e layer	21	
4.1.	Message	e service handler	21	
4.2.	ebXML I	Message Service Specification	22	
4.3.	Packagii	ng	22	
4.4.	Routing		25	
4.5.	Delivery		26	
4.6.	Message	e Service Handler Services	30	
5.	Transpo	ort layer	30	
5.1.	Message	e Transport Interface	30	
5.2.	•	infrastructure	31	
6.	Security		31	
6.1.	-	nagement	32	
6.2.	Encrypti		32	
6.3.	Digital si		32	
Anne	ndiy A	Additional Transport Information in Interface Control Document (ICD) (WA		
Appe	maix 7ti	only)	34	
Versi	ion releas	se history	35	
Fig	ures			
Fiaur	e 1 FRC	B2B System	8	
Figur		cal Component View		
9 ~ 1				



Figure 3	Successful message exchange sequence diagram	11
Figure 4	Failed message exchange sequence diagram	11
Figure 5	Lost message acknowledgment sequence diagram	12
Figure 6	Transaction exchange sequence diagram	12
Figure 7	Timing steps in the Message cycle	13
Figure 8	Timing steps in the transaction and response cycles	15
Figure 9	Top level format of all aseXML documents	16
Figure 10	aseXML header element format	17
Figure 11	aseXML transactions element format	17
Figure 12	aseXML transaction element types	18
	aseXML acknowledgments element format	
Figure 14	Transaction acknowledgment format	19
Figure 15	aseXML event element format	19
Figure 16	aseXML Supported Versions element format	19
Figure 17	ebXML message structure and composition	23
Figure 18	ebXML message delivery sequence	27

Current version release details

Version	Effective date	Authors	Summary of changes
3.7	30/06/2023	D Freeman Nandu Datar	 IN001/23W Updated from SSL to TLS IN005/23 – Transfer SA specific details

Note: There is a full version history at the end of this document.



1. Introduction

1.1. Purpose

This document provides a comprehensive architectural overview of the transaction and messaging system based around the FRC Hub used in the Western Australian Gas Retail Market. The FRC Hub will be used for communication between participants and the Gas Retail Market System (GRMS) and also for B2B communications.

This document forms part of the AEMO Specification Pack that has been prepared by AEMO for the benefit of Market Participants in the Western Australian Gas Market.

Notes: While this document is intended to support the B2M and B2B requirements in WA gas retail market, references to the 'FRC B2B System' and 'FBS' have been left intact for consistency with existing Victorian documentation. As both B2M and B2B transactions will use the same architecture, the term 'B2B'has been used to apply to both transactions between participants and also transactions to the Market System.

Please refer to Appendix B for the ICD references for dataflow types supported in addition to those based on the AEMO FRC B2B documentation. eg secure ftp.

1.2. Audience

The document has been written for business and IT personnel within industry participants in the Western Australian Gas Retail Market, as well as AEMO's business and IT personnel. It is expected that the audience will have a familiarity with the overall business endeavour of Gas FRC in Western Australia and with the artefacts listed in the Related Documents section of this document.

1.3. Related documents

This document should be read in conjunction with the other documents contained within the AEMO Specification Pack as defined in the AEMO Specification Pack – Usage Guidelines.

1.3.1. Victoria

A number of documents were referred to in the Victorian version of this document. For further information about Victorian processes and specifications of the following related documents or artefacts that have been issued as part of Participant Build Packs 1 and 2 and should be read in conjunction with this document. The table below defines the documents referred to in the Victorian version of this document. Latest versions of the Victorian documents can be obtained from AEMO.

AEMO | 30 June 2023 Page 4 of 35



Ref	Artefact Name	Version	Responsible Party or Authors
1	Full Retail Gas Contestability B2B Infrastructure Report	1.0	Housley Communications
2	ebXML Message Service Specification	1.0	UN/CEFACT and OASIS
3	Participant Build Pack 1 (familiarity only)	Current version as published in the GIP	AEMO
4	Participant Build Pack 2 (familiarity only)	Current version as published in the GIP	AEMO
5	Participant Build Pack 3 Interface Definitions (familiarity only)	Current version as published in the GIP	AEMO
6	aseXML Standards and Guidelines	Current version as published in the GIP	ASWG

1.4. Definitions and acronyms

Term	Definition			
aseXML	The XML framework recommendations adopted by the aseXML Standards Working Group to support Business-to-Business electronic data interchange.			
AEMO	Austrailian Energy Market Operator			
ASWG	The aseXML Standards Working Group			
BAR	Balancing, Allocation and Reconciliation. Functionality associated with the SA/WA GRMS systems.			
B2B	Refers to Business-to-Business transactions between participants in any business interest group. Some Gas B2B participants may also be participants in the National Electricity B2B group, as well as in Government procurement B2B initiatives, and commercial groupings.			
B2M (and M2B)	"B2M" refers to transactions passed between a participant and AEMO, as opposed to transactions between two participants.			
ebXML	A protocol neutral, XML based system for exchanging business messages. ebXML layers technologies on the emerging Web Services and SOAP technologies to provide collaboration, security, and reliability.			
e-Commerce	"E-Commerce" is a general term, meaning commercial transaction processing using electronic means. It is most often used to refer to buying and selling products over the Internet. E-Commerce can be conducted over alternative networks, other than the Internet itself. B2B and B2M are a subset of e-Commerce.			
FBS	FRC B2B System. The subject of this document, and the FRC B2M-B2B Hub System Specifications document.			
FBS Administration	The party responsible for administering the FRC B2B System. Currently this is AEMO. This party will also administer the Hub for the WA B2M solution.			
FBS Certificate Authority	This is the component that will administer X509v3 keys in the FBS. This includes distribution of keys to the participant PKI.			
FRC	"FRC" refers to the government requirement for Full Retail Contestability.			
FRC Hub	The FRC Hub is an XML Gateway that is nominated to act as a central transit point for all B2B and B2M transactions for participants within the various Gas Industries, including Western Australia. The key characteristic of the Hub compared to a Gateway is that the hub receives and routes all messages, so there is additional emphasis on routing, throughput, availability and management tools.			
GRMS	Gas Retail Market Service or System (depends on context)			

AEMO | 30 June 2023 Page 5 of 35



Definition		
In a hub approach a transaction is first sent by an originating participant's gateway to a hub; the hub then redirects the transaction to the target participant's gateway. The alternative is a peer-to-peer approach.		
The Internet is the aggregated system of interconnected networks based on the IP protocol standards.		
IP stands for Inter-networking Protocol. It is the network layer protocol used by most modern networks, including the Internet and MarketNet.		
Private Wide Area Network (WAN) accessible only to registered market participants used to access AEMO market systems.		
Refers to a single XML envelope sent between two participant's XML gateways, perhaps via a hub. A message can contain multiple transactions. A transaction exchange may require multiple messages.		
Message Service Handler for ebXML gateways.		
A "Participant" refers to any organization participating Retail Gas Market including AEMO.		
The Reference Participant Site, against which participants will be able to test and certify aseXML schema implementation, and ebXML Message Service Handler interoperability.		
South Australia / Western Australia – two separate jurisdictions for the GRMS.		
Simple Object Access Protocol. This is the fundamental packaging unit in the emerging Web Services technologies.		
A "Transaction" is different from "message" in the same way that a letter is different from an envelope. A message contains one or more transactions. A transaction originates in a participant's back-end systems, and its destination is another participant's back-end systems. The transaction is wrapped in an XML message to facilitate transport to its destination.		
"Transaction Exchange" refers to a group of several transactions that are exchanged by two participants over a period of time to effect, for example, initiating a customer transfer.		
Protocols are the various standards used to define how communications are handled at various levels. There are usually several protocols that might be used at each layer or sub-layer.		
Victorian Gas Industry		
An XML Gateway is a server or group or servers that has the following functions and tools: The ability to translate transactions between back-end systems and XML. The ability to parse XML messages against an XML schema to identify if they are well formed. The ability to receive and send XML messages over a variety of standard transport protocols. Tools to define and apply business rules for routing, acknowledging and tracking XML transactions between participants and back-end applications. Development Tools to allow integration with a variety of back-end systems. An XML Gateway may be a part of a larger, full function, e-commerce server		

1.5. Outline

Chapter 2. *Architectural Overview* – Gives the overview and a definition of the FRC B2B System architecture. This will apply to both B2B and B2M transactions.

Chapter 3. *Application Layer* – This section describes functional and operational aspects of the aseXML Transaction Application. Topics include the obligations of the application, schema and

AEMO | 30 June 2023 Page 6 of 35



schema validation, and interoperability. The section also describes the participant Communications Infrastructure, Public Key Infrastructure and the Message Service Interface, which will mediate between the Message Service Handler and these other applications / infrastructure-elements.

Chapter 4. *Message Layer* – The Message Service Handler (MSH) is the centrepiece of the messaging system in the FRC B2B System. The MSH is the implementation of the ebXML Message Service Specification. Packaging, routing, and delivery are dealt with in detail. The handler services, being Message Status Request, and MSH Ping are also described.

Chapter 5. *Transport Layer* – The Message Transport Interface section deals with the interface between the Message Service Handler and transport protocols to be supported. Network infrastructure is dealt with; topics here are the system topology, gateways, the hub, and expected network traffic.

Chapter 6. Security – Security issues are descriptively treated, an emphasis here is to give participants an understandable treatment of the issues involved as well as the expected implementation detail, and participant requirements. Details, which would themselves compromise the security approach, have been excluded. The three sections are Key Management, Encryption, and Digital Signature.

2. Architectural overview

2.1. Design outline

The recommendations of the Housley report for the Victorian Gas Industry set the majority of the parameters that frame the design of the FRC B2B System (FBS). This system is comprised of four types of components

• The FRC Hub

The FBS Certificate Authority

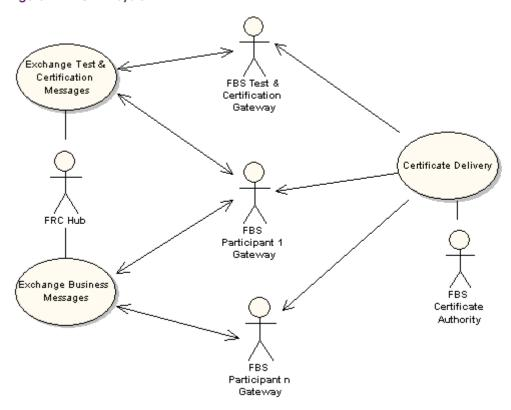
- The FBS Test and Certification Gateway
- Multiple Participant FBS Gateways.

The system relationships are shown in Figure 1.

AEMO | 30 June 2023 Page 7 of 35



Figure 1 FRC B2B System



VENCorp (now AEMO) originally designed and developed the FRC B2B System, which comprises of the design and delivery of the FRC hub, the FBS Certificate Authority, the FBS Test and Certification Gateway and the provision of FBS Gateway protocols, in the form of the build packs, to the participants.

Structural details that need to be noted are:

2.1.1. Messaging

Message handling is to be implemented using ebXML envelopes. FBS Gateways will deploy a complying ebXML Message Service Handler (MSH)

2.1.2. Topology

The FRC B2B System specifies a hub-and-spoke architecture. The participants are responsible for developing and maintaining their own FBS Gateways.

2.1.3. Transport Protocol

The transport protocol supported is HTTP.

2.1.4. Encryption

Transport layer encryption using X509v3 certificates with TLS will provide data security. The FBS Certificate Authority will issue X509v3 certificates for encryption/decryption.

AEMO | 30 June 2023 Page 8 of 35



2.1.5. Authentication and Non-Repudiation

Authentication and Non-Repudiation of Receipt will be established by complying with ebXML signed reliable delivery with signed acknowledgement. The signature will apply to the ebXML payload, using X509v3 certificates. The FBS Certificate Authority will issue certificates for signing and verifying.

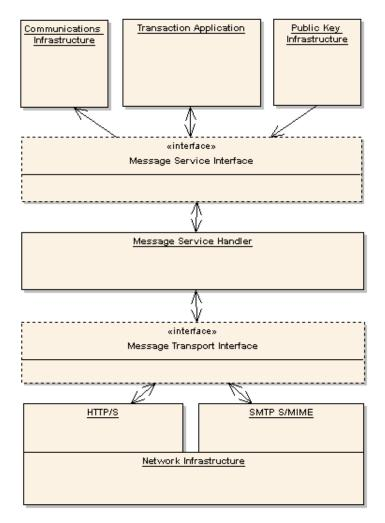
2.1.6. Networks

The FRC B2B System will be configured to accept messages from the Internet, and from the MarketNet Network. Participants may only use these two networks.

2.2. Component layers

The FRC B2B System, as it applies to FBS Gateways, is described in terms of implementation in component layers. These layers are logical components; implementation details are the responsibility of the participants.

Figure 2 Logical Component View



AEMO | 30 June 2023 Page 9 of 35



2.3. Communication methodology

A most significant feature of the architecture is the functional separation of transactions and messages.

Transactions are conducted on the basis of a set of industry rules encapsulated in the aseXML schema and expressed in aseXML documents. They will be managed by an aseXML transaction application.

Messages will be managed by a Message Service Handler and will either

Contain aseXML documents (either transactions or transaction acknowledgements) as their payload, or

Be message acknowledgements of a message with such a payload.

Messages will conform to the ebXML standard, and will use the features provided within ebXML to provide security and non-repudiation.

2.3.1. Signals and responses

Message acknowledgements

In the FBS an ebXML message receiver will send a signed ebXML Message Acknowledgement as a signal to indicate that all the following conditions have been met:

- 1. A signed ebXML message with a payload has been received from a known source.
- 2. That the payload signature is valid.
- 3. That the payload is a well formed and schema valid aseXML document.
- 4. Message Acknowledgments must be received within time constraints. These constraints are defined in Section 2.3 of the FBS B2M-B2B Hub System Specifications document.
- 5. The time by which the acknowledgement should be received is referred to as t1

Transaction acknowledgements

In the FBS an aseXML application will send a Transaction Acknowledgement as a signal to indicate that the following about the aseXML document:

- 1. The transaction was part of a valid XML document.
- 2. The transaction has passed business rule validity checks and has been accepted for business processing.
- 3. The receiver has taken full responsibility for the transaction even though further work to provide a Transaction Response may be ongoing.
- 4. The time by which High Priority Services should provide a Transaction Acknowledgement is governed by strict constraints. These constraints are discussed here and are defined in Section 2.3 of the FBS B2M-B2B Hub System Specifications document.
- 5. The time by which the acknowledgement should be received is referred to as t2.

Transaction responses

The conditions that govern the generation of a Transaction Response are defined in the *Retail Market Proceduress*.

AEMO | 30 June 2023 Page 10 of 35




The time by which the Transaction Response should be received is referred to as t3

2.3.2. Message exchange scenarios

These scenarios show an abstraction of the ebXML reliable messaging process. This process is discussed in detail in section 4.5 of this document, and the discussion there describes the role of the hub in this process. The scenarios here deal at a high level with interchanges between participants.

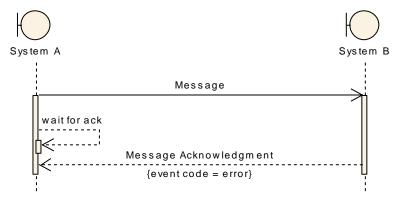
The figure below depicts a successful message exchange scenario. A message may carry a transaction or a transaction acknowledgment.

Figure 3 Successful message exchange sequence diagram



Message delivery may fail in several ways. One scenario occurs for example, if the message has a payload that does not satisfy the signature that has been applied to it. On this ground the recipient of the message rejects it and issues a message in error message.

Figure 4 Failed message exchange sequence diagram

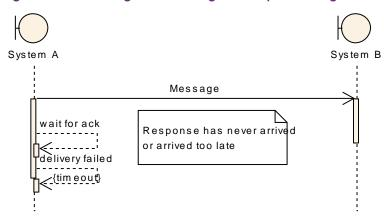


Another delivery failure scenario may be caused by the fact that a message, or its acknowledgement has been lost. A message acknowledgment hasn't arrived within predetermined time interval. The message originator (System A) will timeout and will either retry sending the message again or inform the System A about a communications failure. The detail as to how the FBS deals with these circumstances is described in section 4.5.

AEMO | 30 June 2023 Page 11 of 35



Figure 5 Lost message acknowledgment sequence diagram

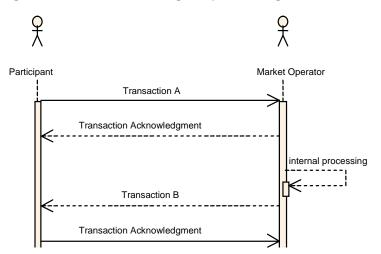


2.3.3. Transaction exchange scenario

The transaction exchange process is an application level process. Transactions are described in an aseXML document; this document is carried as the payload of an ebXML message.

The figure below shows an example of a successful transaction exchange scenario. A transaction, for example a Customer Transfer Request, is sent to AEMO. AEMO acknowledges receipt of the transaction. Following some internal processing, AEMO issues a transaction to that Participant and this transaction is also duly acknowledged.

Figure 6 Transaction exchange sequence diagram



2.4. Timing considerations for transaction priorities

The FBS has a variety of high-level performance requirements with respect to time. The first decomposition of these requires inspection of the Transaction Cycle latencies, and each step in the Transaction Cycle decomposes further into a complete Message Cycle. This chapter works from the bottom up, dealing with the Message Cycle then the Transaction Cycle.

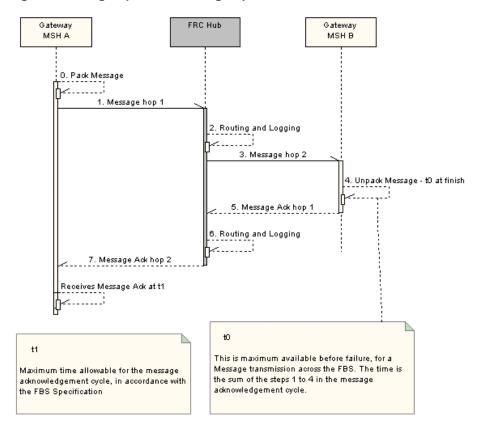
Transaction priorities and their related time constraints are an aseXML application level consideration. These timing considerations are then superimposed on the ebXML reliable messaging system. The reliable messaging system has its own set of timing parameters; however it is important to note that these are independent of aseXML Transaction performance requirements.

AEMO | 30 June 2023 Page 12 of 35



2.4.1. Message cycle latencies

Figure 7 Timing steps in the Message cycle



Expected time latencies that apply to steps 1 through 7 in figure 2.4.1.1 are detailed in the following table:

		Transmission latencies			Nominal failure po	pints
	step	99% < t	0.9% < t	0.1% > t	medium and low priority	high priority
	0					
	1	10	180	360	360	10
	2	2	30	40	40	10
	3	10	180	360	360	10
	4	6	180	360	360	30
	5	5	10	20	20	10
	6	2	10	20	20	10
	7	5	10	20	20	10
Single cycle		40	600	1180	1180	90
Attempts					3	1
Cycle total					3540	90
Time t0					3480	60
Time t1					3600	120

AEMO | 30 June 2023 Page 13 of 35



All times in this table are in seconds.

The step column refers to the steps in figure 2.4.1.1

The Transmission latencies columns refer to a % of transactions against a time interval 't'. In the cases of the 99% and 0.9% columns, the time refers to the maximum time 't' by which the respective steps are expected to be complete, while in the case of the 0.1% column the expectation is that the time taken will be greater than time 't'.

The nominal failure points are broken into two categories – those for medium and low priority messages, and those for high priority messages. It is expected that high priority messages will be around 1 KB in size, whereas low and medium priority messages may be up to three orders of magnitude larger in size.

The Single Cycle row refers to the maximum time expectation for a single attempt within the messaging cycle. The ebXML reliable messaging protocol provides for repeat attempts.

The Attempts row refers to the maximum number of times a message can be sent. The number of retries is the number of attempts minus 1.

The Cycle Total is the total duration allowing for all attempts.

At the end of step 4 in the message cycle, at most t0 has elapsed before the message contents have been handed over to the application

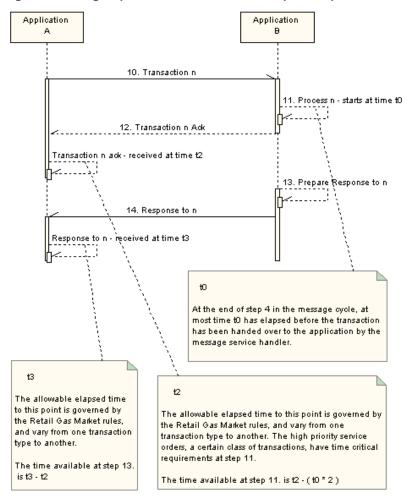
Time t1 is the maximum time allowable for the message and acknowledgement cycle to be completed.

AEMO | 30 June 2023 Page 14 of 35



2.4.2. Transaction and response cycle latencies

Figure 8 Timing steps in the transaction and response cycles



The maximum time for completion of each of steps 10, 12, and 14 = time t0.

Time available at step 11 = t2 - (t0 * 2)

Time available at step 13 = t3 - t2

2.4.3. Time definitions

Allowable time drift on Message Service Handlers is \pm 15 seconds, hence maximum time error will be 30 seconds.

t0 is the maximum time duration before transaction processing can begin.

For high priority messages there are no retries counted, and message acknowledgement times are not included

t0 = sum(steps 1 to 4)

For other medium and low priority messages t0 = t1

t1 is the maximum time duration before message acknowledgment receipt

AEMO | 30 June 2023 Page 15 of 35



The t1 times are defined in Section 2.3 of the FRC B2M-B2B Hub System Specifications

t2 is the maximum time duration before transaction acknowledgement receipt

The high priority t2 time is defined in Section 2.3 of the FRC B2M-B2B Hub System Specifications

All other t2 times are governed by the Retail Market Procedures and will be policed by audit.

t3 is the maximum time duration before a transaction response is received.

The t3 times are governed by the Retail Market Procedures and will be policed by audit.

2.4.4. Critical time requirements

High priority service orders impose some very specific maximum-duration processing times. Specifically for participants these relate to the times available at step 4 in the Message Cycle, and step 11 in the Transaction Cycle.

There is a specific detailed analysis of these times in Section 2.3.2 of the FRC B2M-B2B Hub System Specifications

It is important to note there also must be a fallback mechanism for high priority service orders.

3. Application layer

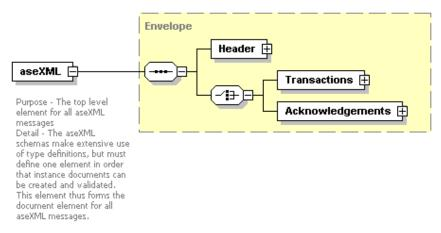
3.1. Transaction application

Transactions are handled in the FBS Gateway at an application level. Transactions are expressed in aseXML. The aseXML application is not responsible for transport, routing and packaging. The applications will interact with back end systems at participant sites, and hence will need to run on disparate hardware and software platforms. Participants are responsible for the development and deployment of their own aseXML application. There will be an ongoing need for maintenance and compliance with aseXML as it evolves.

3.1.1. aseXML document format

An aseXML document must contain a Header that identifies the document, its originator and the destination. The document may carry either transactions or acknowledgments.

Figure 9 Top level format of all aseXML documents



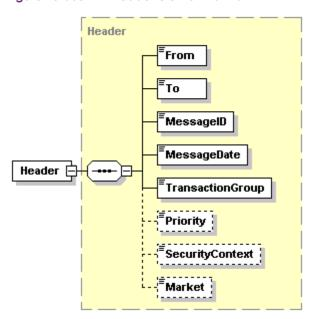
AEMO | 30 June 2023 Page 16 of 35



3.1.2. aseXML header format

All the guidelines pertaining to the aseXML headers established in the aseXML Standards and Guidelines document will be adhered to. This information contained in the header is needed both by the aseXML Transaction Application and by the Message Service Handler header processor for addressing the ebXML message. The aseXML Header structure is shown in figure 3.1.2.

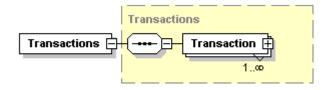
Figure 10 aseXML header element format



3.1.3. aseXML transaction format

One or more transactions can be encapsulated within a single Message.

Figure 11 aseXML transactions element format

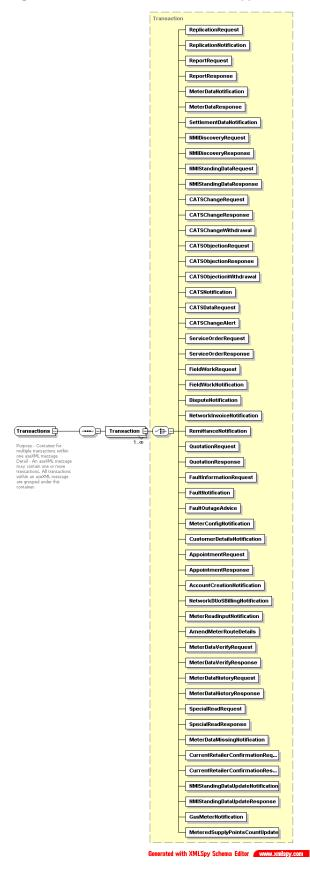


Here an individual transaction can be present according to the types in the following figure.

AEMO | 30 June 2023 Page 17 of 35



Figure 12 aseXML transaction element types



AEMO | 30 June 2023 Page 18 of 35



3.1.4. aseXML acknowledgment format

An individual message may carry any number of transaction acknowledgments. The part of the aseXML protocol that will not be used is the aseXML Message Acknowledgement. There will be no aseXML Message Acknowledgement in the FBS.

Figure 13 aseXML acknowledgments element format

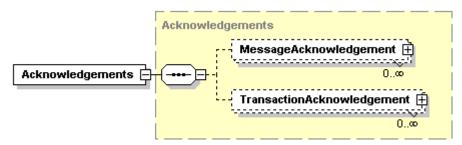
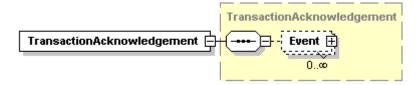
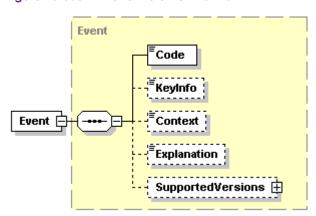


Figure 14 Transaction acknowledgment format



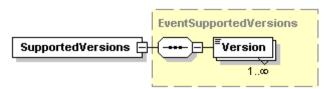
Event codes are those provided for by aseXML and are described in Participant Build Pack 2.

Figure 15 aseXML event element format



Supported Versions element is made of at least one valid supported version element.

Figure 16 aseXML Supported Versions element format



AEMO | 30 June 2023 Page 19 of 35



3.1.5. Transaction obligations

A participant receiving a transaction is obliged to respond with an aseXML transaction acknowledgement. This standard is established by the *aseXML Standards and Guidelines* document.

A participant receiving a suspected duplicate transaction, based on Transaction ID, is obliged to respond in accordance with the rules for handling duplicate transactions in the *aseXML* Standards and Guidelines document.

Transaction ordering remains a Transaction Application problem. Ordering is not managed by ebXML Message Service Handlers.

Multiple transactions may be grouped into a single aseXML document but when this is done the transactions all must be in the same transaction group.

The business rules implied by the aseXML schema are the subject of a joint industry working-group, the aseXML Standards Working Group (ASWG). Conformance to those rules is expected of the Transaction Application.

3.1.6. Schema development

The aseXML schema is under the control of the ASWG. This group or its successor will mandate the schema that describes the creation of valid aseXML documents.

3.1.7. Interoperability

The FBS administration will provide a reference participant site – the FBS Certification Gateway, against which participants can certify that their aseXML documents conform to the schema and are valid and interoperable. This site will be addressable using its participant Id, which is stated in Section 4.3.1 of the *FRC B2M-B2B Hub System Specifications* document. This Id will conform with, and be used in the same fashion, as other participant Id's.

3.2. External connectivity

In addition to the interface with the aseXML Transaction Application, participant systems will need components that provide communications infrastructure, and public key infrastructure. The level of sophistication of this infrastructure is the responsibility of the individual participants.

3.2.1. Communications infrastructure

Communications infrastructure is required in the participant gateway for the delivery of errors and alerts. This may be as simple as error logs, or automated email alerts; or it may be part of a much larger enterprise messaging-infrastructure.

3.2.2. Public key infrastructure

Public key infrastructure requirements for the FBS are modest and could be managed by a system operator copying files from one location to another; however it is likely that participant enterprises have deployed, or plan to deploy, enterprise wide PKI solutions.

The FBS Certificate Authority will interoperate with the participant PKI solution, which in turn should interoperate with the Message Service Handler.

AEMO | 30 June 2023 Page 20 of 35



3.3. Message service interface

The message service interface is the mechanism by which the Message Service Handler interacts with other components in the participant system. These interfaces may be in the form of API's or GUI's.

The major roles it will need to play are:

3.3.1. Document management

Mediate the transmission of aseXML documents to and from the Message Service Handler to the Transaction Application including the formatting of ebXML headers from aseXML documents. The definitive mappings for this process are defined in Section 4 of the FRC B2M-B2B Hub System Specifications document.

3.3.2. Communications Infrastructure Interface

Participants may find it useful to have their Message Service Interface interact directly with existing communications applications or infrastructure. The need for this will be driven by errors and alerts raised both by their own gateway deployment, and by error and alerts reported to their Message Service Handler by the hub MSH, or by other participant MSH's.

Standard Service and Action names will be defined. Service names and Action mappings are described in Section 4.1 of the FRC B2M-B2B Hub System Specifications document.

3.3.3. Public key infrastructure interface

The participant public key infrastructure will need to be accessible and interoperable with the Message Service Handler.

4. Message layer

4.1. Message service handler

The aspects of ebXML that have led to us adopting the Housley recommendation for it as the FRC B2B Transport Routing and Packaging (TRP) solution is that it delivers a system that will put the Message Service Handling within appropriate messaging infrastructure. Key elements of this infrastructure are:

- Message level ping service
- · Message status request
- Reliable messaging implementation
- XMLDSIG signing for authentication and non-repudiation of receipt.

This end-to-end functionality could not easily be achieved using aseXML alone. To do this would mean the management boundaries for TRP between the gateway and application would become substantially blurred. Considerable custom TRP software would need to be written by participants for the Transaction Application, and substantial additional work would be needed from aseXML Working Group (ASWG). Furthermore the ongoing maintenance of the TRP

AEMO | 30 June 2023 Page 21 of 35



standard and the infrastructure that supports it would be a perpetual R&D problem for the ASWG.

There are commercially available tools that implement the ebXML messaging service. AEMO strongly recommends that participant organisations make use of such tools.

4.2. ebXML Message Service Specification

The ebXML Message Service Specification is one of a series of ebXML specifications produced by OASIS UN/CEFACT. The complete set of specifications is available at http://www.ebxml.org. The set of specifications enables a modular, complete electronic business framework.

The *ebXML Message Service Specification v 1.0* is the only piece of the *ebXML* framework we will be deploying in this version of the Hub. In adopting *ebXML* it means the FBS will be able to move to establishing a full *ebXML* Web Services framework when this becomes appropriate, without participants needing to replace existing infrastructure.

The ebXML Message Service Specification focuses on defining a communications-protocol neutral method for exchanging the electronic business messages. It defines specific enveloping constructs that support reliable and secure delivery of business information.

The specification defines a flexible enveloping technique that permits ebXML-compliant messages to contain payloads of any format type. This implies maximum flexibility both for participants who wish to use their gateway for other purposes, and for the extensibility of the FBS.

Participant Message Service Handlers will be required to conform to *ebXML Message Service Specification v 1.0*, according to the configuration descriptions herein and the specifications in the *FRC B2M-B2B Hub System Specifications* document.

4.3. Packaging

An ebXML Message is a communication protocol independent MIME/Multipart message envelope, structured in compliance with the SOAP Messages with Attachments [SOAPATTACH] specification, referred to as a Message Package.

There are two logical MIME parts within the Message Package:

- A MIME part, referred to as the Header Container, containing one SOAP 1.1 compliant message. This XML document is referred to here as a SOAP Message.
- Zero or more MIME parts, referred to as Payload Containers, containing application level payloads.

The SOAP Message is an XML document that consists of the SOAP Envelope element. This is the root element of the XML document representing the SOAP Message. The SOAP Envelope element consists of the following:

- One SOAP Header element. This is a generic mechanism for adding features to a SOAP Message, including ebXML specific header elements.
- 2. One SOAP Body element. This is a container for message service handler control data and information related to the payload parts of the message.

AEMO | 30 June 2023 Page 22 of 35



Carrying ebXML headers in *SOAP Messages* does not mean that ebXML overrides the existing semantics of SOAP, but rather that the semantics of ebXML over SOAP maps directly onto SOAP semantics.

These package structure details are for informative purposes about the relationship between the ebXML and SOAP, as this relationship has only recently stabilised. Specific implementation details here refer directly to ebXML configuration in conjunction with the *ebXML Message Service Specification v 1.0*. The aspects pertaining to the SOAP wrapper described here will largely be invisible to participants deploying tool-based implementations of the Message Service Handler

The general structure and composition of an ebXML Message is described in the following figure.

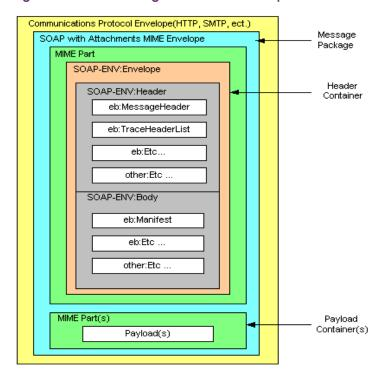


Figure 17 ebXML message structure and composition

The specific parts of the ebXML packaging elements and attributes that require tailored configuration for the FBS are as follows:

4.3.1. Payload

In the FBS, the only payload cargo carried will be a single aseXML document. The aseXML document may contain one or more transactions or transaction-acknowledgements.

The contents of each Payload Container must be identified by the ebXML Message Manifest element within the SOAP Body. The mechanism for doing this is described in the *ebXML Message Service Specification v 1.0*

The ebXML Message Service Specification makes no provision, nor limits in any way, the structure or content of application payloads. Payloads can be simple plain-text objects or complex nested multipart objects. The specification of the structure and composition of payload

AEMO | 30 June 2023 Page 23 of 35



objects is the prerogative of the organization that defines the business process or information exchange that uses the ebXML Message Service.

4.3.2. MessageHeader element

The **MessageHeader** element is required in all ebXML Messages. It must be present as a child element of the SOAP **Header** element.

The **MessageHeader** element is a composite element comprised of the following 10 subordinate elements:

From and To elements

The From element identifies the *party* that originated the message. The To element identifies the party that is the intended recipient of the message.

The From and the To elements each contain one or more Partyld child elements.

A uniform addressing scheme for the **Partyld** element in the From and To elements is specified in Sections 4.3.2 and 4.3.3 of the *FRC B2M-B2B Hub System Specifications* document. This defines how participants address messages.

CPAId

The CPAId element is a string that identifies the parameters governing the exchange of messages between the parties.

A mechanism for deriving a unique entry for this field is described in Section 4.3.4 of the FRC B2M-B2B Hub System Specifications document.

ConversationId

The ConversationId element is a string identifying the set of related messages that make up a conversation between two *Parties*. This element is mandatory but currently has no role in the FBS. The mechanism for handling this field is described in Section 4.3.6 of the *FRC B2M-B2B Hub System Specifications* document.

Service

The Service element identifies the *service* that acts on the message. Service element will be used to describe different services to the Message Service Interface. Service names will be mapped to priority. Service names and mappings are described in Section 4.1.1 of the *FRC B2M-B2B Hub System Specifications* document.

Action

The Action element identifies a process within a Service that processes the Message. Action names and mappings are described in Section 4.1.2 of the FRC B2M-B2B Hub System Specifications document.

MessageData

The MessageData element provides a means of uniquely identifying an ebXML Message. It contains the following four subordinate elements, which should be configured as follows:

 MessageId – The element MessageId is a unique identifier for the message, conforming to [RFC2392]. The "local part" of the identifier as defined in [RFC2392] is implementation

AEMO | 30 June 2023 Page 24 of 35



dependent and a uniform scheme for deriving this element is described in Section 4.3.5 of the FRC B2M-B2B Hub System Specifications document.

• Timestamp – Configured as per Section 2.4 of the FRC B2M-B2B Hub System Specifications document.

RefToMessageId - Configured as per the ebXML Messaging Services Specification V1.0.

• TimeToLive - Configured as per Section 4.2.5 of the FRC B2M-B2B Hub System Specifications document.

QualityOfServiceInfo

The **QualityOfServiceInfo** element identifies the quality of service with which the message is delivered. This element has three attributes:

• deliverySemantics

messageOrderSemantics

deliveryReceiptRequested

The **deliverySemantics** attribute indicates whether or not a message is sent reliably and needs to be set to OnceAndOnceOnly.

MessageOrderSemantics and deliveryReceiptRequested attributes should be their respective default values.

SequenceNumber

The ITDF considered a uniform scheme for populating this element for use in conjunction with the optional ConversationId element to facilitate the delivery of sequential messages. It was decided not to use this element.

Description

Configured as per the ebXML Messaging Service Specification V1.0.

4.4. Routing

4.4.1. TraceHeaderList element

A TraceHeaderList element consists of one or more TraceHeader elements.

4.4.2. TraceHeader element

While the From and To elements contain participant addresses, routing between two participants via the hub is achieved by configuring the TraceHeader to address the hub.

The **TraceHeader** element contains information about a single transmission of a message between two instances of a MSH. If a message traverses multiple hops by passing through one or more intermediate MSH nodes as it travels between the *From Party* MSH and the *To Party* MSH, then each transmission over each successive "hop" results in the addition of a new **TraceHeader** element by the *Sending MSH*.

In the FBS participants will send messages with one intermediate hop, that being the hub. Methodology for doing this is described in the *ebXML Messaging Service Specification V1.0*.

AEMO | 30 June 2023 Page 25 of 35



The hub address to be used in this field is specified in Section 4.4.2 of the FRC B2M-B2B Hub System Specifications document.

4.4.3. Via element

The Via element is an ebXML extension to the SOAP Header that is used to convey information to the next ebXML Message Service Handler (MSH) due to receive the message.

This MSH may be a MSH operated by an intermediary, or it may be the To party. In particular, the Via element is used to hold data that can vary from one hop to another.

Treatments of certain of its attributes are significant for participants in the FBS. Those attributes are described here.

syncReply attribute

This attribute should not be present; this is semantically equivalent to its presence with a value of "false".

reliableMessagingMethod attribute

This attribute should not be present; this is semantically equivalent to its presence with a value of "ebXML".

4.5. Delivery

A single aseXML document may hold one or more aseXML transactions or one or more aseXML transaction acknowledgements, but not a mix of transactions and transaction acknowledgements. Given there may be more than one transaction per document, ebXML reliable messaging alone is not sufficient to ensure application receipt of all transactions. Every aseXML transaction requires a transaction acknowledgement. From within the Transaction-Application there will be a Transaction Acknowledgement for each transaction verifying that the transaction is available to the application.

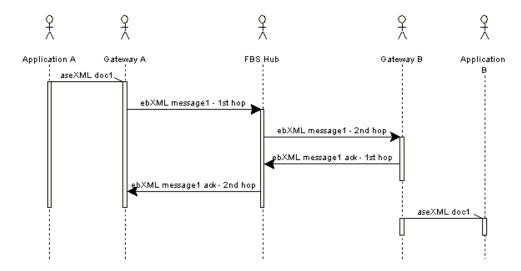
For the purposes of the ebXML Message Service Handler (MSH), aseXML documents containing transactions or transaction acknowledgements are undifferentiated as message payload documents.

Every message in the FBS will receive a message acknowledgement using the ebXML reliable messaging protocol. The physical process that transpires during a successful message delivery is as per figure 4.

AEMO | 30 June 2023 Page 26 of 35



Figure 18 ebXML message delivery sequence



The FBS hub performs routing, protocol management, logging, and audit support. It does not participate as a FROM or TO party in the reliable messaging process. It does not act as a store-and-forward interim step in the message acknowledgement cycle. The sender of a message will expect to receive an acknowledgement message from the intended recipient routed via the FBS Hub, but it will not expect an acknowledgement from the hub itself. Under this regime the system provides authenticated and non-repudiable end-to-end delivery of aseXML documents between participants.

Given the error message functionality that forms part of the Reliable Messaging specification, and the message status services, the system will deliver highly dependable, highly automated, self-documenting message delivery.

4.5.1. Reliable messaging

Delivery of messages within the FBS will conform to the *ebXML Message Service Specification* v 1.0. The details can be found in Chapter 9 of that document.

Reliable messaging is a protocol that provides a mechanism whereby two MSH can reliably exchange messages that are sent using 'reliable message' semantics ensuring that the *To Party* receives the message once and once only.

It is the case that messages routed through the hub may be subject to specific regulatory timing requirements. As we are using the Internet and stateless protocol (HTTP), it is imperative that the sending MSH is responsible for escalation in the event that a timing requirement is not met. Facilities to support this are part of the ebXML protocol, in the form of the TimeToLive, and persistDuration elements. Further information regarding this can be found in the chapter entitled Message Service Interface. Notwithstanding the above, as part of the Reliable Messaging specification, it is incumbent on any MSH to send a delivery failure notification where appropriate. See the Failed Message Delivery section in this chapter.

AEMO | 30 June 2023 Page 27 of 35



4.5.2. Persistent storage and system failure

A MSH that participates as a gateway in the FBS must keep messages in persistent storage. After a system interruption or failure the MSH must ensure that messages that are in persistent storage are processed in the same way as if the system failure or interruption had not occurred.

These requirements are described in detail in the ebXML Message Service Specification v 1.0.

4.5.3. Reliable messaging parameters

These parameters are to be used by participants in the FBS according to the following guidelines.

deliverySemantic

All messages in the FBS will have the deliverySemantic value set to OnceAndOnlyOnce. With MSH's that conform to the Reliable Messaging Protocol, the deliverySemantic of OnceAndOnlyOnce will mean that the Transaction Application or other process at the To Party will receive the message once and only once

Participants will be required to support and deploy the OnceAndOnlyOnce semantic.

MshTimeAccuracy

The mshTimeAccuracy parameter indicates the minimum accuracy a Receiving MSH keeps the clocks it uses when checking, for example, TimeToLive. Its value is in the format "mm:ss" which indicates the accuracy in minutes and seconds. This value is specified in Section 4.2.1 of the FRC B2M-B2B Hub System Specifications document.

TimeToLive

The TimeToLive value indicates the time by which a message should be delivered to and processed by the To Party. It must conform to an XML Schema timeInstant.

In this context, the TimeToLive has expired if the time of the internal clock of the Receiving MSH is greater than the value of TimeToLive for the message.

Maximum or absolute TimeToLive values are specified in Section 4.2.5 of the *FRC B2M-B2B Hub System Specifications* document.

ackRequested

The ackRequested value is used by the Sending MSH to request that the Receiving MSH returns an acknowledgment message with an Acknowledgment element.

All messages in the FBS will have the value of ackRequested set to Signed, which indicates that a signed Acknowledgement is requested. Upon the completion of this signed message and signed acknowledgement pair, non-repudiation of the message contents will be in effect.

retries

The retries value is an integer value that specifies the maximum number of times a Sending MSH should attempt to redeliver an unacknowledged message using the same Communications Protocol. This value is specified in Section 4.2.2 of the *FRC B2M-B2B Hub System Specifications* document.

AEMO | 30 June 2023 Page 28 of 35



retryInterval

The retryInterval value is a time value, expressed as duration in accordance with the [XMLSchema] timeDuration data type. This value specifies the minimum time the Sending MSH MUST wait between retries, if an Acknowledgment Message is not received. This value is in Section 4.2.3 of the FRC B2M-B2B Hub System Specifications document.

persistDuration

The persistDuration value is the minimum length of time, expressed as a [XMLSchema] timeDuration that data from a reliably sent *Message*, is kept in Persistent Storage by a Receiving MSH. If the persistDuration has passed since the message was first sent, a Sending MSH should not resend a message with the same Messageld. If a message cannot be sent successfully before persistDuration has passed, then the Sending MSH should escalate the failure to an appropriate level by deploying a service from the Message Service Interface.

Maximum or absolute PersistDuration values are specified in Section 4.2.4 of the FRC B2M-B2B Hub System Specifications document.

4.5.4. ebXML reliable messaging protocol

The ebXML Reliable Messaging Protocol described in *ebXML Message Service Specification v* 1.0 must be adhered to by Message Service Handlers, in conjunction with the parameter settings described in the previous section. The five parts of the protocol thoroughly described in that document are:

- Sending message behaviour
- Receiving message behaviour
- · Generating an acknowledgement message
- · Resending lost messages and duplicate filtering
- Duplicate message handling.

Given the protocols are adhered to, the receipt of the Acknowledgment Message indicates that the message being acknowledged has been successfully received and either processed or persisted by the Receiving MSH. An Acknowledgment Message must contain a MessageData element with a RefToMessageId that contains the same value as the MessageId element in the message being acknowledged.

The ebXML Acknowledgement Message makes the aseXML Message Acknowledgement redundant. Participants will not send aseXML Message Acknowledgements to the FBS.

Generating an acknowledgement message

There is an important clarification to section 9.3.3 of the *ebXML Message Service Specification* v 1.0. In the FBS implementation of ebXML Message Service the Acknowledgement element will be sent asynchronously, and the value of the message header elements must be set as per the ebXML specification with the following clarification.

The From element must be populated with the To element extracted from the message received and this is the only Partyld element from the message received to be included in this From element.

AEMO | 30 June 2023 Page 29 of 35



The To element must be populated with the From element extracted from the message received and this is the only Partyld element from the message received to be included in this To element.

4.5.5. Failed message delivery

If a message cannot be delivered, the MSH or process must send a delivery failure notification to the *From Party*. A description of this and all error handling services are described in the *ebXML Message Service Specification v 1.0*.

4.6. Message Service Handler Services

The FBS Message Service Handlers will support two services that are designed to help provide smooth operation of the FBS:

- · Message Status Request
- · Message Service Handler Ping.

4.6.1. Message Status Request Service

This service is to be implemented by all participants, according to the *ebXML* Messaging Service *Specification V1.0*, noting that the methodology for participants is Reliable Messaging.

4.6.2. Message Service Handler Ping

This service is to be implemented by all participants, according to the *ebXML Messaging* Service Specification V1.0.

5. Transport layer

5.1. Message Transport Interface

The Message Transport Interface is concerned with the communication protocol bindings and technical details for carrying *ebXML Message Service* messages for the Hypertext Transfer Protocol [HTTP] which is the communication protocol supported in the FBS.

5.1.1. HTTP/S

Hypertext Transfer Protocol Version 1.1 [HTTP] (http://www.ietf.org/rfc2616.txt) is the minimum level of protocol that MUST be used. All communication will be done by asynchronous HTTP post.

A non standard port will be used for HTTP/S. The port to use is specified in Section 4.4.2 of the FRC B2M-B2B Hub System Specifications document.

There are required specifications concerning the implementation of ebXML over HTTP in appendix B of the *ebXML* Messaging Service *Specification V1.0*.

AEMO | 30 June 2023 Page 30 of 35



5.2. Network infrastructure

5.2.1. Topology

The topology of the solution is spoke and hub, as per the Housley report recommendations. In this topology each participant is represented as a member node at the end of a spoke. Member nodes communicate with each other via a message exchange hub. This is a two-hop process - sending node to hub – hub to receiving node.

5.2.2. Gateway

Message Service Handler

The gateway Message Service Handler is required to perform conforming ebXML transactions with other participants. This implies appropriately addressed, digitally signed ebXML messages and acknowledgements. Beyond complying with the requirements of the FBS, the actual gateway technology is not mandated.

It is anticipated that participants will deploy an appropriately configured commercially available ebXML gateway solution rather than develop their own.

Certification

The MSH gateways test and certify themselves against reference sites provided by the FBS administration. These sites will supply services:

- To provide for verification of correct aseXML schema use by participant application software.
- To provide verification of correct ebXML gateway configuration

The certification site will not provide a test suite for verification of business rules deployed in participant application software.

5.2.3. Hub

Access methods

The hub will be configured to accept messages from participants connected to the Internet and MarketNet.

These existing network options in conjunction with the communication protocol provide appropriate levels of security and reliability for B2B transactions, including faults.

6. Security

Note: The following Security architecture only applies to ebXML/aseXML messages routed via the HUB. Other message transport methods used for example for BAR transactions may not use the certificate-based security architecture discussed here.

An Internet based message service, by its very nature, presents certain security risks. An ebXML Message Service may be at risk by means of:

Unauthorized access Data integrity and/or confidentiality attacks (e.g. through man-in-the-middle attacks)

AEMO | 30 June 2023 Page 31 of 35



- · Denial-of-Service and
- · IP spoofing.

Each security risk is described in detail in ebXML Technical Architecture Risk Assessment – http://www.ebxml.org/specs/secRISK.pdf. Beyond the requirements herein, participants should make themselves familiar with these risks and institute countermeasures balanced against an assessment of the inherent risks and the value of the asset(s) that might be placed at risk.

The system will require some Public Key Infrastructure. The system will employ transport layer encryption via TLS to protect the data in transit, and as part of the ebXML reliable messaging solution, will provide signed messages and signed acknowledgements, which will provide authentication and non-repudiation.

6.1. Key management

Key management is a major issue that needs to be addressed with respect to the capabilities of the Message Service Handler. In particular, the MSH will be called upon to apply digital signatures; the appropriate private keys must be available to the MSH. Private keys must be managed very carefully and deliberately. Thus, some configuration will be necessary to establish the key management mechanisms to be used in the particular FBS Gateway. Gateway Public Key (PKI) Infrastructure will be the responsibility of participants as described earlier in Chapter 3 of this document.

The FBS Certificate Authority will issue and distribute certificates, but local administration of keys will be the responsibility of an enterprise level PKI solution by each of the participants. It is unfeasible and would certainly be unacceptable to participants for the FBS to deploy an overarching PKI.

6.2. Encryption

The system will employ transport layer encryption via TLS to protect the data in transit. The keys used will be 2048 bit X509v3 and will be provided by the FBS administration.

In the FBS is that there will be neither ebXML payload encryption nor element level encryption within the aseXML document.

6.3. Digital signature

To create a digital signature for a message, the data to be signed is transformed by an algorithm that takes as input the private key of the sender. Because a transformation determined by the sender's private key can only be undone if the reverse transform takes as a parameter the sender's public key, a recipient of the transformed data can be confident of the origin of the data (the identity of the sender). If the data can be verified using the sender's public key, then it must have been signed using the corresponding private key (to which only the sender should have access).

For signature verification to be meaningful, the verifier must have confidence that the public key does actually belong to the sender. A certificate, issued by the Certificate Authority, is an assertion of the validity of the binding between the certificate's subject and their public key such that other users can be confident that the public key corresponds to the subject.

AEMO | 30 June 2023 Page 32 of 35



In the FBS, the ebXML payload (i.e. the aseXML document) will be signed. The ability to do this needs be a feature of the ebXML MSH product that is chosen by participants.

The algorithms and key configurations used by this process are described in detail in Chapter 11 of the *ebXML Message Service Specification v 1.0*.

AEMO | 30 June 2023 Page 33 of 35



Appendix A. Additional Transport Information in Interface Control Document (ICD) (WA only)

The reader is referred to the SA/WA Interface Control Document (ICD) (available on AEMO website) for additional transport treatment information on:

Type of Dataflow	Description		
AseXML	An automated ebXML/aseXML transaction, routed via the Hub		
Bulk electronic file	A csv file which has a defined structure, which can be automatically processed, but does not have aseXML wrapping. This file has a non-specific method of transport. It can be delivered by any means other than ebXML/aseXML or secure FTP.		
automated electronic file	A csv file which has a defined structure, which can be automatically processed, but does not have aseXML wrapping. This file type will be transferred using secure ftp, as defined in the ICD		
Notice	An unstructured instruction <i>in writing</i> , such as fax, physical letter, email etc. Minimum requirements for this type of communication are detailed in the ICD		
Acknowledgement	Dependent upon the method of transport for the initiating transaction, the acknowledgement of that transaction will be one of the following:		
	An aseXML transaction acknowledgement, as defined in the aseXML guidelines document and outlined in ICD section3.2.5 (defined) & 3.2.7 (outlined)		
	An ftp csv acknowledgement, as defined in ICD section 3.4.2.5		

Note: The Security architecture proposed in this document only applies to ebXML/aseXML messages routed via the HUB. Other message transport methods, as per this Appendix, may not use the Hub certificate based security architecture or certificates.

AEMO | 30 June 2023



Version release history

Version	Effective date	Author/s	Summary of changes
3.7	30/06/2023	D Freeman Nandu Datar	 IN001/23W Updated from SSL to TLS IN005/23 – Transfer SA specific details
3.6	04/12/17	D. McGowan	SA Only – IN026/16 which include IN025/15.
3.5	3110/16	D. McGowan	 Update to include: WA C02/16C – REMCo to AEMO transition changes. SA IN029/16 – REMCo to AEMO transition
3.4	01/01/2016	D. Martin	Update to include WA only change: C04/15S - Hansen Reference in the Specification Pack
3.3	17/05/2015	Allan Ng	IN023/14 – FRC Hub Upgrade Project
3.2	1/1/14	D. McGowan	IN004/12 – Redundant Provision and minor GIP and Spec Pack changes
3.1	1/10/10	T Sheridan	Updated to reflect the relevant Market Operator requirements following the transfer of REMCo's SA retail market operations to AEMO.
3.0	9/3/04	B. Eaves	Minor amendments and clarifications to the introduction section.
2.01	28/11/03	D. Bone	 Correcting a versioning issue. Renamed document from FRC (B2M&B2B) Transaction and Messaging Architecture to FRC B2M-B2B Hub System Architecture for clarity and market familiarity. Change cross references from FRC (B2M&B2B) Transaction and Messaging Specifications to FRC B2M-B2B Hub System Specifications for clarity and market familiarity.
2.0	20/11/03	B. Eaves	Amendments following review with VENCorp
1.0	3/10/03	C Madden	Consistency check
0.2	2/10/03	D Bone	Consistency checks and disclaimers.
0.1	30/9/03	D. Bone	Minor changes to VENCorp FRC B2B System Architecture document to change terminology in relation to REMCo and South Australia and Western Australia.

AEMO | 30 June 2023 Page 35 of 35