

# WEMS MPI User Guide: Prudential and Settlement Service

January 2024

Version 1.1





## Important notice

### Purpose

AEMO has prepared this document to provide information about the Prudential and Settlement Service (PaSS) support process available to Participants for the Wholesale Electricity Market System (WEMS), as at the date of publication.

### Disclaimer

This document or the information in it may be subsequently updated or amended. This document does not constitute legal or business advice and should not be relied on as a substitute for obtaining detailed advice about the Electricity Industry Act 2004, the Wholesale Electricity Market Rules, or any other applicable laws, procedures or policies. AEMO has made reasonable efforts to ensure the quality of the information in this document but cannot guarantee its accuracy or completeness.

Accordingly, to the maximum extent permitted by law, AEMO and its officers, employees and consultants involved in the preparation of this document:

- make no representation or warranty, express or implied, as to the currency, accuracy, reliability or completeness of the information in this document; and
- are not liable (whether by reason of negligence or otherwise) for any statements or representations in this document, or any omissions from it, or for any use or reliance on the information in it.

### Copyright

© 2023 Australian Energy Market Operator Limited. The material in this publication may be used in accordance with the <u>copyright permissions on AEMO's website</u>.

#### **Version control**

Version	Release date	Changes
1.0	11 August 2023	Initial release for WEM Reform.
1.1	3 January 2024	Minor updates to align headings with application menus; address formatting issues; add filename details for prudential data; and remove details about the "Download NSTEM Estimation Details" link in the Prudentials dashboard in accordance with a patch deployed between WEM PaSS 3.0 and WEM PaSS 3.1.

## Contents

1	Introduction	6
1.1	Overview	6
1.2	Supporting documentation	6
1.3	Further information	6
2	System Requirements	6
3	Accessing the System	7
4	Formulation	8
5	Prudential-Settlements	9
5.1	Settlements	9
5.2	Prudentials	14
5.3	Credit Support	17
5.4	Forms	18
6	Download Files	34
7	Archived Portal	35
8	Archived Prudential Reports	36
9	APIs	37
A1.	Glossary	38

### **Tables**

Table 1	Default file names for settlement data file download	13
Table 2	Default file names for prudential data file download	17
Table 3	Archived Prudential Reports display field descriptions	36
Table 4	Documentation for APIs	37

## **Figures**

Figure 1	WEMS MPI login screen	7
Figure 2	RSA SecurID token example	7
Figure 3	Prudential-Settlements menu in WEMS MPI	7
Figure 4	Example STEM Payments and Charges section in the Formulation	8
Figure 5	Settlements dashboard	9
Figure 6	WEM display	10
Figure 7	Non-STEM display	10
Figure 8	STEM display	10
Figure 9	Settlements display with a published Settlement Statement	11
Figure 10	Download dialog for settlement data	11
Figure 11	Example TW 01 Oct 2023 WEM Initial Settlement Statement Summary for Participant A	12
Figure 12	Example TW 01 Oct 2023 WEM Initial Settlement Statement Detail for Participant A	12
Figure 13	Example TW 01 Oct 2023 WEM Initial Settlement Invoice for Participant A	12
Figure 14	Download an Invoice button	13
Figure 15	Download an Invoice dialog	13
Figure 16	Prudentials display	15
Figure 17	Cumulative Estimated Exposure by Invoice period	16
Figure 18	Example Prudential Summary file	16
Figure 19	Example Prudential Details file	16
Figure 20	Credit Support display	18
Figure 21	Forms tab	20
Figure 22	Prepayments tab	20
Figure 23	Submit button for new Prepayment	20
Figure 24	Standard Prepayment Direction Form page 1	21
Figure 25	Standard Prepayment Direction Form page 2	21
Figure 26	Confirmation of successful Prepayment submission	21
Figure 27	Prepayments dashboard	22

Figure 28	Withdrawn Prepayment direction	22
Figure 29	Standing Prepayment agreement tab	24
Figure 30	Standing Prepayment buttons	25
Figure 31	Standing Prepayment Agreement page 1	25
Figure 32	Standing Prepayment Agreement page 2	25
Figure 33	Active Standing Prepayment agreement	26
Figure 34	Inactive Standing Prepayment agreement	26
Figure 35	Notices of Disagreement tab	28
Figure 36	Submitting a new Notice of Disagreement	30
Figure 37	Notice of Disagreement Form page 1	31
Figure 38	Notice of Disagreement Form page 2	31
Figure 39	Notice of Disagreement acknowledgement email	32
Figure 40	Notice of Disagreement dashboard	32
Figure 41	Resubmitting a Notice of Disagreement	32
Figure 42	Request for Further Information dialog box	33
Figure 43	Notice of Disagreement due date email	33
Figure 44	AEMO response to a Notice of Disagreement	33
Figure 45	Download Files menu	34
Figure 46	Archived Settlements Portal menu	35
Figure 47	Archived Settlements Portal display	35
Figure 48	Archived Prudential Reports display	36

## 1 Introduction

### 1.1 Overview

The purpose of this document is to describe the functions and capabilities of the Wholesale Electricity Market Prudential and Settlement Service (WEM PaSS) user interface and act as a guide to users.

The WEM PaSS user interface is accessible via the WEMS Market Participant Interface and is the medium between a Participant and AEMO for the following processes:

- Accessing invoicing and settlement data.
- Monitoring prudential exposure.
- Accessing information about Credit Limits and Credit Support.
- Managing prepayments.
- Managing Notices of Disagreement.

### 1.2 Supporting documentation

The following documents should be read in conjunction with this user guide:

- WEM Procedure: Settlement
- WEM Procedure: Prudential Requirements
- WEM Metering Settlement and Prudential Calculations Formulation
- WEM Settlement Statement and Invoice Technical Guide

### **1.3 Further information**

Please contact WA Prudentials and Settlements at <u>wa.settlements@aemo.com.au</u> for any enquiries about the WEM PaSS application.

## 2 System Requirements

Please refer to the <u>WEM Procedure: Data and IT Interface Requirements</u> for more information on the necessary technical details and standards, software and hardware specifications, and security standards required for Participants to operate in the Wholesale Electricity Market (WEM).

# 3 Accessing the System

The WEM PaSS user interface is accessed by logging into WEMS MPI (see Figure 3).

The user is required to authenticate with their WEMS RSA SecurID token before the user is able to access WEMS MPI (see Figure 1). The RSA SecurID token can be identified by the RSA SecurID dark blue and red logo with white writing (see Figure 2). RSA SecurID tokens are managed and issued by AEMO. Individual roles and user accounts are managed by each Market Participant Administrator.

New users must apply for WEMS access by contacting their Market Participant Administrator (MPA) as well as completing the WEMS Token Request Form. This form, along with the RSA Quick Reference Guide, is available on the MPI login page or by emailing <u>wa.operations@aemo.com.au</u>. New users must also be assigned the appropriate roles by their MPA to ensure they have the correct access privileges. Refer to the <u>Market Participant Administrator Guide</u> for more information.

#### Figure 1 WEMS MPI login screen



#### Figure 2 RSA SecurID token example



Figure 3 Prudential-Settlements menu in WEMS MPI

$\leftarrow \rightarrow$	СФ	wems.aemo.c	om.au/mpi/mpi-ui/s	ettlements/	prudenti	al.action			
Home	Notifications	Energy Market	Reserve Capacity	Balancing	LFAS	Registration (Balancing)	Registration (SCED)	Settlements Reports	Configuration
	ttlements > Prudent	al Sattlements						Prudential-Settlements	
Home > Se	ttements > Prodent	al-Settlements						Download Files	
								Timeline	
	SETTLEMEN	тѕ	PRUDENTIALS		CRE	DIT SUPPORT	FORMS	Archived Portal	N
					01121		. on the	Archived Prudential Reports	

## **4** Formulation

The WEM PaSS is built on the foundation of the independently certified WEM Metering, Settlement and Prudential Calculation Formulation (the "Formulation"). This document creates a mathematically accurate representation of the WEM Rules, including:

- · Representation of sets for use within the document;
- Mathematical equation representation of the WEM Rules;
- Specifications for variables used by the calculations;
- Trading Margin calculation for Participants on a given Trading Day;
- Settlement of the relevant market services;
- Interest calculation for the Adjustment Process; and
- Input estimation methodology for Prudentials.

This Formulation is the foundation for the prudential and settlement calculations implemented in AEMO's software. An extract of the Formulation is shown in Figure 4.

The latest versions of the Formulation can be found under Settlement Technical Guides on the AEMO Website.

#### Figure 4 Example STEM Payments and Charges section in the Formulation

hese equations are based on the equations stated in 9.6.1. They have been modifie o separate quantities into supply and demand.	d to aggregate to a Tradi	ng Day and
$STEMSAS_P_D(p, d) = \sum_{i \in I(d)} STEMSAS_P_J(p, d)$	(i)	(102)
$STEMSAD_P_D(p, d) = \sum_{i \in I(d)} STEMSAD_P_J(p)$	o, i)	(103)
$STEMSAS\_P J(p,i) = \begin{cases} STEM P\_G\_I(i) \times STEMSQ\_P\_I(p,i) \\ 0 \end{cases}$	$\begin{split} SSF\_G\_D(i) &= 1\\ SSF\_G\_D(i) &= 0 \end{split}$	(104)
$STEMSAD\_P J(p,i) = \begin{cases} STEMP\_G\_I(i) \times STEMDQ\_P\_I(p,i) \\ 0 \end{cases}$	$SSF\_G\_D(i) = 1$ $SSF\_G\_D(i) = 0$	(105)
$STEMSQ\_P\_I(p,i) = max(0, STEMQ\_P\_I(p,i) \times SSF(p,i)) = max(0, STEMQ\_P\_I(p,i)) \times SSF(p,i)) = max(0, STEMQ\_P\_I(p,i)) = max(0, STEM\_P\_I(p,i)) = max(0, STEM\_P\_I(p,i))$	$G_D(i)$	(106)
$STEMDQ\_P\_I(p,i) = -min(0, STEMQ\_P\_I(p,i) \times SS(p,i)) = -min(0, STEMQ\_P\_I(p,i) \times SS(p,i)) = -min(0, STEMQ\_P\_I(p,i)) = -min$	$F_G_D(i)$	(107)

Variable	Units	SC	GR	Rule	Description	Ref
STEMSAS_P_D(p, d)	\$	Р	D	9. <mark>6.1</mark>	Settlement amount for energy sold in STEM for Market Participant p in Trading Day d	(102)
STEMSAD_P_D(p, d)	\$	Р	D	9.6.1	Settlement amount for energy pur- chased in STEM for Market Partici- pant p in Trading Day d	(103)
STEMSAS_P_I(p, i)	\$	р	I	9.6.1	Settlement amount for energy sold in STEM for Market Participant p in Trading Interval i	(104)
STEMSAD_P_I(p, i)	\$	Р	I	9.6.1	Settlement amount for energy pur- chased in STEM for Market Partici- pant p in Trading Interval i	(105)
STEMSQ_P_I(p, i)	MWh	Р	1		Energy sold in STEM by Market Par- ticipant p in Trading Interval i	(106)
STEMDQ_P_I(p, i)	MWh	Р	I		Energy bought in STEM by Market Participant p in Trading Interval i	(107)
STEMQ_PJ(p, i)	MWh	Р	I	6.9.13(b), 6.9.13(c), 6.10.2	Energy purchased (sold) in STEM by Market Participant p in Trading In- terval i	1
SSF_G_D(d)	Flag	G	D		0 if STEM was suspended in Trading Day d, and 1 otherwise	I
STEMP_G_I(i)	\$/MWh	G	I	6.9.7,  6.10.2	STEM Clearing Price declared for Trading Interval i	1
I(d)	1)	G	D		Set of Trading Intervals in Trading Day d	I

## **5** Prudential-Settlements

To access the Prudential-Settlements portal, select Settlements > Prudential-Settlements.

### 5.1 Settlements

This section applies to Invoices, including Adjustment Invoices, issued on or after 1 August 2021.

To access the Settlements dashboard, select the Prudential-Settlements portal > Settlements.

The Settlements dashboard provides an overview of a Participant's WEM, Non-STEM and STEM settlement outcomes and provides access to the corresponding Settlement Statement Summary, Settlement Statement Detail, and Settlement Invoices.

The default display is the WEM tab for the current calendar year (see Figure 5).

Change the market by toggling between the "WEM", "Non-STEM" and "STEM" tabs.

Change the calendar year using the "Year" drop-down menu.

Settlement outcomes are displayed according to the Invoice Period for the given market:

- WEM outcomes are displayed by Trading Week for the Initial, Adjustment 1, Adjustment 2 and Adjustment 3 settlements (see Figure 6).
- Non-STEM outcomes are displayed by Trading Month for the Initial, Adjustment 1, Adjustment 2 and Adjustment 3 settlements (see Figure 7).
- STEM outcomes are displayed by Trading Week (see Figure 8).

#### Note

The Settlements dashboard will only display a row with dollar values once Settlement Statements have been published for that Invoice Period. Non-STEM Settlement Invoices may be published at a different time or date to the Settlement Statements depending on the Settlement Timeline.

#### Figure 5 Settlements dashboard

SETTLEMENTS	PRUDENTIALS	CREDIT SUPPORT					
Market Participant			Year 2023		- Dow	WNLOAD AN INVOICE 🛓	
WEM NON-STEM	STEM						
VEM NON-STEM	STEM Period To	Invoice Period	Initial	Adjustment 1	Adjustment 2	Adjustment 3	Final Outcome
		Invoice Period TW 01 OCT 2023	Initial \$1,295,935.28	Adjustment 1	Adjustment 2	Adjustment 3	Final Outcome \$1,295,935.2
Period From	Period To			Adjustment 1	Adjustment 2	Adjustment 3	

#### Figure 6 WEM display

WEM	NON-STEM	STEM	
Period F	rom	Period To	Invoice Period
01/10/	2023	07/10/2023	TW 01 OCT 2023
08/10/	2023	14/10/2023	TW 08 OCT 2023
15/10/	2023	21/10/2023	TW 15 OCT 2023

#### Figure 7 Non-STEM display

WEM	NON-STEM	STEM	
Period F	rom	Period To	Invoice Period
01/01/	2023	31/01/2023	Jan 2023
01/02/	2023	28/02/2023	Feb 2023
01/03/	2023	31/03/2023	Mar 2023
01/04/	2023	30/04/2023	Apr 2023
01/05/	2023	31/05/2023	May 2023

#### Figure 8 STEM display

WEM NON-STEM STEM		
Period From	Period To	Invoice Period
05/01/2023	11/01/2023	TW 1/23
12/01/2023	18/01/2023	TW 2/23
19/01/2023	25/01/2023	TW 3/23
26/01/2023	01/02/2023	TW 4/23

#### 5.1.1 Download Statement Summary, Statement Detail and Invoice

The Settlements dashboard supports CSV and PDF download formats depending on the data:

- Settlement Statement Summary is provided as a single CSV file for the Trading Week or Trading Month.
- Settlement Statement Detail <sup>1</sup> is provided as a single ZIP file containing one CSV file for each day in the Trading Week or Trading Month.
- Settlement Invoices are provided as a single PDF.

The steps to download settlement data to a file are:

<sup>&</sup>lt;sup>1</sup> Prior to 1 August 2021, Settlement Statement Detail was known to Participants as the PIR.

<sup>©</sup> AEMO 2023 | WEMS MPI User Guide: Prudential and Settlement Service

#### 1. Select Prudential-Settlements portal > Settlements.

- 2. Select the relevant WEM/Non-STEM or STEM tab.
- 3. Click on the dollar amount for the Invoice Period (see Figure 9).
- 4. Select the required data and format (see Figure 10):
- 4.1. Settlement Statement Summary: contains each line item found on the Invoice (see Figure 11).
- 4.2. **Settlement Statement Detail**: contains all values used as inputs and the values resulting from the calculated variables (see Figure 12).
- 4.3. **Invoice**: contains an itemised list of payments and charges associated to a trading period (see Figure 13)
- 5. Click the Download button.

The default file names for the settlement data are provided in Table 1.

Settlement variables align with the WEM Metering Settlement and Prudential Calculations Formulation.

Refer to the <u>WEM Settlement Statement and Invoice Technical Guide</u> for information on understanding the content of Statements and Invoices.

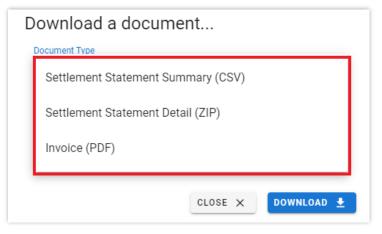
#### Note

Download may take a while depending on the selection and will continue after the window is closed.

#### Figure 9 Settlements display with a published Settlement Statement

WEM	NON-STEM	STEM		
Period F	rom	Period To	Invoice Period	Initial
01/10/	2023	07/10/2023	TW 01 OCT 2023	\$1,295,935.28

#### Figure 10 Download dialog for settlement data



#### Figure 11 Example TW 01 Oct 2023 WEM Initial Settlement Statement Summary for Participant A

1	RunId,PublishedAt,MarketService,Designation,Period,PeriodFrom,PeriodTo,ParticipantCode,Variable,Timestamp,P Or C,GST Applicable,Value
2	50280,2023-08-01T15:35:27,WEM,INITIAL,TW 01 OCT 2023,1/10/2023,7/10/2023,Participant A,INTC_P_D,1/10/2023,Charge,N,183374.5112
3	50280,2023-08-01T15:35:27,WEM,INITIAL,TW 01 OCT 2023,1/10/2023,7/10/2023,Participant A,RRpayment_P_D,1/10/2023,Payment,Y,16.789
4	50280,2023-08-01T15:35:27,WEM,INITIAL,TW 01 OCT 2023,1/10/2023,7/10/2023,Participant A,RoCoFpayment_P_D,1/10/2023,Payment,Y,12098.13
5	50280,2023-08-01T15:35:27,WEM,INITIAL,TW 01 OCT 2023,1/10/2023,7/10/2023,Participant A,CLpayment_P_D,1/10/2023,Payment,Y,19465.12
6	50280,2023-08-01T15:35:27,WEM,INITIAL,TW 01 OCT 2023,1/10/2023,7/10/2023,Participant A,CRpayment_P_D,1/10/2023,Payment,Y,187604.8508
7	50280,2023-08-01T15:35:27,WEM,INITIAL,TW 01 OCT 2023,1/10/2023,7/10/2023,Participant A,EUR_P_D,1/10/2023,Charge,Y,1123.789
8	50280,2023-08-01T15:35:27,WEM,INITIAL,TW 01 OCT 2023,1/10/2023,7/10/2023,Participant A,EUP_P_D,1/10/2023,Payment,Y,183378.3236
9	50280,2023-08-01T15:35:27,WEM,INITIAL,TW 01 OCT 2023,1/10/2023,7/10/2023,Participant A,ETDA_P_D,1/10/2023,Charge,Y,0
10	50280,2023-08-01T15:35:27,WEM,INITIAL,TW 01 OCT 2023,1/10/2023,7/10/2023,Participant A,ETSA_P_D,1/10/2023,Payment,Y,0
11	50280,2023-08-01T15:35:27,WEM,INITIAL,TW 01 OCT 2023,1/10/2023,7/10/2023,Participant A,RLpayment_P_D,1/10/2023,Payment,Y,0
12	50280,2023-08-01T15:35:27,WEM,INITIAL,TW 01 OCT 2023,1/10/2023,7/10/2023,Participant A,SRCC_P_D,1/10/2023,Charge,Y,0
13	50280,2023-08-01T15:35:27,WEM,INITIAL,TW 01 OCT 2023,1/10/2023,7/10/2023,Participant A,CCR_P_D,1/10/2023,Charge,Y,562.13
14	50280,2023-08-01T15:35:27,WEM,INITIAL,TW 01 OCT 2023,1/10/2023,7/10/2023,Participant A,CAPREBSA_P_D,1/10/2023,Payment,Y,9586.923
15	50280,2023-08-01T15:35:27,WEM,INITIAL,TW 01 OCT 2023,1/10/2023,7/10/2023,Participant A,STEMSAD_P_D,1/10/2023,Charge,Y,1068.451

#### Figure 12 Example TW 01 Oct 2023 WEM Initial Settlement Statement Detail for Participant A

1	RunId, PublishedAt, MarketService, Designation, Period, PeriodFrom, PeriodTo, ParticipantCode, Settlement Trading Day, Variable, Scope, Timestamp, Value
2	50280,2023-08-01T15:35:27,WEM,INITIAL,TW 01 OCT 2023,2023-10-01,2023-10-07,IMOWA,2023-10-02,CFRATE_6_FY,Global,2023-07-01,"[0.0718]"
3	50280,2023-08-01T15:35:27,WEM,INITIAL,TW 01 OCT 2023,2023-10-01,2023-10-07,IMOWA,2023-10-02,MFRATE_6_FY,Global,2023-07-01,"[0.4913]"
4	50280,2023-08-01T15:35:27,WEM,INITIAL,TW 01 OCT 2023,2023-10-01,2023-10-07,IMOWA,2023-10-02,RFRATE_G_FY,Global,2023-07-01,"[0.1727]"
5	50280,2023-08-01T15:35:27,WEM,INITIAL,TW 01 OCT 2023,2023-10-01,2023-10-07,IMOWA,2023-10-02,Adj0NULLFlag_G_W,Global,2023-10-01,"[1.0]"
6	50280,2023-08-01T15:35:27,WEM,INITIAL,TW 01 OCT 2023,2023-10-01,2023-10-07,IMOWA,2023-10-02,Adj1NULLFlag_6_W,Global,2023-10-01,"[1.0]"
7	50280,2023-08-01T15:35:27,WEM,INITIAL,TW 01 OCT 2023,2023-10-01,2023-10-07,IMOWA,2023-10-02,Adj2NULLFlag_G_W,Global,2023-10-01,"[1.0]"
8	50280,2023-08-01T15:35:27,WEM,INITIAL,TW 01 OCT 2023,2023-10-01,2023-10-07,IMOWA,2023-10-02,Adj3NULLFlag_G_W,Global,2023-10-01,"[1.0]"
9	50280,2023-08-01T15:35:27,WEM,INITIAL,TW 01 OCT 2023,2023-10-01,2023-10-07,IMOWA,2023-10-02,ESTIMATIONFlag_G_W,Global,2023-10-01,"[0.0]"
10	50280,2023-08-01T15:35:27,WEM,INITIAL,TW 01 OCT 2023,2023-10-01,2023-10-07,IMOWA,2023-10-02,IRCR_G_M,Global,2023-10-01,"[4482.00000000]"
11	50280,2023-08-01T15:35:27,WEM,INITIAL,TW 01 OCT 2023,2023-10-01,2023-10-07,IMOWA,2023-10-02,IRCR1NullFlag_6_M,Global,2023-10-01,"[0.0]"
12	50280,2023-08-01T15:35:27,WEM,INITIAL,TW 01 OCT 2023,2023-10-01,2023-10-07,IMOWA,2023-10-02,IRCR2NullFlag_G_M,Global,2023-10-01,"[1.0]"
13	50280,2023-08-01T15:35:27,WEM,INITIAL,TW 01 OCT 2023,2023-10-01,2023-10-07,IMOWA,2023-10-02,IRCR3NullFlag_6_M,Global,2023-10-01,"[1.0]"
14	50280,2023-08-01T15:35:27,WEM,INITIAL,TW 01 OCT 2023,2023-10-01,2023-10-07,IMOWA,2023-10-02,RCP_G_CY,Global,2023-10-01,"[115780.247]"
15	50280,2023-08-01T15:35:27,WEM,INITIAL,TW 01 OCT 2023,2023-10-01,2023-10-07,IMOWA,2023-10-02,RCP_G_M,Global,2023-10-01,"[8829.10583333]"



	Payment Summary Wholesale Electricity Market		ges Terrace 100 6 uare
		Summary:	68309
		Issued Date: Due Date:	31/10/2023 02/11/2023
WEM TW 01 OCT 2023	3 - Initial		
Description	3 - Initial		Amount
Description Charge for System Restart Service	се		0.00
Description Charge for System Restart Servic Payment for System Restart Servi	ce vice	C	0.00
Description Charge for System Restart Servic Payment for System Restart Serv Charge for STEM energy purchas	ce vice	F	0.00 0.00 2,470.45
Description Charge for System Restart Servin Payment for System Restart Serv Charge for STEM energy purchas Payment for STEM energy sold	ce vice sed		0.00 0.00 2,470.45 0.00
Description Charge for System Restart Servic Payment for System Restart Serv Charge for STEM energy purchas Payment for STEM energy sold Payment for Supplementary Capa	ce vice sed acity Contracts	E	0.00 0.00 2,470.45
Description Charge for System Restart Servic Payment for System Restart Servic Charge for STEM energy purchas Payment for STEM energy sold Payment for Supplementary Cap Charge for Targeted Reserve Ca	ce vice sed acity Contracts pacity Cost		0.00 0.00 2,470.45 0.00 0.00
Description Charge for System Restart Servic Payment for System Restart Serv Charge for STEM energy purchas Payment for STEM energy sold Payment for Supplementary Capa Charge for Targeted Reserve Ca Payment for Participant Capacity	ce vice sed acity Contracts pacity Cost Rebate		0.00 0.00 2,470.45 0.00 0.00 0.00
Description Charge for System Restart Servic Payment for System Restart Servic Charge for STEM energy purchas Payment for STEM energy sold Payment for Supplementary Capa Charge for Targeted Reserve Ca Payment for Participant Capacity Payment for Capacity Credit Allow Charge for Capacity Cost Refund	ce vice sed acity Contracts pacity Cost Rebate cation over-allocation		0.00 0.00 2,470.45 0.00 0.00 0.00 0.00 0.00 0.00 0.00
Description Charge for System Restart Servic Payment for System Restart Servic Charge for STEM energy purchas Payment for STEM energy sold Payment for Supplementary Cap Charge for Targeted Reserve Ca Payment for Participant Capacity Payment for Capacity Credit Alloc Charge for Capacity Cost Refund Payment for non-allocated Capacity	ce vice sed acity Contracts pacity Cost Rebate cation over-allocation d		0.00 0.00 2,470.45 0.00 0.00 0.00 0.00 0.00 0.00 0.00
Description Charge for System Restart Servic Payment for System Restart Servic Charge for STEM energy purchas Payment for STEM energy sold Payment for Supplementary Capa Charge for Targeted Reserve Ca Payment for Participant Capacity Payment for Capacity Credit Allow Charge for Capacity Cost Refund	ce vice sed acity Contracts pacity Cost Rebate cation over-allocation d city Credits Lower		0.00 0.00 2,470.45 0.00 0.00 0.00 0.00 0.00 0.00 0.00

Download Format	File Name Format
CSV	<pre>{participantCode}_SUMMARY_{marketService}_{periodFrom}_{designation}_{timestamp}.csv     participantCode: short name for the Participant     marketService: STEM   NSTEM   WEM     periodFrom: first day of the Trading Week or Trading Month as yyyymmdd     designation: INITIAL   ADJ1   ADJ2   ADJ3     timestamp: user initiated download time as yyyymmddhhmmss</pre>
ZIP	<pre>{participantCode}_DETAILS_{marketService}_{periodFrom}_{designation}_{timestamp}.zip     participantCode: short name for the Participant     marketService: STEM   NSTEM   WEM     periodFrom: first day of the Trading Week or Trading Month as yyyymmdd     designation: INITIAL   ADJ1   ADJ2   ADJ3     timestamp: user initiated download time as yyyymmddhhmmss</pre>
CSV in ZIP	<pre>{marketService}_{participantCode}_{tradingDay}_{designation}.csv   marketService: STEM   NSTEM   WEM   participantCode: short name for the Participant   tradingDay: Trading Day within the Trading Week or Trading Month as yyyymmdd   designation: INITIAL   ADJ1   ADJ2   ADJ3</pre>
PDF	INV_{invoiceNumber}_{participantCode}_yyyy-mm-dd.pdf • invoiceNumber: unique id of the invoice • participantCode: short name for the Participant • yyyy-mm-dd: date the invoice was generated by AEMO

#### Table 1 Default file names for settlement data file download

#### 5.1.2 Download an Invoice by invoice number

The steps to download a Settlement Invoice by a known invoice number are:

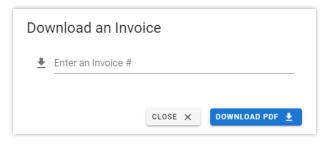
#### 1. Select Prudential-Settlements portal > Settlements.

- 2. Click the Download an Invoice button (see Figure 14).
- 3. Type in the invoice number (see Figure 15).
- 4. Click the Download button.

#### Figure 14 Download an Invoice button



#### Figure 15 Download an Invoice dialog



### 5.2 Prudentials

This section applies to prudential information for Trading Days on or after 24 August 2020.

To access the Prudentials dashboard, select **Prudential-Settlements portal > Prudentials.** 

#### 5.2.1 Prudential Securities

This display provides an overview of the Participant's prudential performance (see Figure 16) and comprises the following elements:

- a graph of the Market Participant or Network Operator's prudential data;
- a period selector (based on the Market Participant or Network Operator's Trading Margin); and
- a table of the data used to drive the graph and period selector.

The table elements contain the data outlined in the WEM Procedure: Prudential Requirements.

#### 5.2.2 Prudential Settlement Statement

Below the Prudential Securities section is an additional table (see Figure 17) which provides a breakdown of Cumulative Estimated Exposure by Invoice period.

For example, for the forecast exposure on 8 November 2023, there were 25 days of WEM exposure contributing to the Cumulative Estimated Exposure value. This is broken down into the following Invoice periods:

- 7 days of WEM exposure in TW 15 Oct 2023
- 7 days of WEM exposure in TW 22 Oct 2023
- 7 days of WEM exposure in TW 29 Oct 2023
- 4 days of WEM exposure in TW 05 Nov 2023

The "As-at" radio button determines whether the breakdown is of the current Outstanding Amount calculation or the forecast Outstanding Amount calculation.

#### 5.2.3 Download Summary and Details

The Prudentials dashboard supports CSV download formats for the underlying data:

- Prudential Summary is provided as a single CSV file for the set of exposed days used in the calculations for the latest "As Of Date".
- Prudential Details is provided as a single ZIP file containing one CSV file for each day in the set of exposed days used in the calculations for the latest "As Of Date". AEMO may separate specific variables into their own CSV file to reduce individual file size e.g. SESSM Award variables.

These files are overwritten each day following successful completion of the Cumulative Estimated Exposure calculations.

The steps to download prudential data to a file are:

- 1. Select the **Prudential-Settlements portal > Prudentials**.
- 2. Scroll to the bottom of the display to the "Prudential Settlement Statement" table.
- 3. Click on the relevant blue link:
- 3.1. Download Summary: contains each line item equivalent to those found on the Invoice.
- 3.2. **Download Details**: contains all values used as inputs, including any that were estimated by AEMO, and the values resulting from the calculated variables.

The default file names for the prudential data are provided in Table 2.

Prudential variables align with the WEM Metering Settlement and Prudential Calculations Formulation.

The prudential data follows the same format as for Settlement Statements and Invoices as outlined in the <u>WEM</u> <u>Settlement Statement and Invoice Technical Guide</u>.

#### Note

Download may take a while depending on the selection and will continue in the background.

#### Figure 16 Prudentials display

Home Notifications	Energy Market Reserve	Capacity Balancing	LFAS Registration	n Settlements Re	orts Configura	ition Help Lo	gout					WOms
tome + Settlementr > Prudent	ial Settlements										8	whiches dree die Chility medient system
	SETTL	EMENTS				F	RUDENTIALS			CF	EDIT SUPPORT	
Market Participant				-			Trading Limit			D	itstanding Amount:	
Prudential Se												
Prudential Se	ecunties											
\$90000000												
\$0												
-490000000												
-\$180000000												
-\$270000000												
-\$360000000												
	11 May		12 May	13 M			14 May ng Limit 😑 Outstanding Ar	15 May nount 🔵 Credit Limit	16 May		17 May	18 May
\$40000000												
\$0												• •
-940000000	Jul '20	Aug '20	Sep 7	20 O	et '20	Nov 20	Dec 20	2021	Feb 21	Mar 21	Apr 21	May 21
As Of Date	Invoiced Not Paid	Prepayment	Cumulative E	stimated Exposure	Outstandi	ng Amount	Trading Linvit	Outstanding Amount %	Trading Margin	Credit Support	Credit Linvit	Calculated At
18/05/2021												



t:					
<ul> <li>Current (08/11/2023)</li> </ul>					
O Forecast (09/11/2023)					
Participant	Market	Invoice Period	Adjustment Type	Туре	Invoice Amount
IMOWA	WEM	TW 15 Oct 2023	Initial	Estimate	
IMOWA	WEM	TW 22 Oct 2023	Initial	Estimate	
IMOWA	WEM	TW 29 Oct 2023	Initial	Estimate	
IMOWA	WEM	TW 05 Nov 2023	Initial	Partial Estimate	
				Rows per page: 10 👻	1-4 of 4 <

#### Figure 18 Example Prudential Summary file

1	As of Date, Participant, Market, Variable, Timestamp, P or C, GST Applicable, Value
2	"2020-06-23", "PARTYX", "NSTEM", "CASSR_P_D", "2020-05-01", "Payment", "Y", "0.00000000"
3	"2020-06-23", "PARTYX", "NSTEM", "COFFC_P_D", "2020-05-01", "Payment", "Y", "0.00000000"
4	"2020-06-23", "PARTYX", "NSTEM", "DIPT3_P_D", "2020-05-01", "Payment", "Y", "0.00000000"
5	"2020-06-23", "PARTYX", "NSTEM", "LFMC_P_D", "2020-05-01", "Charge", "Y", "0.00000000"
6	"2020-06-23", "PARTYX", "NSTEM", "SRAC_P_D", "2020-05-01", "Charge", "Y", "0.00000000"
7	"2020-06-23", "PARTYX", "NSTEM", "CASD_P_D", "2020-05-01", "Payment", "Y", "0.00000000"
8	"2020-06-23", "PARTYX", "NSTEM", "COCC_P_D", "2020-05-01", "Charge", "Y", "0.00000000"
9	"2020-06-23", "PARTYX", "NSTEM", "CONC_P_D", "2020-05-01", "Payment", "Y", "0.00000000"
10	"2020-06-23", "PARTYX", "NSTEM", "DSMCCSA_P_D", "2020-05-01", "Payment", "Y", "0.00000000"
11	"2020-06-23", "PARTYX", "NSTEM", "MFSAD_P_D", "2020-05-01", "Charge", "N", "0.00000000"
12	"2020-06-23", "PARTYX", "NSTEM", "RFSAD_P_D", "2020-05-01", "Charge", "N", "0.00000000"

Figure 19 Example Prudential Details file

1	As of Date, Participant, Settlement Trading Day, Variable, Scope, Timestamp, Value
2	"2020-06-23", "PARTYX", "2020-05-01", "MAXPGR_P_CY", "PARTYX", "2019-10-01", "0.0"
3	"2020-06-23", "PARTYX", "2020-05-01", "DSMRCP_G_CY", "Global", "2019-10-01", "16990.38"
4	"2020-06-23", "PARTYX", "2020-05-01", "DSMRCP_G_M", "Global", "2019-10-01", "1415.865"
5	"2020-06-23", "PARTYX", "2020-05-01", "RCP_G_CY", "Global", "2019-10-01", "126683.47"
6	"2020-06-23", "PARTYX", "2020-05-01", "RCP_G_M", "Global", "2019-10-01", "10556.95583333"
7	"2020-06-23", "PARTYX", "2020-05-01", "TDTM_G_M", "Global", "2019-10-01", "31.0"
8	"2020-06-23","PARTYX","2020-05-01","MAXPGR_P_D","PARTYX","2019-10-01","0.0"
9	"2020-06-23", "PARTYX", "2020-05-01", "RCP_G_D", "Global", "2019-10-01", "340.54696237"
10	"2020-06-23", "PARTYX", "2020-05-01", "DSMRCP_G_D", "Global", "2019-10-01", "45.67306452"
11	"2020-06-23", "PARTYX", "2020-05-01", "RCP_G_D", "Global", "2019-10-02", "340.54696237"
12	"2020-06-23", "PARTYX", "2020-05-01", "DSMRCP_G_D", "Global", "2019-10-02", "45.67306452"
13	"2020-06-23", "PARTYX", "2020-05-01", "MAXPGR_P_D", "PARTYX", "2019-10-02", "0.0"
14	"2020-06-23", "PARTYX", "2020-05-01", "MAXPGR P D", "PARTYX", "2019-10-03", "0.0"

#### Table 2 Default file names for prudential data file download

Download Format	File Name Format
CSV	<pre>{participantCode}_SUMMARY_{asAtDate}_{asAtType}_{timestamp}.csv     participantCode: short name for the Participant     asAtDate: the calculation day as yyyymmdd     asAtType: CURRENT   FORECAST     timestamp: user initiated download time as yyyymmddhhmmss</pre>
ZIP	<pre>{participantCode}_DETAILS_{asAtDate}_{asAtType}_{timestamp}.csv     participantCode: short name for the Participant     asAtDate: the calculation day as yyyymmdd     asAtType: CURRENT   FORECAST     timestamp: user initiated download time as yyyymmddhhmmss</pre>
CSV in ZIP	<ul> <li>WEM_{participantCode}_{tradingDay}.csv</li> <li>participantCode: short name for the Participant</li> <li>tradingDay: Trading Day within the set of exposed days as yyyymmdd</li> <li>SESSM_WEM_{participantCode}_{asAtDate}.csv</li> <li>participantCode: short name for the Participant</li> <li>asAtDate: the calculation day as yyyymmdd</li> </ul>

### 5.3 Credit Support

To access the Credit Support display, select Prudential-Settlements portal > Credit Support.

The Credit Support display (see Figure 20) provides the breakdown of a Participant's Credit Support instruments (Bank Guarantee or Security Deposits) and the history of Credit Limit as determined by AEMO.

#### 5.3.1 Credit Support

The Credit Support table provides the history of Credit Support held by AEMO in relation to the Participant.

The effective Credit Support is determined as any instruments currently held by AEMO as listed in the Credit Support section with the 'Held' or 'Received' state. The history of Credit Support instruments is available as indicated by the 'Returned' or 'Drawn Down' state, to indicate the action AEMO had taken for that instrument.

While Bank Guarantees can only be actioned for the full quantity, Security Deposits may be partially returned/drawn down. This is shown by deducting any Security Deposits in a 'returned/drawn down' state from the total Security Deposits in a 'received' state.

#### Note

For the Prudential Service 1.4 release, AEMO entered the Credit Support instruments with their corresponding effective date and value. For Security Deposits, only the Security Deposit Deed were included with an additional record to adjust the balance to the value as at 20 August 2020. For the Prudential Service 1.5 release, AEMO uploaded all supporting documents (i.e. Bank Guarantees or Security Deposit Deeds/Directions) in relation to any Credit Support that was in place as at 1 February 2021.

#### 5.3.2 Credit Limit

The Credit Limit table provides the history of Credit Limit determinations made by AEMO for the Participant.

The history is limited to the current Credit Limit effective after 1 July 2020 and any subsequent determinations by AEMO. The effective Credit Limit is determined by the "Effective Date" as applicable from that date until the next "Effective Date".

The "Supporting Documents" field provides Rule Participants with increased visibility of the supporting documentation to assist with management of Credit Limits and Credit Support. AEMO will upload scanned copies of the Rule Participant's Credit Support documents (such as Bank Guarantees, Security Deposit Deeds/Directions and correspondence pertaining to Credit Limit reviews), and will notify the Main Contact user by email when the correspondence is available to be downloaded.

#### Note

For the Prudential Service 1.4 release, AEMO entered the details of the Participant's last Credit Limit determination only. For the Prudential Service 1.5 release, AEMO uploaded supporting documents in relation to any Credit Limit reviews (i.e. Credit Limit Review letters) undertaken from February 2021.

e > Settlements > Prudential-Settler	ments					Andread electroy water and
	SETTLEMENTS			PRUDENTIALS	c	REDIT SUPPORT
Market Participant:			Credit Support \$10.00	Bank Buarantees Security Deposits:	\$10.00 \$0.00	Gradit Limit: \$10.00
Credit Support						
Bank Guarantees						
Amount	Effective From	Status	Effective To	Supporting Documents	Institution	Last Update
\$10.00	15th Nov 2020	Held	16th Nov 2020		ANZ	16th Nov 2020
Security Deposits						
Amount	Date of Deposit		Status	Supporting Documents	PPSR	Last Updale
\$300,000.00	13th Aug 2020		Received		123456	13th Aug 2020
\$300,000.00	14th Aug 2020		Returned			13th Aug 2020
Credit Limit						
Amount	Effective From	Trend	Supporting Do	cuments	Clause 2.37.5(K)	Last Update
\$10.00	2nd Nov 2020	0			1	16th Nov 2020

#### Figure 20 Credit Support display

### 5.4 Forms

To access the Forms display, select **Prudential-Settlements portal > Forms.** 

The Forms display provides access to the following functionality (see Figure 21):

- Prepayments: to submit notification to AEMO of a voluntary prepayment funds transfer.
- Standing Prepayments: to activate or deactivate the standing prepayment agreement with AEMO.
- **Notices of Disagreement:** to submit any disagreement information in accordance with the disagreement deadline published in the Settlement Timeline.

#### 5.4.1 Prepayments Form

The standard Prepayment direction form has been integrated into the Forms tab of the Prudential-Settlements portal (see Figure 22).

A standard Prepayment direction may be submitted by any Participant User with settlements permissions enabled in WEMS MPI.

This feature allows Participants to:

- Submit notification to AEMO of a voluntary Prepayment amount and date of payment; and,
- Track the status of a submission through the dashboard.

#### 5.4.1.1 Submit a new Standard Prepayment Direction

The steps to submit a new Prepayment direction are:

- 1. Select Prudential-Settlements portal > Forms > Prepayments.
- 2. Click the Submit button (see Figure 23).
- 3. Review the terms and conditions (see also Section 5.4.2).
- 4. Click Next to continue, or Cancel to exit without saving (see Figure 24).
- 5. Enter the following information in the dialog box (see Figure 25):
- 1.1. **Prepayment Amount**: Enter the amount (in AUD) that will be transferred to AEMO. The amount must be greater than zero.
- 1.2. **Date of Prepayment**: Select the date the payment will be provided to AEMO. The date must be today or in the future.
- 1.3. **Austraclear or Bank**: Select the method by which the payment will be transferred to AEMO. Only one method is permitted per prepayment.
- 6. Click Submit to provide the information to AEMO, or Cancel to exit without saving.
- 7. A green confirmation message is displayed on the screen (see Figure 26).
- 8. Click the "X" to close.

The submitted Prepayment is available to view in the Prepayments tab, with status "Payment Pending" (see Figure 27).

#### Note

Once cleared funds are received by AEMO, the Participant's prepayment balance will be updated by the prescribed amount and the status will change to "Payment Received".

#### 5.4.1.2 Withdraw an existing Prepayment

A Participant may wish to withdraw an existing Prepayment direction if they made an error with the prepayment amount or date of payment. An existing Prepayment direction can only be withdrawn if the status is "Payment Pending".

The steps to withdraw a Prepayment direction are:

- 1. Select Prudential-Settlements portal > Forms > Prepayments.
- 2. Locate the relevant Prepayment direction and click the Withdraw button for that row (see Figure 27).
- 3. The withdrawn Prepayment direction is available to view in the Prepayments tab, with status "Withdrawn" (see Figure 28).

No further action can be taken on a withdrawn Prepayment direction.

#### Note

Withdrawal only notifies AEMO that the Participant no longer intends to transfer the prepayment amount to AEMO. It does not stop any funds transfers that are already in progress (i.e. If the Participant has an Austraclear trade or a bank transfer authorised, then withdrawal will not prevent the trade from settling).

Figure 21	Forms tab			
	SETTLEMENTS	PRUDENTIALS	CREDIT SUPPORT	FORMS

#### Figure 22 Prepayments tab

SETTLEMENTS	PRUDENTIALS	CREDIT SUPPORT	FORMS
PREPAYMENTS STANDING PRE	PAYMENT NOTICES OF DISAGE	REEMENT	

#### Figure 23 Submit button for new Prepayment



#### Figure 24 Standard Prepayment Direction Form page 1

The Releva		hat the payment of	the Prepayment Amount is	s for the
Trading M is calculat the Prepay Participan • being a	argin, on each day from t ed after AEMO receives t ment Amount is fully ap t to AEMO; and	he first Trading Day he Prepayment Amo blied towards amour le by the Relevant P	ount, and thereby increasi on which the Outstanding ount until the Trading Day nts payable by the Market articipant to AEMO as spe	Amount on which
towards a Invoice fo	mounts payable by the Re	elevant Participant to ement; and, to the e	pply the Prepayment Amo o AEMO, as specified in th xtent there is a residual a tements.	e
	ant Participant acknowle nt Amount will not be for		t any interest that accrues elevant Participant.	on the
	ant Participant confirms any an authorised represen		s Prepayment Direction is nt Participant.	

#### Figure 25 Standard Prepayment Direction Form page 2

	Participant: Short Name	Do	Authorised Representative
AEMO:	Name Australian Energy Market Operator Limited		ABN 111 94 072 010 327
Ş	Prepayment Amount	Ē	Date of Prepayment 15/09/2021
۲	Austraclear 🔘 Bank		

#### Figure 26 Confirmation of successful Prepayment submission

Thank you. This confirms receipt of your Prepayment Direction. Once cleared funds are received by AEMO, your prepayment balance will be updated by the prescribed amount.

#### Figure 27 Prepayments dashboard

SE	TTLEMENTS		PRUDENTIA	LS	CREDIT	SUPPORT		FORMS
REPAYM	IENTS STA	NDING PREPAY	MENT NOTICE	OF DISAGREI	EMENTS			
SUBM	П							٢
Id	Amount	Date of Prepayment	Payment Type	Submitted By	Status	Date Received	Updated By	Actions
12	\$5,000.00	22/09/2021	BANK	<u></u>	Payment Pending	-		WITHDRAW
11	\$25,000.00	17/09/2021	AUSTRACLEAR	<u>.</u> ?	Payment Pending	-		WITHDRAW
8	\$999.88	10/09/2021	AUSTRACLEAR	<u>#</u> 2	Payment Received	10/09/2021	<u>#</u> 2	

#### Figure 28 Withdrawn Prepayment direction

PREPAYME	NTS STA	NDING PREPAYMENT	NOTICE OF I	DISAGREEMENT	S			
SUBMIT	R							٢
Id	Amount	Date of Prepayment	Payment Type	Submitted By	Status	Date Received	Updated By	Actions
16	\$1,000.00	16/09/2021	AUSTRACLEAR	<u></u>	With drawn	-		

#### 5.4.2 Prepayment Terms and Conditions

The terms and conditions for a standard Prepayment direction as displayed in the WEMS MPI forms are reproduced below for convenience only and may differ from the current terms and conditions in WEMS MPI. AEMO reserves the right to update the terms and conditions in WEMS MPI at any time and the Market Participant or Network Operator should always review the applicable terms and conditions when submitting a prepayment.

A Market Participant or Network Operator (the Relevant Participant) may make a voluntary prepayment to AEMO at any time for the purposes of (a) reducing the Relevant Participant's Outstanding Amount; and (b) being applied to amounts payable by the Relevant Participant to AEMO, as specified in the Invoice, for the next Settlement Statement. A Relevant Participant must provide a completed prepayment direction and cleared funds to AEMO [ WEM Procedure: Prudential Requirements].

#### Declaration:

Words having a defined meaning in the Wholesale Electricity Market Rules have the same meaning when used in this Prepayment Direction. The Relevant Participant has paid or will pay the Prepayment Amount in a cash sum in Australian dollars into the account nominated by AEMO (as specified on the AEMO Website for this purpose from time to time) on the Date of Prepayment.

The Relevant Participant confirms that the payment of the Prepayment Amount is for the purposes of:

- reducing the Relevant Participant's Outstanding Amount, and thereby increasing its Trading Margin, on each day from the first Trading Day on which the Outstanding Amount is calculated after AEMO receives the Prepayment Amount until the Trading Day on which the Prepayment Amount is fully applied towards amounts payable by the Market Participant to AEMO; and
- being applied to amounts payable by the Relevant Participant to AEMO as specified in the Invoice for the next Settlement Statement.

The Relevant Participant irrevocably directs AEMO to apply the Prepayment Amount towards amounts payable by the Relevant Participant to AEMO, as specified in the Invoice for the next Settlement Statement; and, to the extent there is a residual amount, as specified in subsequent Invoices for Settlement Statements.

The Relevant Participant acknowledges and agrees that any interest that accrues on the Prepayment Amount will not be for the benefit of the Relevant Participant.

The Relevant Participant confirms and certifies that this Prepayment Direction is provided by an authorised representative of the Relevant Participant.

#### 5.4.3 Standing Prepayment Agreement Form

The Standing Prepayment agreement is integrated into the Forms tab of the Prudential-Settlements portal.

A Standing Prepayment agreement may be submitted by any Participant User with settlements permissions enabled in WEMS MPI.

This feature allows Participants to:

- Activate a new Standing Prepayment agreement with AEMO.
- View the status of their Standing Prepayment agreement through the dashboard.
- Deactivate an active Standing Prepayment agreement or activate an inactive Standing Prepayment agreement.
- View the terms of the Standing Prepayment agreement.

#### Note

A Standing Prepayment agreement is effective immediately when the status is changed to "Active" and ceases immediately when the status is changed to "Inactive".

#### 5.4.3.1 Activate a new Standing Prepayment

A Participant can only have one Standing Prepayment agreement with AEMO. If no agreement is recorded in the Prudential-Settlements portal, then a new agreement may be created and activated.

The steps to create and activate a new Standing Prepayment agreement are:

- 1. Select Prudential-Settlements portal > Forms > Prepayments.
- 2. Click the Activate button (see Figure 30).
- 3. Review the terms and conditions (see also Section 5.4.3.4).

- 4. Click Next to continue or Cancel to exit without saving (see Figure 31).
- 5. Review the hardcoded fields (see also Section 5.4.3.4).
- 6. Click Activate to activate the agreement with AEMO or Cancel to exit without saving (see Figure 32).
- 7. The active Standing Prepayment agreement is available to view in the Standing Prepayments tab, with status "Active" (see Figure 33).

To deactivate the agreement, refer to Section 5.4.4.2.

#### Note

Once a Standing Prepayment agreement is activated, the terms and conditions can be viewed by clicking the "View Terms" button (see Figure 30), or by referring to Section 5.4.3.4., and the "Activate" button is greyed out and can no longer be used.

#### 5.4.3.2 Deactivate an existing Standing Prepayment

A Standing Prepayment can only be deactivated if the status is "Active". The steps to deactivate an existing Standing Prepayment are:

- 1. Select Prudential-Settlements portal > Forms > Prepayments.
- 2. Click the Deactivate button (see Figure 33).

The inactive Standing Prepayment agreement is available to view in the Standing Prepayments tab, with status "Inactive" (see Figure 34).

#### 5.4.3.3 Activate an existing Standing Agreement

A Standing Prepayment can only be activated if the status is "Inactive". The steps to activate an existing Standing Prepayment are:

#### 1. Select Prudential-Settlements portal > Forms > Prepayments.

2. Click the Activate button (see Figure 34).

The active Standing Prepayment agreement is available to view in the Standing Prepayments tab, with status "Active" (see Figure 33).

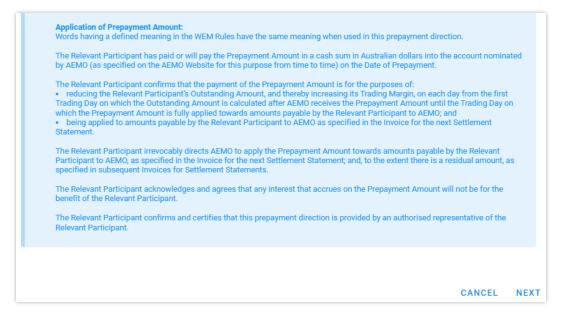
#### Figure 29 Standing Prepayment agreement tab

SETTLEM	ENTS	PRUDENTIALS	CREDIT SUPPORT	FORMS
PREPAYMENTS	STANDING PREPAYMENT	NOTICE OF DISAGREEMENTS		

#### Figure 30 Standing Prepayment buttons



#### Figure 31 Standing Prepayment Agreement page 1



#### Figure 32 Standing Prepayment Agreement page 2

Ê	Name WPGENER	$\bigcirc$	Authorise	d Representative ESTER	
AEMO:	Name			ABN	
rî)	Australian Energy Market Operator Limited			94 072 010 327	
\$	Prepayment Amount Amount payable specified in the Invoice for	the a	djusted	Settlement Statemen	t

PREPAYMENTS	STANDING PREPAYMENT	NOTICE OF DISAGE	REEMENTS			
ACTIVATE 📑	VIEW TERMS					٩
Id	Date Submitted $\psi$	Submitted By	Status	Up dated By	Actions	
9	16/09/2021 11:00	<u>*</u> 2	Active		DEACTIVATE	

#### Figure 33 Active Standing Prepayment agreement

#### Figure 34 Inactive Standing Prepayment agreement

PREPAYMENTS	STANDING PREPAYMENT	NOTICE OF DISAGE	REEMENTS			
ACTIVATE 📑	VIEW TERMS					٩
Id	Date Submitted $\psi$	Submitted By	Status	Updated By	Actions	
9	16/09/2021 11:00	<u>*</u> ?	Inactive		ACTIVATE	

#### 5.4.3.4 Standing Prepayment Terms and Conditions

The terms and conditions for a Standing Prepayment agreement as displayed in WEMS MPI are reproduced below for convenience only and may differ from the current terms and conditions in WEMS MPI. AEMO reserves the right to update the terms and conditions in WEMS MPI at any time and the Market Participant or Network Operator should always review the applicable terms and conditions when activating a prepayment.

#### Standing Prepayment Direction:

The Market Participant or Network Operator (the Relevant Participant) submits this standing prepayment direction for the purposes of the Wholesale Electricity Market Rules (WEM Rules) and the WEM Procedure: Prudential Requirements.

This standing prepayment direction applies when (and only when):

- AEMO issues adjusted Settlement Statements to the Relevant Participant in accordance with the WEM Rules;
- AEMO issues an Invoice for each adjusted Settlement Statement in accordance with the WEM Rules; and
- the net amount payable under the Invoices (Net Adjustment Amount) is an amount payable by AEMO to the Relevant Participant.

Unless otherwise directed by the Relevant Participant in writing, the Relevant Participant directs AEMO to apply the Net Adjustment Amount in the following manner on the Settlement Date for the Invoice:

- The Net Adjustment Amount is deemed to be a "Prepayment Amount" for the purposes of the prepayment direction form.
- AEMO must apply the Net Adjustment Amount (as a deemed "Prepayment Amount") towards amounts payable by the Relevant Participant to AEMO in the manner specified in the prepayment direction form.

This standing prepayment direction applies from the date this form is submitted in WEMS and remains in effect until either party notifies the other party in writing that it no longer applies.

#### Application of Prepayment Amount:

Words having a defined meaning in the WEM Rules have the same meaning when used in this prepayment direction.

The Relevant Participant has paid or will pay the Prepayment Amount in a cash sum in Australian dollars into the account nominated by AEMO (as specified on the AEMO Website for this purpose from time to time) on the Date of Prepayment.

The Relevant Participant confirms that the payment of the Prepayment Amount is for the purposes of:

- reducing the Relevant Participant's Outstanding Amount, and thereby increasing its Trading Margin, on each day from the first Trading Day on which the Outstanding Amount is calculated after AEMO receives the Prepayment Amount until the Trading Day on which the Prepayment Amount is fully applied towards amounts payable by the Relevant Participant to AEMO; and
- being applied to amounts payable by the Relevant Participant to AEMO as specified in the Invoice for the next Settlement Statement.

The Relevant Participant irrevocably directs AEMO to apply the Prepayment Amount towards amounts payable by the Relevant Participant to AEMO, as specified in the Invoice for the next Settlement Statement; and, to the extent there is a residual amount, as specified in subsequent Invoices for Settlement Statements.

The Relevant Participant acknowledges and agrees that any interest that accrues on the Prepayment Amount will not be for the benefit of the Relevant Participant.

The Relevant Participant confirms and certifies that this prepayment direction is provided by an 27uthorized representative of the Relevant Participant.

#### Prepayment Amount:

Amount payable specified in the Invoice for the adjusted Settlement Statement.

#### Date of Prepayment:

Settlement Date for the Invoice for the adjusted Settlement Statement.

#### 5.4.4 Notice of Disagreement Form

The Notice of Disagreement form has been integrated into the Forms tab of the Prudential-Settlements portal (see Figure 35).

A Notice of Disagreement may be submitted by any Participant User with settlements permissions enabled in WEMS MPI.

This feature allows Participants to:

- Submit a new Notice of Disagreement in accordance with the <u>WEM Procedure: Settlement</u>.
- Track the progress of a submission through the dashboard.
- Respond to AEMO when it requests more information in accordance with the WEM Rules.

- View the revised due date when AEMO extends the deadline to respond to a Notice of Disagreement in accordance with the WEM Rules.
- Download the decision document when AEMO completes its assessment and provides a response in accordance with the WEM Rules.
- Receive automated email notifications in relation to a submission.

#### Figure 35 Notices of Disagreement tab

	SETTLEMENTS			PRUDE	NTIALS		CREDIT SUPPORT	_	FORM	S
PREPAY	MENTS	STANDIN	G PREPAYMENT	NOTICE	OF DISAGREEN	MENTS				
SUB	міт 🛃									٩
Id	Sub	mitted 🗸	Market	Period	Amount	Status	AEMO Documents	Due Date	Actions	
					No	data available				
						< >				

#### 5.4.4.1 Submitting a new Notice of Disagreement

A Notice of Disagreement may be submitted by any Participant User with settlements permissions enabled in WEMS MPI.

The steps to submit a Notice of Disagreement are:

- 1. Select Prudential-Settlements portal > Forms > Notices of Disagreement.
- 2. Click the Submit button (see Figure 35).
- 3. The participant Short Name and Authorised Representative are automatically pre-filled based on the details of the logged-in user.
- 4. Enter the following information in the dialog box:
- 4.1. Market: Select Non-STEM, STEM or WEM.
- **4.2. Invoice Period**: Select the Trading Month or Trading Week. Only one period can be selected. If the disagreement relates to multiple periods, then submit a new disagreement for each.
- 4.3. Click Next to continue or Cancel to exit without saving.
- **4.4. Reason for Disagreement**: Enter a brief description. Please provide sufficient detail outlining the submission. The information to be provided is outlined in the WEM Rules.
- 4.5. Expected Settlement Amount: Enter a dollar value if known. Provide any justification for the value in the supporting documents fields.
- 4.6. Spreadsheet: Attach supporting evidence. Only one attachment may be provided.
- **4.7.** Additional Information (optional): Attach any additional information that may support the disagreement. Multiple attachments may be provided.
- 5. Click Submit to provide the Notice of Disagreement to AEMO or Cancel to exit without saving.

Once a Notice of Disagreement has been submitted, an automated acknowledgement will be emailed to the Main Contact user, the Participant User making the submission, and copied to WA Prudentials and Settlements (see Figure 39).

The submitted Notice of Disagreement is available to view in the Notice of Disagreements tab, with status "AEMO Assessment".

#### 5.4.4.2 AEMO Request for Information

AEMO may, if it reasonably considers it is required to assess or resolve a Notice of Disagreement, request clarification or further information regarding any aspect of the Notice of Disagreement in accordance with the WEM Rules.

If AEMO requests clarification or further information:

- AEMO will change the Notice of Disagreement status to "Information Requested" (see Figure 41).
- AEMO may attach information to the "AEMO Documents" field and/or include a brief message.
- An automated notification will be emailed to the Main Contact user, the Participant User making the submission, and copied to WA Prudentials and Settlements.

The steps to provide more information to AEMO are:

- 1. Select Prudential-Settlements portal > Forms > Notices of Disagreement.
- 2. Locate the relevant submission (see Figure 40).
- 3. Review any attached information in the "AEMO Documents" field.
- 4. Click the Resubmit button (see Figure 41).
- 5. Review any message provided by AEMO in the "Request for Further Information" field.
- 6. Attach the required documents in the "Additional information" field.
- 7. Click Resubmit to provide the information to AEMO, or Cancel to exit without saving (see Figure 42).

Once a Notice of Disagreement has been resubmitted, an automated acknowledgement will be emailed to the Main Contact user, the Participant User making the submission, and copied to WA Prudentials and Settlements.

The resubmitted Notice of Disagreement is available to view in the Notice of Disagreements tab, with status "AEMO Assessment".

#### 5.4.4.3 AEMO Extends the Deadline to Respond

AEMO may extend the deadline to respond to a Notice of Disagreement where it requires additional time to respond to the Notice of Disagreement, including additional time to assess relevant information or determine the actions it will take in accordance with the WEM Rules.

If AEMO extends the deadline to respond to a Notice of Disagreement:

- AEMO will change the "Due Date" field to the revised date.
- AEMO may request more information.
- AEMO will email an automated notification to the Main Contact user, the Participant User making the submission, and copied to WA Prudentials and Settlements (see Figure 43).

### 5.4.4.4 AEMO Responds to Notice of Disagreement

AEMO must, as soon as practicable, but within 20 Business Days of receipt of a Notice of Disagreement respond to a Rule Participant who issued a Notice of Disagreement indicating the actions (if any) AEMO will take in response to the Notice of Disagreement in accordance with the WEM Rules.

When AEMO responds to a Notice of Disagreement:

- AEMO will attach a decision document to the "AEMO Documents" field.
- AEMO will email an automated notification to the Main Contact user, the Participant User making the submission, and copied to WA Prudentials and Settlements.

To view AEMO's response to a Notice of Disagreement:

#### 1. Select Prudential-Settlements portal > Forms > Notices of Disagreement.

- 2. Locate the relevant submission.
- 3. Click on the green icon in the "AEMO Documents" field.

Any further correspondence will occur outside of the Prudential-Settlements portal.

#### Figure 36 Submitting a new Notice of Disagreement

SETTI	EMENTS		PRUDE	NTIALS		CREDIT SUPPORT	_	FORMS	5
PREPAYMENTS	STANDIN	IG PREPAYMENT	NOTICE	OF DISAGREEM	MENTS				
SUBMIT 🛃									٩
Id	Submitted 🗸	Market	Period	Amount	Status	AEMO Documents	Due Date	Actions	
				No	data available				
					< >				

#### Figure 37 Notice of Disagreement Form page 1

Notice of Disagreement Form
General Information: A Rule Participant may issue a Notice of Disagreement in respect of a Settlement Statement by the relevant Settlement Disagreement upeadline. A Rule Participant may lodge a Notice of Disagreement with AEMO pertaining to any amount related to the relevant Settlement Statement. A Notice of Disagreement must be submitted to AEMO in accordance with the WEM Procedure: Settlements. If you wish to submit a Notice of Disagreement to AEMO, then please provide the following details.
Participant Information:
Short Name: (Prefilled)
Authorised Representative:
Market -
Invoice Period 🔹
CANCEL NEX

Figure 38 Notice of Disagreement Form page 2



#### Figure 39 Notice of Disagreement acknowledgement email

AEMO
WEM PRUDENTIAL AND SETTLEMENT SERVICE NOTIFICATION OF AEMO ASSESSMENT EVENT
Dear User
Notice of Disagreement for WEM TW 22 OCT 2023 is now in state AEMO ASSESSMENT.
This event was enacted by User of ABC on Mon, 7 Nov 2022 19:25.
Notice of Disagreement due date is Sun, 1 Oct 2023.
For further information please log into the WEM PaSS or contact AEMO at wasettlements@aemo.com.au
This is an automated mail notification from the AEMO WEM PaSS

#### Figure 40 Notice of Disagreement dashboard

SUBMI	T 🕞								٩
ld 个	Submitted	Market	Period	Amount	Status	AEMO Documents	Due Date	Actions	
1	08/09/2021 20:05	NSTEM	Nov 2020	\$0.00	AEMO Assessment		07/10/2021		^
	ion for disagreement		<i>lt</i> .	Supporting Evidence x Submitted By User	iex 🛨				
•				k					•

Figure 41 Resubmitting a Notice of Disagreement

ld Su	bmitted 🕹	Market	Period	Amount	Status	AEMO Documents	Due Date	Actions
1 222	3/09/2021 1:05	NSTEM	Nov 2020	\$0.00	Information Requested		08/10/2021	RESUBMIT

#### Figure 42 Request for Further Information dialog box

0	Request for Further Information: Hi, can you please provide AEMO with assessing this Notice of Disagreeme	
0	Additional information SCADA xlsx	



### AEMO

#### WEM PRUDENTIAL AND SETTLEMENT SERVICE NOTIFICATION OF AEMO ASSESSMENT EVENT

#### Dear User

Notice of Disagreement for WEM TW 22 OCT 2023 is now in state AEMO ASSESSMENT.

This event was enacted by User of ABC on Mon, 7 Nov 2022 19:25.

Notice of Disagreemen due date is Sun, 1 Oct 2023.

For further information please log into the WEM PaSS or contact AEMO at wasettlements@aemo.com.au

This is an automated mail notification from the AEMO WEM PaSS.

#### Figure 44 AEMO response to a Notice of Disagreement

SUBMI	T 🛱								٩
Id	Submitted 🗸	Market	Period	Amount	Status	AE MO Documents	Due Date	Actions	
1	08/09/2021 20:05	NSTEM	Nov 2020	\$0.00	Completed	R	11/10/2021		$\checkmark$
				<	1 >				

## **6 Download Files**

To access the Download Files display, select Settlements > Download Files (see Figure 45).

The Download Files display allows users to download the following:

- PCS documents for RCM Settlements and WEMS Settlements for Invoices issued prior to 1 August 2021.
- PCS document for the IRCR calculation prior to Trading Day 1 October 2023.
- WEM Metering, Settlement and Prudential Calculation Formulation prior to Trading Day 1 October 2023.

#### Figure 45 Download Files menu

Home	Notifications	Energy Market	Reserve Capacity	Balancing	LFAS	Registration	Settlements	Reports	Configuration	Help	Logout
Home ≻ S	ettlements > Down	load Files					Prudential-Settler	ments			
							Download Files				
							Archived Portal				
							Archived Pruden	tial Reports			
	Download I	Files									
	pcs										

## 7 Archived Portal

This section applies to Invoices, including Adjustment Invoices, issued prior to 1 August 2021.

To access settlement information for Invoices issued prior to 1 August 2021, select **Settlements > Archived Portal** (see Figure 46 and Figure 47).

Use the following tabs to select the required settlement information:

- Invoices
- Statements
- PIRs
- IRCR Log

Use the drop-down menu to select one of the following settlement mechanisms:

- DSM
- IRCR
- NSTEM
- STEM

#### Figure 46 Archived Settlements Portal menu

Home	Notifications	Energy Market	Reserve Capacity	Balancing	LFAS	Registration	Settlements	GPS	Reports	Configuration	Help	Logout
Home > Se	ettlements > Prude	ntial-Settlementr					Prudential-Settlen	nents				
Home > 00	ettrements - Frage	inar-settemens					Download Files					
							Timeline					
							Archived Portal					
							Archived Prudent	tial Reports	5			

#### Figure 47 Archived Settlements Portal display

									8	stindes are encryption and an
Invoices Statements PIRs	RCR Logs									
Invoices Statements Pirts										
Market NSTEM	Invoice Date	e Date 🔘 Invoice	Number From: 01-02-2019	τα:	28-02-2019	Adjustment.	- ALL - (*	Filter		
and the second s	Invoice Date O Trade	e Date 💮 Invoice Size	Number From: 01-02-2019 Description	Invoice Number	28-02-2019 v	Adjustment.	- ALL - ···	Filter		
Market NSTEM *	Invoice Date O Trade				L			Filter		

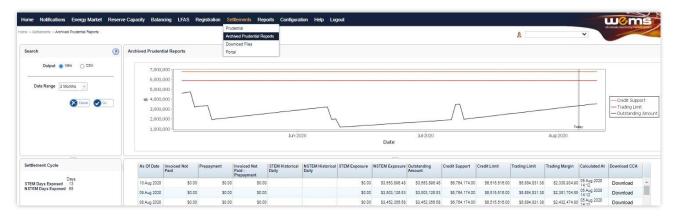
## 8 Archived Prudential Reports

This section applies to prudential information for Trading Days prior to 24 August 2020.

To access prudential information for Trading Days prior to 24 August 2020, select **Settlements >Archived Prudential Reports** (see Figure 48).

The Archived Prudential Reports display fields are described in Table 3.

#### Figure 48 Archived Prudential Reports display



#### Table 3 Archived Prudential Reports display field descriptions

Dashboard Item	Description
Search	Allows the output to be Viewed on screen or Downloaded for set Date Ranges (3, 6, 12 or 24 months)
Help 💿	Provides definitions for items in the Prudential Security Graph and Table
Settlement Cycle	Provides the current STEM Days Exposed and NSTEM Days Exposed
Prudential Security Graph	Displays the currently selected Participants Prudential Performance over the last 6 months
Prudential Security Table	Displays the currently selected Participants Prudential security information

## 9 APIs

AEMO uses a third-party Swagger platform to document the Prudential and Settlements APIs and share the information with Participants.

To utilise the APIs, a web certificate must be obtained from AEMO via email to <u>wa.operations@aemo.com.au</u>. Web certificates are issued by DigiCert and are replaced annually. Participants using web services should ensure their systems trust certificates issued by this authority.

#### Table 4Documentation for APIs

API Information	Environment	URL
Swagger	Production	https://wems.aemo.com.au/prudential/api/docs/
	Market Trial	https://wems-mkt.aemo.com.au/prudential/api/docs/
Hostnames	Production	https://wems.aemo.com.au
	Market Trial	https://wems-mkt.aemo.com.au

## A1. Glossary

Term	Definition
AEMO	Australian Electricity Market Operator
Formulation	WEM Metering, Settlement and Prudential Calculation Formulation
IRCR	Individual Reserve Capacity Requirement
MPA	Market Participant Administrator
MPI	Market Participant Interface
Participant	In the context of this document, Participant is used in general terms to mean any registered Rule Participant, the Economic Regulation Authority or the Coordinator of Energy, unless otherwise specified
RCM	Reserve Capacity Mechanism
RSA SecurID Token	Third party security token for performing two-factor authentication for a user to a network source
STEM	Short Term Energy Market
WEM	Wholesale Electricity Market
WEM PaSS	Wholesale Electricity Market Prudential and Settlement Service
WEM Rules	Wholesale Electricity Market Rules
WEMS	Wholesale Electricity Market Systems