Australian Wind Energy Forecasting System (AWEFS) and Australian Solar Energy Forecasting System (ASEFS)

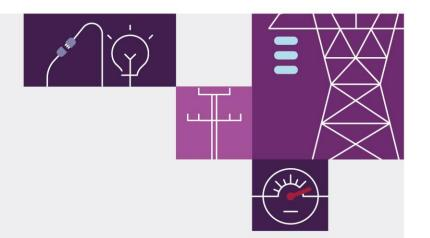
An overview of ASEFS and AWEFS design and usage for forecasting available capacity for semi-scheduled generators in the NEM.

August 2023









Important notice

Purpose

AEMO has prepared this document to provide information about the Australian Wind Energy Forecasting System (AWEFS) and Australian Solar Energy Forecasting System (ASEFS), as at the date of publication.

Disclaimer

This document or the information in it may be subsequently updated or amended. This document does not constitute legal or business advice, and should not be relied on as a substitute for obtaining detailed advice about the National Electricity Law, National Electricity Rules, or any other applicable laws, procedures or policies. AEMO has made every effort to ensure the quality of the information in this document but cannot guarantee its accuracy or completeness.

Accordingly, to the maximum extent permitted by law, AEMO and its officers, employees and consultants involved in the preparation of this document:

- make no representation or warranty, express or implied, as to the currency, accuracy, reliability or completeness of the information in this document; and
- are not liable (whether by reason of negligence or otherwise) for any statements or representations in this document, or any omissions from it, or for any use or reliance on the information in it.

Copyright

© 2023 Australian Energy Market Operator Limited. The material in this publication may be used in accordance with the copyright permissions on AEMO's website.

Version control

Version	Release date	Changes	
1	May 2016	Previous version (AWEFS only).	
2 19/9/2022 Included the Australian Solar Energy Forecasti inclusive of wind and solar where appropriate.		Included the Australian Solar Energy Forecasting System (ASEFS) and updated sections to be inclusive of wind and solar where appropriate.	
		Removed references to MTPASA.	
		Updated the document to reflect the National Electricity Amendment (Integrating Energy Storage Systems into the NEM) Rule 2021.	
		Updated template.	
3	20/12/2022	Updated section 4 and Appendix to incorporate features of the enhanced AWEFS/ASEFS dispatch model.	
4	07/08/2023	Inclusion of bid energy Max Avail for semi-scheduled generators.	

Contents

1	Introduction					
2	Overview					
3	Туре	es of forecasts	7			
4	Inpu	ts	8			
4.1	Stati	c data – Energy Conversion Model	8			
4.2	Dynamic data					
5	Outp	Outputs				
5.1	Туре	es of forecasts generated	12			
6	Usag	ge	13			
6.1	Sem	i-scheduled wind and solar generation forecasts	13			
6.2	Non-scheduled wind / solar generation forecasts					
7	Linkage between wind/solar generator SCADA, AWEFS/ASEFS and NEMDE					
7.1	Dispatch and 5-minute Pre-dispatch (5MPD)					
7.2	Pre-	dispatch and PASA processes	16			
8	Dispatch level and Semi-dispatch cap					
8.1	NEMDE and generator dispatch levels					
8.2	Semi-dispatch cap (SDC) and conditions for trigger					
A1.	AWEFS/ASEFS forecasts during abnormal conditions					
A1.1	Bad or failed quality SCADA					
A1.2	High	wind speed cut-out	20			
A1.3	Periods when AWEFS/ASEFS forecasts are suppressed					
A1.4	Perio	ods when a semi-scheduled generator is constrained off in Dispatch	ASA processes If Semi-dispatch cap ator dispatch levels (SDC) and conditions for trigger recasts during abnormal conditions y SCADA 19 att-out 20 EFS/ASEFS forecasts are suppressed mi-scheduled generator is constrained off in Dispatch 22 Apput for dispatch and 5MPD processes apputs for Pre-dispatch and Short term PASA forecasts 10			
Figu	Jre	S				
Figure	1	Inputs and output for dispatch and 5MPD processes	9			
Figure		Inputs and outputs for Pre-dispatch and Short term PASA forecasts	10			
Figure	3	Usage of non-scheduled wind/solar generation forecast in determining scheduled demand for Pre dispatch and ST PASA	14			
Figure	4	Linkage between wind/solar generator SCADA, AWEFS/ASEFS and NEMDE in				
	_	Dispatch and 5MPD	15			
Figure	5	Linkage between wind generator market systems inputs, weather forecasts, AWEFS/ASEFS and NEMDE in Pre-dispatch and PASA processes	16			

Glossary

In this document, a word or phrase in *this style* has the same meaning as given to that term in the National Electricity Rules.

In this document, capitalised words or phrases or acronyms have the meaning set out opposite those words, phrases, or acronyms in the table below.

Unless the context otherwise requires, this document will be interpreted in accordance with Schedule 2 of the *National Electricity Law*.

Term	Meaning		
5MPD	5-minute Pre-dispatch		
AWEFS	Australian Wind Energy Forecasting System		
ASEFS	Australian Solar Energy Forecasting System		
ECM	Energy conversion model		
EMMS	Electricity Market Management Systems		
EMS	Energy Management System		
ESOO	Electricity Statement of Opportunities		
FCST	Short for 'forecast' - AEMO's EMS calculated dispatch UIGF		
Max Avail	The maximum availability in the dispatch bid		
MW	Megawatts		
NEM	National Electricity Market		
NEMDE	NEM Dispatch Engine		
NER	National Electricity Rules		
NSP	Network Service Provider		
PASA	Projected Assessment of System Adequacy		
PD	Pre-dispatch		
POE	Probability of Exceedance		
SCADA	Supervisory Control and Data Acquisition		
SDC	Semi-dispatch Cap		
ST PASA	Short term Projected Assessment of System Adequacy		
TNSP	Transmission Network Service Provider		
UIGF	Unconstrained Intermittent Generation Forecast		

1 Introduction

The purpose of this document is to provide a high-level overview of the Australian Wind Energy Forecasting System (AWEFS) and Australian Solar Energy Forecasting System (ASEFS) design, detailing the inputs, outputs and their usage. The document also provides information about the linkage between generator Supervisory Control and Data Acquisition (SCADA), Australian Wind Energy Forecasting System (AWEFS), Australian Solar Energy Forecasting System (ASEFS) and NEM Dispatch Engine (NEMDE), and how NEMDE generates dispatch instructions (dispatch level and semi-dispatch cap) for semi-scheduled generators using AWEFS and ASEFS forecasts.

The intended audience for this document is anyone interested in gaining an understanding of AWEFS or ASEFS.

2 Overview

Under National Electricity Rules (NER) Clause 3.7B, AEMO is required to prepare forecasts of the available capacity of semi-scheduled generating units, in order to schedule sufficient generation in the Dispatch process. AEMO is also required to prepare Unconstrained Intermittent Generation Forecasts (UIGF)¹ to be used in Projected Assessment of System Adequacy (PASA) processes (NER Rule Clause 3.7.1 (c) (2)) for reserve assessment purposes. In order to meet these requirements, the Australian Wind Energy Forecasting System (AWEFS) and Australian Solar Energy Forecasting System (ASEFS) produces wind or solar generation forecasts for all semi-scheduled wind and solar generating units in the NEM. AWEFS and ASEFS also produce wind and solar generating units (>=30MW) in the NEM, respectively. In addition, AWEFS and ASEFS also produce generation forecasts for non-scheduled wind and solar generating units (<30MW) required to be modelled in network constraints (due to power system security reasons).

¹ Unconstrained Intermittent Generation Forecasts (UIGF) is the forecast generation output of individual semi-scheduled generating units (wind/solar farms) without considering network limitations modelled in AEMO constraints, economical decisions or the dispatch optimisation process.

3 Types of forecasts

AWEFS and ASEFS generate forecasts for the Dispatch, 5MPD, Pre-Dispatch, and Short term PASA processes. The horizon (period up to which forecasts are generated), frequency (how often forecasts are generated) and resolution (period for which the forecast applies) of the forecasts for each process are provided in Table 1.

Table 1 Forecast horizons, frequency of updates and resolution

	Horizon	Frequency of updates	Resolution
Dispatch	5 min	5 min	5 min
5MPD	2 hours	5 min	5 min
Pre-dispatch	Up to 40 hours	30 min	30 min
Short term PASA	8 days	30 min	30 min

4 Inputs

There are two sets of inputs that are used for generating forecasts in AWEFS and ASEFS.

- A set of static data related to the technical specifications of the wind/solar generator (from the Energy Conversion Model²), in order to develop the forecasting models for different types of wind/solar generators.
- 2. A set of dynamic data, consisting of real-time measurements (through SCADA) and numerical weather predictions, are used in the forecasting models to generate the forecasts for the different timeframes.

4.1 Static data – Energy Conversion Model

New semi-scheduled generators connecting to the NEM, and some intermittent non-scheduled generators (where network conditions require it), are required to submit an Energy Conversion Model (ECM) consisting of the wind/solar generator details and attributes of the individual clusters. Due to the different locational parameters and wind turbine / solar farm technologies associated with different wind/solar generators, it is necessary to develop forecasting models specific to each generator. The static data provided as part of the ECM assists in choosing and developing the forecasting models for each wind/solar generator.

4.2 Dynamic data

The dynamic data that are used in generating the forecasts vary based on the processes (or timeframes). The inputs for each process are listed below.

4.2.1 Dispatch and 5-minute pre-dispatch (5MPD)

The forecasts in the Dispatch and 5-minute Pre-dispatch processes (5MPD) depend on real-time measurements (SCADA³). Figure 1 below summarises the various SCADA inputs that are needed to generate the forecasts in the Dispatch and 5MPD processes.

² The Energy Conversion Model Guidelines spreadsheet can be found at: http://www.aemo.com.au/Electricity/National-Electricity-Market-NEM/Planning-and-forecasting/Solar-and-wind-energy-forecasting

³ A guide to SCADA data requirements for AWEFS and ASEFS can be found at: https://aemo.com.au/-/media/files/electricity/nem/security_and_reliability/dispatch/policy_and_process/guide-to-data-requirements-for-awefs-and-asefs.pdf

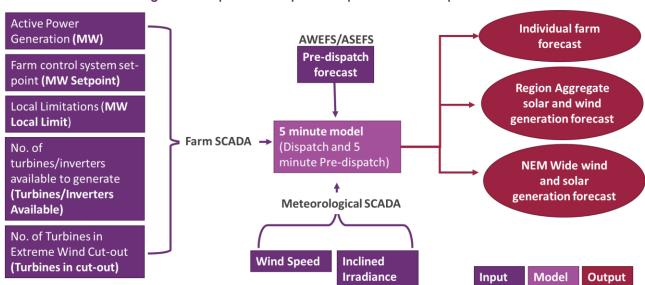


Figure 1 Inputs and output for dispatch and 5MPD processes

AWEFS and ASEFS compute a UIGF for the dispatch timeframe (5 minutes ahead) to ST-PASA timeframe (7 days ahead). These are forecasts of the available capacity of generation without considering network limitations modelled in AEMO constraints, economical decisions or the dispatch optimisation process. The process used for the 5-minute dispatch timeframe is described in detail below.

For non-scheduled farms, the AWEFS/ASEFS forecast is not used in the dispatch process – instead a persistence level is assumed.

For semi-scheduled wind and solar farms in the dispatch timeframe, AWEFS and ASEFS compute the 5-minute dispatch UIGF as follows:

- SCADA data (live feed from wind/solar farm) is captured each 5 minutes at approximately 30 seconds
 prior to the beginning of the dispatch interval. This SCADA includes MW generation, wind speed / global
 inclined irradiance, turbines / inverters available, control system set point, local limit and other signals as
 specified in the ECM.
- 2. AWEFS/ASEFS determines if the wind/solar farm's output is constrained. Factors which contribute to constrained detection include if the current dispatch interval is a semi-dispatch interval (i.e. the wind/solar farm is capped by NEMDE), or if the MW generation is close to the SCADA Control System Set Point (within 5% of the generating unit's nameplate rating), in addition to other checks being performed.
- 3. AWEFS/ASEFS will input the current MW generation into the UIGF calculation if the farm's output is not constrained. If the output is constrained as determined in step 2, AWEFS/ASEFS will input into the UIGF calculation a potential power based on the SCADA Wind Speed / Inclined Irradiance and SCADA Turbines / Inverters available, using a dynamically tuned power curve⁴. The higher of the current MW generation and the calculated potential power is used. Furthermore, ASEFS includes the application of a ramp logic in the UIGF calculation for solar farms during the morning and afternoon ramps.

Once sufficient unconstrained site-SCADA data is attained, wind farm power curves are updated daily and solar farm power curves are updated once every three months.

- 4. Steps 1-3 occur every five minutes. At approximately 4 minutes and 30 seconds into the current dispatch interval, AWEFS/ASEFS calculates a forecast for the end of the next dispatch interval (5 minutes and 30 seconds ahead).
- 5. The UIGF is then capped by the SCADA Local Limit signal, representing local MW limitations on the plant (e.g. transformer outages, limitations due to reactive plant outages, network outages not reflected in AEMO constraints, derating effects). The UIGF is also capped by the optional Turbines Extreme Wind Cut-out signal, where the cap is at (turbine rated capacity * (SCADA Turbines Available – SCADA Turbines Extreme Wind Cut-out).

Details of all the required SCADA can be found in the ECM guidelines⁵.

The Turbines/Inverters Available and Upper MW Limit information entered via AEMO's EMMS Markets Portal do not apply to the Dispatch timeframe however, it does apply indirectly to the 5-minute Pre-dispatch timeframe due to the Pre-dispatch forecast being used as an input to the 5-minute Pre-dispatch model. Local limitations on the plant are managed in the Dispatch and 5-minute Pre-dispatch timeframes using the SCADA Local Limit signal and the SCADA Turbines/Inverters Available signal, as well as the Upper MW Limit and Turbines/Inverters Available information (entered via AEMO's EMMS Market Portal) for the 5-minute Pre-dispatch timeframe.

4.2.2 Pre-dispatch and Short term PASA

Figure 2 below summarise the inputs required to generate the Pre-dispatch and Short term PASA forecasts.

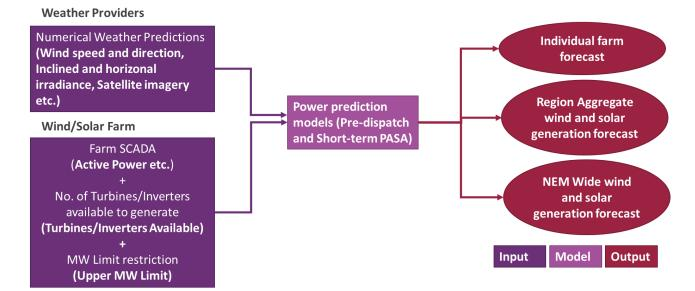


Figure 2 Inputs and outputs for Pre-dispatch and Short term PASA forecasts

The forecasts in the Pre-dispatch and Short term PASA timeframes are dependent on:

 Numerical Weather Predictions: AEMO has contracted with several commercial weather forecast providers, to provide weather predictions that are used to generate the Pre-dispatch and ST PASA wind

⁵ Energy conversion model Guidelines available at http://www.aemo.com.au/Electricity/National-Electricity-Market-NEM/Planning-and-forecasting/Solar-and-wind-energy-forecasting.

- generation forecasts. The weather prediction that has the most impact on these forecasts is Wind speed/Global Inclined Irradiance.
- No. of turbines/inverters available to generate (Turbines Available/Inverters Available): All wind and solar
 generators are required to provide information regarding the number of turbines/inverters available for
 generation in each cluster. Turbines/inverters are considered unavailable to operate when they are (but
 not limited to):
 - o Not yet built.
 - o Still being commissioned and not released for operation.
 - Out of service due to a forced or planned outage. For example, maintenance or distribution network outage not reflected in AEMO constraints.
 - Unable to generate due to unavailable connection network.

This information is used by AWEFS/ASEFS to determine the generation capability of the generator. The information is entered by wind/solar generator operators via AEMO's <u>EMMS Markets Portal</u>⁶.

- MW Limit restriction (Upper MW Limit): All wind/solar generators (including non-scheduled intermittent generators with an ECM) are also required to provide information regarding generation (MW) restrictions affecting the wind/solar generator. The restrictions could be limitations within the generator itself, which may prevent the generator from generating above a certain limit. Non-scheduled generators may request AEMO to enter limitations on their behalf due to TNSP outages. This information is used by AWEFS/ASEFS to determine the generation capability of the wind/solar generator.
- The Turbines/Inverters Available and Upper MW Limit entered via AEMO's EMMS Markets Portal do not apply to the Dispatch timeframe however, it does apply indirectly to the 5-minute Pre-dispatch timeframe due to the Pre-dispatch forecast being used as an input to the 5-minute Pre-dispatch model.

⁶ Refer to Intermittent Generation on the AEMO website, available at https://visualisations.aemo.com.au/aemo/web-help/Content/IntermittentGen/IntermittentGeneration.htm.

5 Outputs

5.1 Types of forecasts generated

The AWEFS/ASEFS system generates four different types of UIGF forecasts:

- Individual wind/solar generator forecasts: It generates wind/solar generation forecasts for all semischeduled and non-scheduled wind/solar generators individually (of registered capacity greater than or equal to 30 MW).
- NEM Wide forecast: It generates separate NEM Wide wind and NEM Wide solar generation forecast comprising of generation due to semi-scheduled and non-scheduled wind or solar generators across the NEM.
- Region forecasts: It generates forecasts on a regional basis for New South Wales (NSW), Queensland (QLD), Victoria (VIC), South Australia (SA) and Tasmania (TAS), separately for wind and solar. Similar to the NEM Wide wind/solar generation forecasts, the regional forecasts include semi-scheduled and non-scheduled wind or solar generation within each region.
- Uncertainty forecasts: In Pre-dispatch, and Short term PASA timeframes, AWEFS/ASEFS generates 10% Probability of Exceedance (POE) and 90% POE forecasts for the three types of forecasts listed above.

6 Usage

This section details how UIGF forecasts are used in the different processes.

6.1 Semi-scheduled wind and solar generation forecasts

• In Dispatch, 5MPD, Pre-dispatch and PASA processes, the UIGFs for individual semi-scheduled wind/solar generators are used in conjunction with the bid energy Maximum Availability (bid Max Avail) to calculate the available capacity. For semi-scheduled generators, the available capacity refers to the generation capability of a generator that is available for Dispatch, calculated as the lower of the UIGF and bid Max Avail, which also extends to 5MPD, Pre-dispatch and PASA processes. If bid Max Avail is less than the UIGF, a semi-dispatch cap (SDC) will be set for all intervals in the respective NEMDE process unless the energy target (TotalCleared) is greater than the UIGF⁷. For conventional generators, the available capacity for each unit is submitted by the participant through their bid Max Avail. The UIGF reflects the unit's technical capability (reflected in ECM SCADA signals and plant availability submitted in the EMMS Portal) whereas the bid Max Avail reflects commercial intentions.

6.2 Non-scheduled wind / solar generation forecasts

• In Pre-dispatch and Short term PASA processes, non-scheduled wind / solar generation forecasts are used in deriving the Scheduled Demand⁸ used for reserve assessment. The individual non-scheduled wind and solar generation forecasts in each region are deducted from the Operational Demand⁹ forecast generated by AEMO's Demand Forecasting System for the respective regions. The Scheduled Demand value thus produced is used in assessing generation and reserve availability in Pre-dispatch and Short term PASA processes. The Scheduled Demand value is also published to the market.

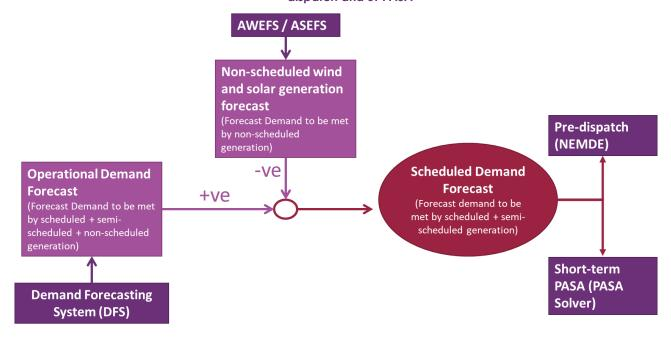
Figure 3 below provides a summary of the above process.

⁷ This can occur as a result of ramp rate limitations (technical or bid related).

⁸ Scheduled Demand in a region is demand that is met by local scheduled and semi-scheduled generation and by generation imports to the region. Scheduled Demand differs from the other key demands in that it excludes the demand met by all non-scheduled (wind and non-wind) generation and exempt generation, and includes the demand of local scheduled loads.

⁹ Operational Demand in a region is demand that is met by local scheduled generation, semi-scheduled generation and non-scheduled wind generation of aggregate capacity ≥ 30 MW (with some exceptions). This also includes generation imports to the region but excludes the demand of local scheduled loads. Further information can be found at https://www.aemo.com.au/-/media/Files/Electricity/NEM/Security_and_Reliability/Dispatch/Policy_and_Process/Demand-terms-in-EMMS-Data-Model.pdf

Figure 3 Usage of non-scheduled wind/solar generation forecast in determining scheduled demand for Pre dispatch and ST PASA

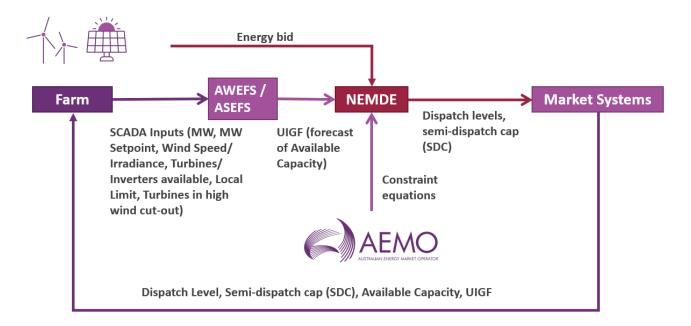


7 Linkage between wind/solar generator SCADA, AWEFS/ASEFS and NEMDE

7.1 Dispatch and 5-minute Pre-dispatch (5MPD)

The linkage between wind/solar generator SCADA, AWEFS/ASEFS and NEMDE in dispatch and 5MPD is summarised in Figure 4 below.

Figure 4 Linkage between wind/solar generator SCADA, AWEFS/ASEFS and NEMDE in Dispatch and 5MPD



The relevant ECM SCADA inputs from each wind and solar generator feed into the AWEFS/ASEFS system, to generate the UIGF for Dispatch or 5MPD. The UIGF represents the forecast of available capacity of the generator for the 5-minute dispatch interval. The UIGF is then compared to the Max Avail bid where the lower of the two is used in NEMDE (as the available capacity), where network constraints and price bids submitted by each generator are taken into consideration, for determining dispatch levels and SDC for the dispatch interval. Generators receive the dispatch instruction (comprising the dispatch level (in MW) and SDC (0/1)) and UIGF via AEMO's Market Systems Interface. Generators respond to the dispatch instruction by linearly capping their output¹⁰ at the dispatch level when the SDC (= 1) is applied. When the SDC is not applied (= 0), semi-scheduled generators are permitted to generate at their available resource however, the

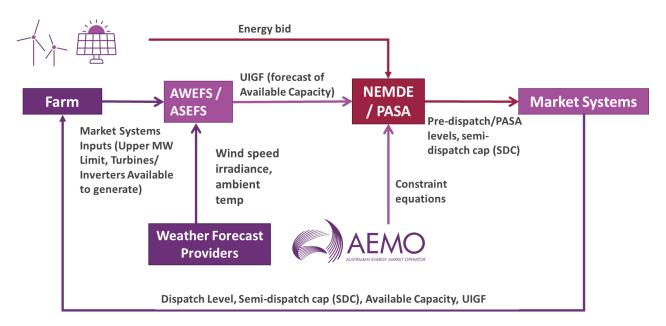
¹⁰ Ramping requirements can be found at: https://www.aemo.com.au/-
/media/files/electricity/nem/security_and_reliability/power_system_ops/procedures/so_op_3705-dispatch.pdf.

unit must linearly ramp to its dispatch target if limited by a local limit. Note, a SDC is applied when the Max Avail bid is less than the UIGF unless the energy target (TotalCleared) is greater than the UIGF.

7.2 Pre-dispatch and PASA processes

The linkage between generator market systems inputs, weather predictions from weather forecast providers, AWEFS, ASEFS and NEMDE in Pre-dispatch and PASA is shown in Figure 5 below.

Figure 5 Linkage between wind generator market systems inputs, weather forecasts, AWEFS/ASEFS and NEMDE in Pre-dispatch and PASA processes



The market systems inputs (Upper MW Limit, Turbines/Inverters Available to generate) submitted by each wind/solar generator via the EMMS Markets Portal feed into the AWEFS/ASEFS system, to generate the UIGF (forecast of available capacity) for the Pre-dispatch, and Short term PASA processes. The UIGF is then compared to the bid Max Avail where the lower of the two is used in NEMDE (as the available capacity), where network constraints and price bids submitted by each wind/solar generator are taken into consideration, for determining the dispatch levels for the Pre-dispatch, and PASA processes.

8 Dispatch level and Semi-dispatch cap

This section provides an overview of how NEMDE determines dispatch levels for semi-scheduled wind and solar generators in the Dispatch, 5MPD and Pre-dispatch processes, based on the UIGF produced by AWEFS and ASEFS.

8.1 NEMDE and generator dispatch levels

NEMDE uses price bids, available capacity information and constraint equations (which represent limitations on the network) to determine dispatch levels for generators. Both scheduled and semi-scheduled generators submit both price and Max Avail bids to NEMDE, where the bid Max Avail is taken as the available capacity for scheduled generators. However, for semi-scheduled generators, the lower of the bid Max Avail and UIGF (forecast of available capacity determined by AWEFS and ASEFS) is used as the available capacity. The price bids (submitted by the generator), available capacity (min(UIGF, bid Max Avail)) and constraint equations (formulated by AEMO) feed into NEMDE, where intermittent generators are treated similar to conventional generators. Based on the inputs, NEMDE generates dispatch levels for semi-scheduled generators in Dispatch, 5MPD and Pre-dispatch processes. Semi-scheduled generators are only required to follow the dispatch levels when the SDC is applied (=1) otherwise they are permitted to generate at their available energy resource.

Similarly, in the PASA process, the PASA availability for semi-scheduled generators is taken as the lower of the UIGF (determined by AWEFS and ASEFS) and the bid Max Avail. PASA solver determines targets (after consideration of network limitations) for semi-scheduled generators based on the PASA availability (min(UIGF, bid Max Avail)).

8.2 Semi-dispatch cap (SDC) and conditions for trigger

In the Dispatch process, semi-scheduled generators are required to follow the dispatch levels generated by NEMDE only when the SDC is applied (=1). When the semi-dispatch cap applies for a particular DI, semi-scheduled generators are required to generate at or below the dispatch level generated for that DI, ensuring to linearly ramp towards their dispatch level, subject to energy resource availability. At times when the SDC is not applied, semi-scheduled generators are free to generate at their available energy resource however, the unit must linearly ramp to its dispatch target if limited by a local limit.

The conditions that trigger NEMDE to apply a SDC are listed below:

- 1. If the dispatch level determined by NEMDE is less than the UIGF, then the SDC is set to 1 (normally 0). This could occur when there are:
 - Network limitations that require the generator to generate less than its capability.
 - inter-regional limitations.

 Price bid or market-related limitations including ramp rate, fixed loading level, non-dispatch of uneconomic price bands, marginal dispatch of economic price bands or Bid Max Avail¹¹.

OR

2. If the dispatch level determined by NEMDE is equal to the UIGF, but a generic constraint would be violated if the generator's generation were to exceed the dispatch level for that DI, then the SDC is set to 1.

A1 details how AWEFS and ASEFS generates forecasts during abnormal conditions such as periods when:

- Bad/failed quality SCADA is input from the semi-scheduled generator.
- High wind speed conditions exceed the cut-out speed of wind turbines.
- AWEFS/ASEFS forecasts are suppressed and;
- Semi-scheduled generators are constrained off

In addition, the NEM Operational Forecasting and Dispatch Handbook for wind and solar generators document¹² provides further guidance of the key requirements of semi-scheduled generators and some non-scheduled intermittent generators for forecasting and dispatch in the NEM.

¹¹ A SDC is applied when the Max Avail bid is less than the UIGF unless the energy target (TotalCleared) is greater than the UIGF.

¹² Found at: https://aemo.com.au/-/media/files/electricity/nem/security_and_reliability/dispatch/policy_and_process/nem-operational-forecasting-and-dispatch-handbook-for-wind-and-solar-generators.pdf.

A1. AWEFS/ASEFS forecasts during abnormal conditions

The purpose of this section is to provide an understanding on how AWEFS and ASEFS generates forecasts during certain abnormal conditions.

A1.1 Bad or failed quality SCADA

Bad or failed quality SCADA, which includes stuck 'good' quality data, has the potential to impact the accuracy of the dispatch UIGF which can lead to the semi-scheduled generator being over- or under-dispatched. If participants fail to manage this, it can result in higher 'causer pays' factors for the participant's portfolio, which can potentially have a significant financial impact on the participant¹³.

During periods of bad or failed quality SCADA Active Power generation (MW) from semi-scheduled generators, the AWEFS and ASEFS systems will rely on SCADA Wind Speed/Inclined Irradiance and SCADA Turbines/Inverters Available to determine the dispatch UIGF forecast.

If SCADA Control Set-Point is bad or failed quality, AWEFS/ASEFS is unable to determine if the semi-scheduled generator is self-constraining output due to a local limit thus, the dispatch UIGF is based on the generator's active power output which leads to under-forecasting output and hence, under-dispatching the generator.

If SCADA Local Limit is bad or failed quality, AWEFS/ASEFS will ignore this parameter which can lead to over-forecasting output and over-dispatching the semi-scheduled generator if local limitation(s) are actually applying during this period.

If SCADA Turbines/Inverters Available is bad or failed quality, AWEFS/ASEFS assumes all Turbines/Inverters in the cluster are available which can lead to over-forecasting output and thus, generator being over-dispatched if not all turbines/inverters are available. In addition, if SCADA Turbines in High-wind Cut-out (if available) is bad or failed quality, AWEFS will ignore this parameter which can lead to over-forecasting output if turbines at the wind farm are experiencing high-wind cut-out.

If SCADA farm-level Wind Speed/Cluster-level Inclined Irradiance is bad or failed quality and SDC is active (=1), AWEFS/ASEFS ignores these inputs and relies on the farm's active power output to produce the forecast which can lead to under-forecasting output and hence, under-dispatching the generator. However, for solar farms with more than one cluster, the bad/failed quality cluster SCADA Inclined Irradiance signal will be ignored and instead, ASEFS will rely on the remaining 'good' quality cluster-level SCADA Inclined Irradiance signals by taking an average of these readings to produce the dispatch UIGF during semi-dispatch or constrained off intervals.

¹³ Information on the calculation of causer pays factors and AEMO's Regulation FCAS Contribution Factor Procedure available at: https://www.aemo.com.au/energy-systems/electricity/national-electricity-market-nem/system-operations/ancillary-services/ancillary-services-causer-pays-contribution-factors.

A1.2 High wind speed cut-out

During periods when the wind speed increases above the cut-out speed¹⁴ (as specified by the wind generator in the ECM), the forecasts generated by AWEFS are designed to reflect the reduced generation due to turbine cut-out (turbines that are automatically stopped or cut-out from generating), however the accuracy of the AWEFS forecasts may be reduced due to the difficulty in predicting high-wind-speed cut-out.

The optional SCADA Turbines Extreme Wind Cut-out signal provides additional information to AWEFS that will improve the accuracy of dispatch forecasts where high-wind-speed cut-out is occurring.

A1.3 Periods when AWEFS/ASEFS forecasts are suppressed

There are certain instances when AEMO may suppress the dispatch forecasts that are generated by AWEFS and ASEFS. These include:

- Early stages of commissioning for a new semi-scheduled generator: For newly commissioning semi-scheduled generators, the forecasting models in AWEFS and ASEFS require tuning and development, for which sufficient amount of active power generation (MW), turbine/inverter availability and wind speed/irradiance data needs to be accumulated. To allow sufficient time to build enough history, AEMO has the functionality to suppress the dispatch UIGF generated by AWEFS and ASEFS during this period. When the dispatch forecasts are suppressed, they are replaced with the FCST analog which is a start-up dispatch forecast model implemented in AEMO's EMS. The FCST uses real-time SCADA data inputs (Turbines/Inverters Available, Wind Speed/Inclined Irradiance, Local Limit) and static ECM information (Turbine/Inverter capacity, wind/solar power conversion curve) to create the dispatch UIGF. If any of the FCST inputs are bad quality, the dispatch UIGF is replaced with the SCADA Active Power generation (MW) (initialMW) from the semi-scheduled generator, in NEMDE, to calculate the dispatch level for the next DI.
 - The Pre-dispatch/ST PASA forecasting models are typically developed prior to the semi-scheduled generator's registration effective date which results in the Pre-dispatch/ST PASA UIGF from AWEFS and ASEFS being available from the registration effective date.
 - The dispatch/5MPD forecasting models are developed after the registration effective date, once sufficient operational data is available; SCADA data is 'good' quality, reliable and reflective of actual conditions; and the availability information in the EMMS Markets Portal is updated to reflect actual availability as shown via the equivalent SCADA signals.
 - AEMO will review and re-tune the AWEFS/ASEFS forecasting models of all new wind and solar farms after a period of operation has passed and a sufficient number of model input unconstrained data samples have been accumulated. This review and re-tuning could take place any time from a few weeks to a few months after registration, depending on the quality of input data, the range of input conditions observed, and how often output was constrained.

¹⁴ Minimum speed at which turbines are stopped to avoid damage to the rotor blades.

Further information on the AWEFS/ASEFS model development process can be found in the NEM
 Operational Forecasting and Dispatch Handbook for Wind and Solar generators document¹⁵.

Periods when forecasts are seen to be grossly inaccurate: If the forecasts generated by AWEFS and ASEFS is seen to be inaccurate and a risk to system security, AEMO may suppress the forecast(s) which will revert to active power (initialMW) for dispatch timeframe and Pre-dispatch timeframe (unless AEMO inputs a forecast override), and 0MW for Short-term PASA timeframe (unless AEMO inputs a forecast override). AEMO will unsuppress the forecast(s) from AWEFS and ASEFS only at a stage when there is sufficient confidence in the quality of the forecasts.

AWEFS and ASEFS will self-suppress the dispatch UIGF if both SCADA MW and SCADA Elements (Turbines/Inverters) Available are bad quality resulting in NEMDE using the initialMW from the previous dispatch interval as the UIGF for the next interval.

¹⁵ Found at: https://aemo.com.au/-/media/files/electricity/nem/security_and_reliability/dispatch/policy_and_process/nem-operational-forecasting-and-dispatch-handbook-for-wind-and-solar-generators.pdf.

A1.4 Periods when a semi-scheduled generator is constrained off in Dispatch

During periods when a semi-scheduled generator output is restricted or constrained off due to market-related dispatch outcomes, network limitations or local generator restrictions, the forecasts generated by AWEFS and ASEFS do not reflect the semi-scheduled generator's active power (MW) output resulting from the limitations. The forecasts during such periods reflect the generation capability of the semi-scheduled generator in the absence of the external limitations. This is because NER Rule Clause 3.7B requires AEMO to prepare 'Unconstrained' forecasts at all times. The unconstrained forecasts, generated during periods when a semi-scheduled generator is constrained off, are dependent on the generator's SCADA wind speed/irradiance, SCADA number of turbines/inverters available to generate, the SCADA control system setpoint (MW Setpoint), the SCADA Local Limit, and the power conversion curve assigned to that semi-scheduled generator.

A1.4.1 A4.1 Mode of operation for generator SCADA Control System Setpoint (MW Setpoint) signal and SCADA Local Limit signal

The generator's SCADA control system setpoint (MW Setpoint) signal provides AWEFS and ASEFS with an indication on whether the generator's output is being limited, and does not reflect the unconstrained output possible given the wind/irradiance conditions. AWEFS and ASEFS uses this to determine how to calculate the dispatch UIGF and also to select which samples to use in tuning its forecasting models.

As described in the ECM Guidelines, the MW Setpoint SCADA should operate as listed below:

- During periods of normal operation (when generator output is not constrained off), the MW Setpoint should reflect a value above the generator's registered capacity (but below 250% of it)¹⁶.
- During periods when the generator is constrained off (e.g. due to a SDC or local limit), the MW Setpoint should reflect the setpoint applied in the generator's control system to limit (down regulate) its output.
 - If the generator is constrained off due to a local limitation, the SCADA Local Limit should also reflect the MW set-point applied in the generator's control system (including other local limitations if applicable) to ensure the dispatch UIGF is limited to the MW set-point level, otherwise AWEFS/ASEFS could potentially over-forecast generator output.
 - If the generator is constrained off due to a SDC, only the MW set-point (not SCADA Local Limit) should reflect the semi-dispatch level issued by AEMO to ensure AEMO's compliance with NER3.7B in producing an 'unconstrained' forecast. In addition, this will also prevent the generator from being constrained off more than required, to at or below the level required by AEMO. During such periods, the MW Setpoint could be the same as the dispatch level generated by NEMDE (if the wind generator intends to generate at the level required by AEMO) or wind generator's own setpoint values (if the wind generator intends to generate at a level lesser than the level required by NEMDE).

¹⁶ If the generator's registered capacity is greater than its Maximum Capacity (defined in the Generator Performance Standard), the MW Setpoint should be set to no higher than the Maximum Capacity.