

### FRC B2B PROCESS FLOWS

# FOR THE SA AND WA GAS RETAIL MARKETS

VERSION:

3.7

EFFECTIVE DATE:

30 April 2021



#### **VERSION RELEASE HISTORY**

Version	Date	Author(s)	Changes and comments				
0.1	30/9/03	C.Madden	Initial release				
0.2	16/10/03	C.Madden	Working copy for Workshop				
0.3	22/10/03	C.Madden	Update from Workshop 17/10/03				
0.4	30/10/03	C.Madden	Update from Workshop 27/10/03				
1.0			Minor updates				
2.0	31/10/03	C.Madden	Updates as per Envestra and Alinta feedback				
2.1	26/11/03	C.Madden	Updates from Workshop 21/11/03. Pending the addition a further three flows when approved.				
2.2/9	19/01/04	B.Eaves	Corrections to introduction and addition of REQ6B and REQ8				
3.0	1/3/04	B. Eaves	Addition of MIRN 1.1 – New Connection – I&C Service Connection SA Part 1 and Part 2. Modifications to Service Order flows in relation to interval meters.				
3.1	27/4/04	B. Eaves	<ul> <li>MR9A – GIP transaction number corrected. Details of Meter Data Notification corrected and separated for SA and WA.</li> <li>MR9B – Service Order Completion Response from Step 4 removed. Note added to indicate that notification to the user is via MDN.</li> <li>MR11A – Meter Date Notification Read Reason Code corrected.</li> <li>REQ7 – Additional decision point of 'Able to cancel Service Order added together with steps 2 and 3.</li> <li>REQ8 – Wording changed from 'deemed' to 'implied'</li> <li>MR7A – New flow added.</li> </ul>				
3.2	1/6/05	REMCo	Update to reflect changes incorporated in V5.0 of RMR.				
3.3	15/08/11	Z. Gemmell	Generic documentation changes, including the addition of a preamble for the document to be applicable in the SA and WA gas retail markets.				
3.4	1/07/14	T. Sheridan	Updated to reflect the out workings of IN017/13 – Amended relevant Service Order sections. SA only changes.				
3.5	31/10/16	C Sambaoa (CGI) and D. McGowan (AEMO)	Update for transition to AEMO				
3.6	10/02/20	N Datar	Update for IN006/17 Change procedure reference to new harmonised RMP				
3.7	30/04/2021	N Datar	Update for IN005/18 Add new diagram for Meter Not on Premises				



#### **CONTENTS**

1.	INTRODUCTION	5
2.	DATABASES	7
Proce	ess Flow: DB1: Requested DB updates	8
2.1.	Process Flow: DB2: Street Suburb Table Update	9
3.1.	MIRN	10
3.1.	Process Flow: MIRN1: New Connection - Service Connection (SA)	11
3.2.	Process Flow: MIRN1.1: Connection Request/Shipper – No Retailer (SA - Part 1)	12
3.3.	Process Flow: MIRN1.1: Connection Request/Shipper – Retailer Assigned (SA - Part 2)	13
3.4.	Process Flow: MIRN3: New Connection (WA)	14
3.5.	Process Flow: MIRN 4A: Standing data request/MIRN discovery by MIRN	15
3.6.	Process Flow: MIRN 4B: MIRN Discovery by Address	16
4.2.	METER READ	17
4.1.	Process Flow: MR1: Meter Reads - Failure of a complete route	18
4.2.	Process Flow: MR2: Request for change to Meter Reading Schedule	19
4.3.	Process Flow: MR3: Request for historical data	20
4.4.	Process Flow: MR4A: Special meter reading response (basic meters only)	21
4.5.	Process Flow: MR4B: Deemed meter reading (basic meters only)	22
4.6.	Process Flow: MR5: Account creation	23
4.7.	Process Flow: MR6: Annual Meter reading schedule	24
4.8.	Process Flow: MR7: Meter Site Access/Address Change from User (SA)	25
4.9.	Process Flow: MR8: Meter Site Access Change from NO	27
4.10.	Process Flow: MR10: Service recommissioning by request (WA)	28
4.11.	Process Flow: MR11C: Deregistration by request (WA)	29
4.12.	Process Flow: MR12: Upgrade from basic to interval meter (SA)	30
4.13.	Process Flow: MR12: Upgrade from basic to interval meter (WA)	31
4.14.	Process Flow: MR13: Generic Energy Flow	32
4.15.	Process Flow: MR13A: Meter Not on Premises	33
4.16.	Process Flow: MR14: Downgrade from Interval to Basic for Tariff D (SA)	34
5.3.	REQUESTS AND SERVICE ORDERS	35
5.1.	Process Flow: REQ1: Meter Data Verification	36
5.2.	Process Flow: REQ2: Missing data reads	37
5.3.	Process Flow: REQ3: Notification of Mains/Service	38
5.4.	Process Flow: REQ4: Notification of Data Change	39
5.5.	Process Flow: REQ5A: Service Orders General (detailed) WA	40
5.6.	Process Flow: REQ5B: Service Orders General (SA - simplified)	41
5.7.	Process Flow: REQ5B: Service Orders General (WA - simplified)	42
5.8.	REQ5B: Det: Service Orders Transaction Table (SA)	43
5.9.	Process Flow: REQ6: DB initiated Service Orders (SA)	44
5.10.	Process Flow: REQ6B: DB varied Service Orders WA	46



5.11.	Process Flow: REQ7: Retailer Initiated Service Orders Cancellation (SA)	47			
5.12.	Process Flow: REQ7: Service Orders Cancellation (WA)	48			
5.13.	Process Flow: REQ8: Implied service recommissioning and (following transfer withdrawal) an				
	implied service de-commissioning (SA)				
5.14.	Process Flow: REQ8: Implied service re-commissioning and (following transfer withdrawal) an				
	implied service de-commissioning (WA)	50			



#### 1. INTRODUCTION

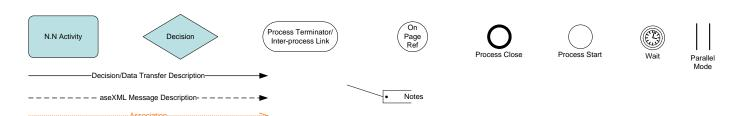
The Business-to-Business (B2B) process flow charts contained in this document have been developed and updated as a working aid to assist the implementation of the South Australia and Western Australia Gas Retail Markets (SA/WA markets). These diagrams use the 'swimming lane' style and show the business process flows between market participants. Whilst AEMO will maintain this document on an on going basis participants are requested to refer to the AEMO Specification Pack and relevant *RMP* for a detailed description of processes. Please advise AEMO should you find any inconsistencies in this document.

When reading and using this document, please note the following:

- 1. The process flow charts are designed to complement, but not replace, the following source documents:
- Retail Market Procedures,
- FRC B2B System Interface Definitions.

While reasonable effort has been made to ensure that these process flow charts are consistent with the *RMR* and the FRC B2B System Interface Definitions, there may be differences between the process flow charts and the source reference documents. If there is a difference, the *RMP* and the FRC B2B System Interface Definitions take precedence.

- 2. The process flow charts are not designed to aid the development of the B2M requirements for the SA/WA markets. The B2M process flows are provided separately.
- 3. The process flow charts are designed to aid, where possible, the identification of the necessary transactions between market participants. The following information is provided, where known:
  - Victorian Gas Market physical transaction name;
  - Victorian Gas Market logical transaction name (GIP)
  - Medium type eg aseXML, manual notice;
  - RMP.
- 4. The process steps within individual businesses are indicative only and do not necessarily identify all required process steps nor do they mandate the use of a particular process.
- 5. The drawing conventions used for these diagrams are as follows.



- 6. Flow arrows that cross "swim lanes" to connect to a start or end identifier are used to ease diagram production and do not indicate a transaction.
- 7. The document has been divided into logical components reflecting the RMP and System Interface Definition structures:
  - Data Base and MIRN
  - Meter Reading
  - Requests and service orders.
- 8. Related Documents. This document is provided as part of the Information Pack. This document should be read in conjunction with the documents contained within the AEMO Specification Pack as follows:



- Interface Control Document
- FRC B2B System Interface Definitions
- FRC B2M-B2B System Architecture
- FRC B2M-B2B System Specifications
- CSV Data Format Specification

Further detailed documents are provided for assistance and clarification in the Information Pack as follows:

- Business Specification
- Consolidated Transaction List
- B2M Process Flow and Sequence Diagrams
- Glossary of Terms.



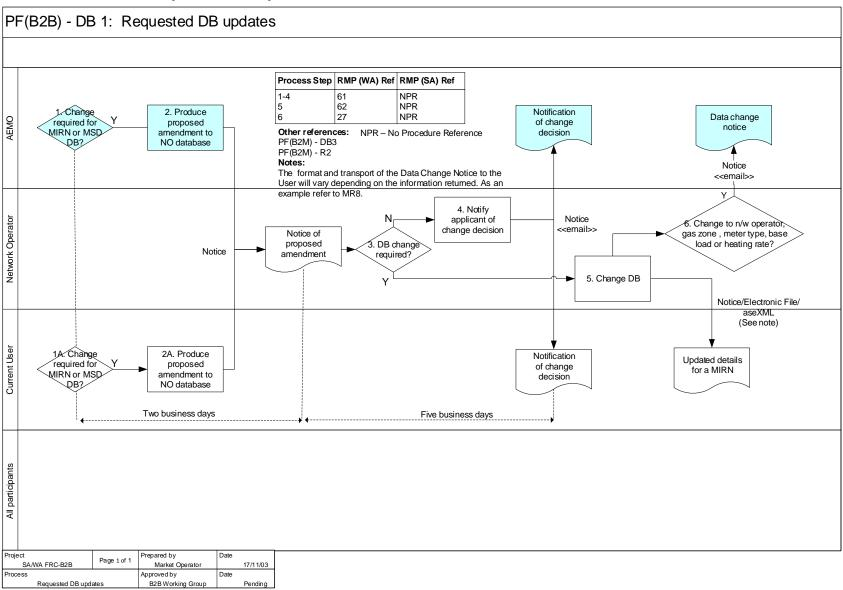
#### 2. DATABASES

### **Databases**

Page 7 of 50

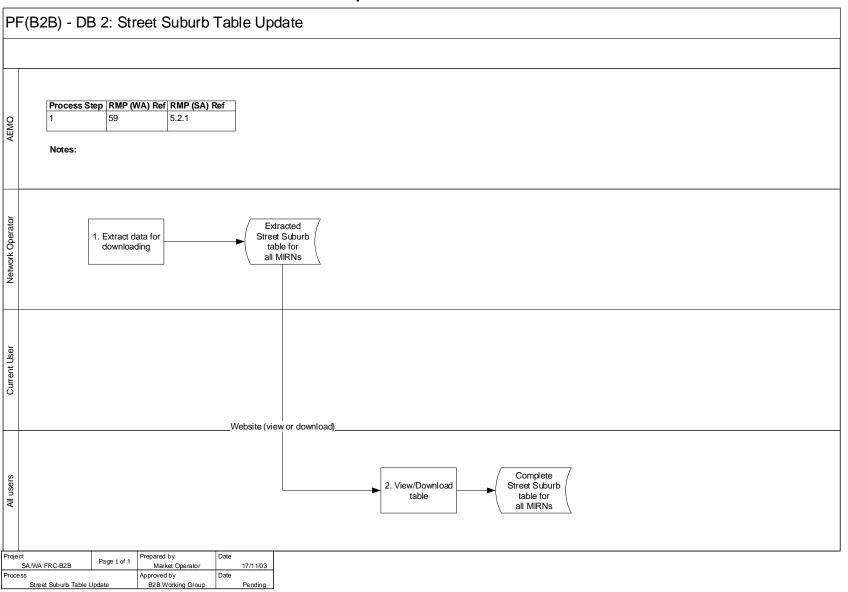


#### Process Flow: DB1: Requested DB updates





#### 2.1. Process Flow: DB2: Street Suburb Table Update



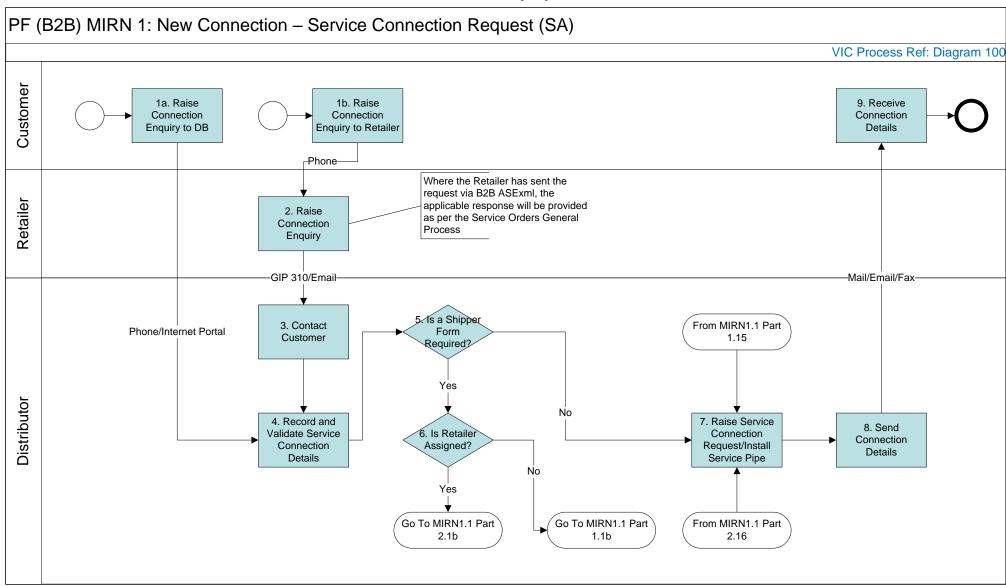


3.	1.	MIRN					

### **MIRN**

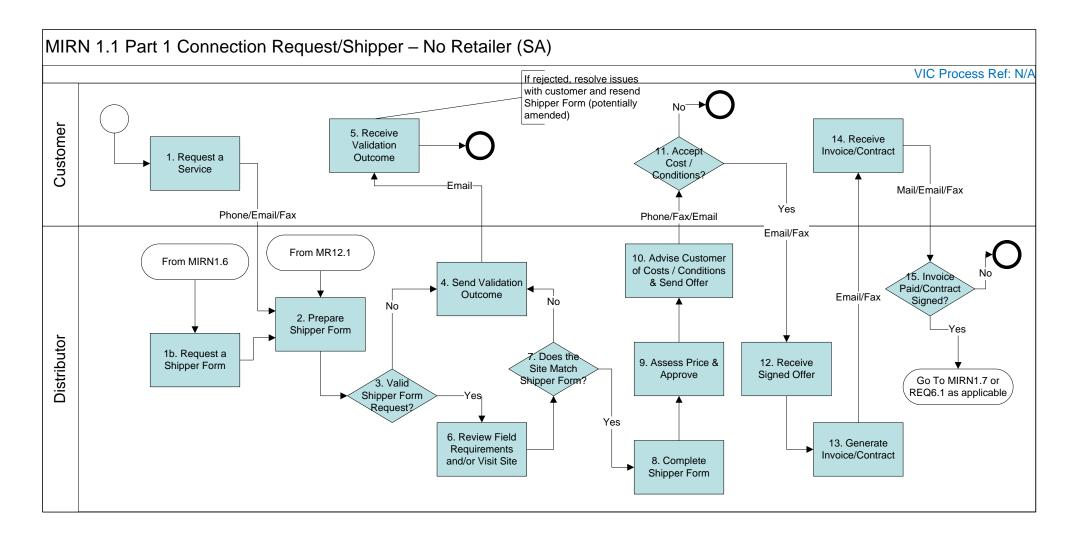


#### 3.1. Process Flow: MIRN1: New Connection - Service Connection (SA)



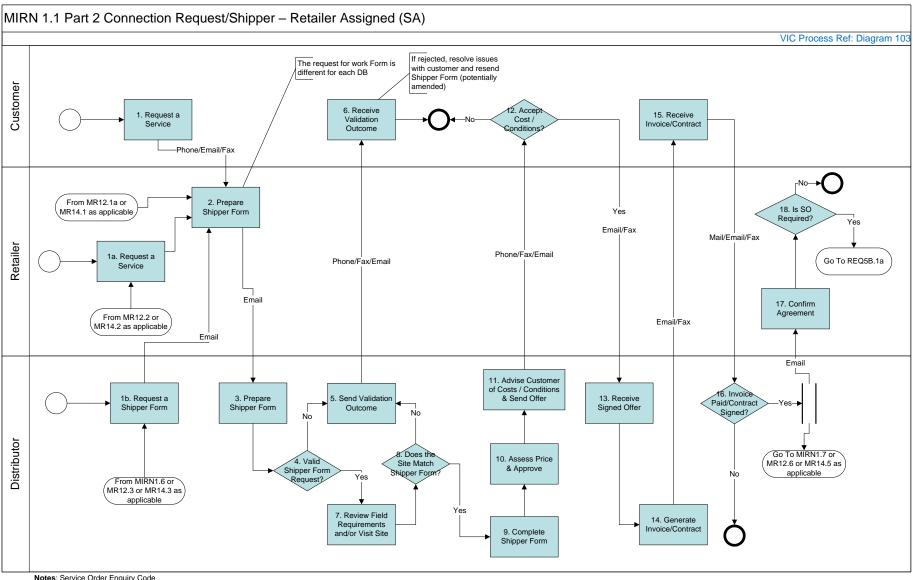


#### 3.2. Process Flow: MIRN1.1: Connection Request/Shipper – No Retailer (SA - Part 1)





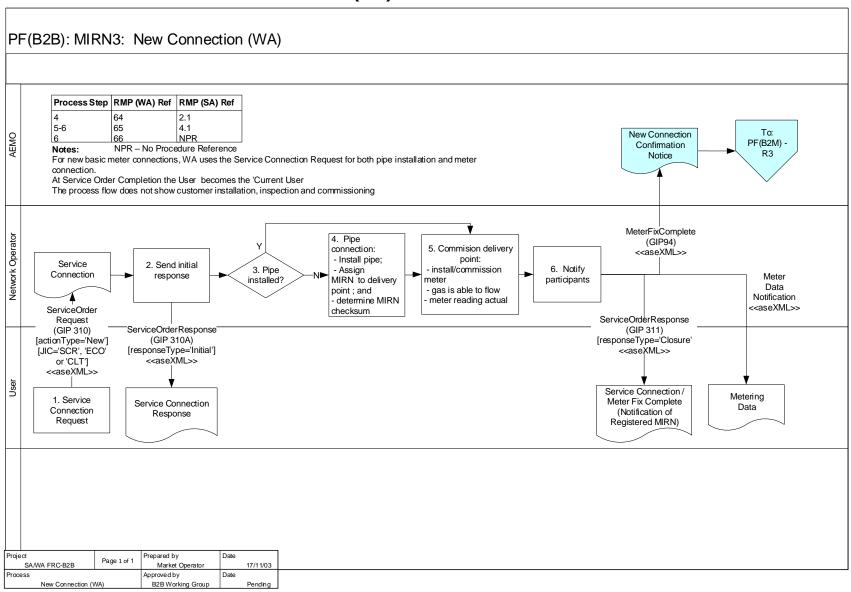
#### 3.3. Process Flow: MIRN1.1: Connection Request/Shipper – Retailer Assigned (SA - Part 2)



Notes: Service Order Enquiry Code MAP, MFX, MRT, RSR, SCR, UMS, USR

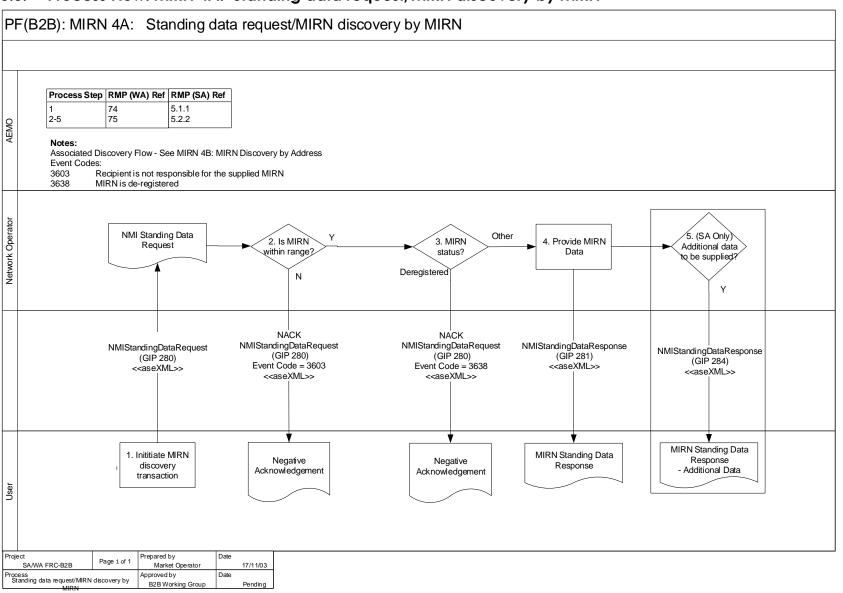


#### 3.4. Process Flow: MIRN3: New Connection (WA)



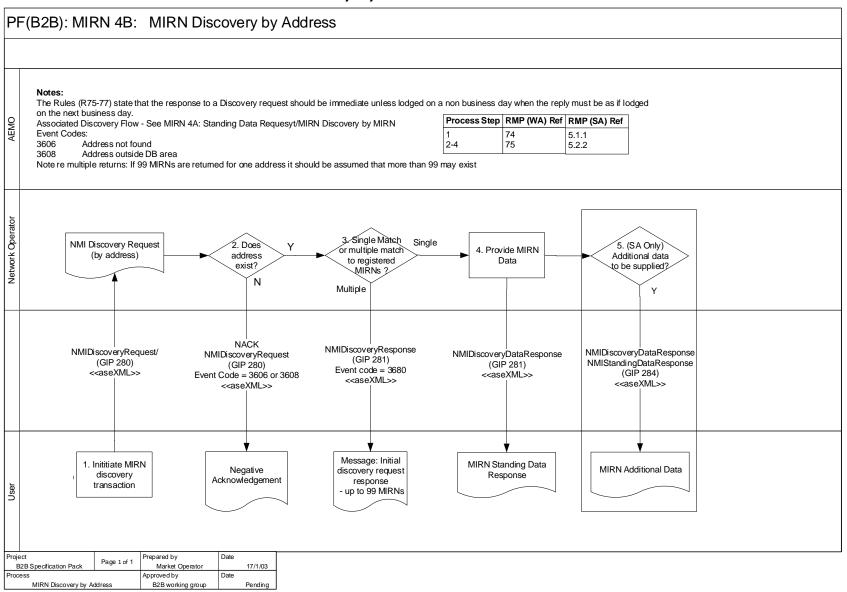


#### 3.5. Process Flow: MIRN 4A: Standing data request/MIRN discovery by MIRN





#### 3.6. Process Flow: MIRN 4B: MIRN Discovery by Address



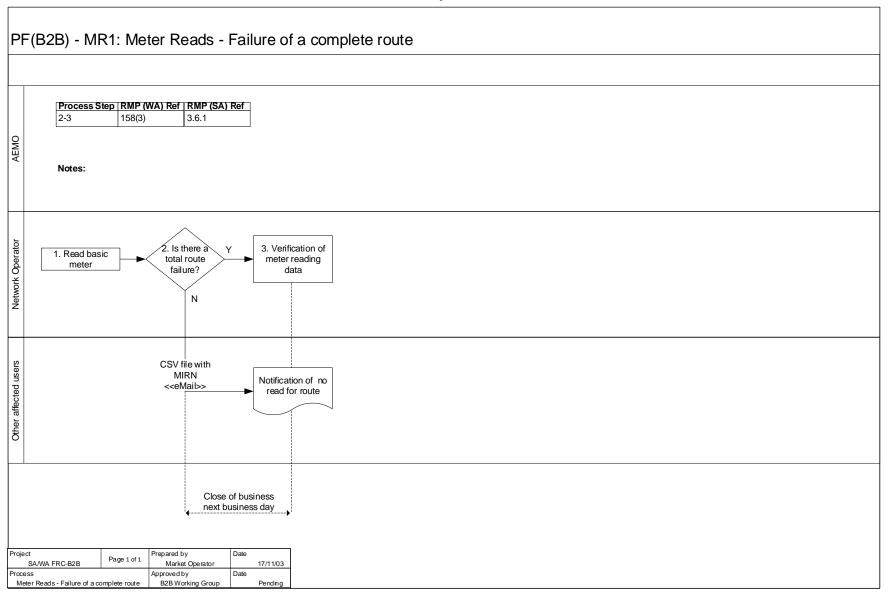


#### 4. 2. METER READ

### Meter Read

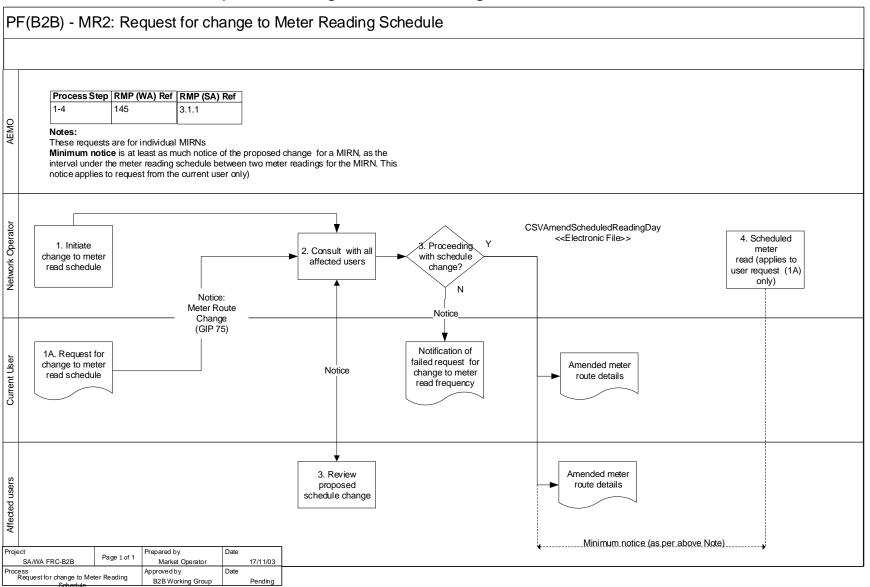


#### 4.1. Process Flow: MR1: Meter Reads - Failure of a complete route



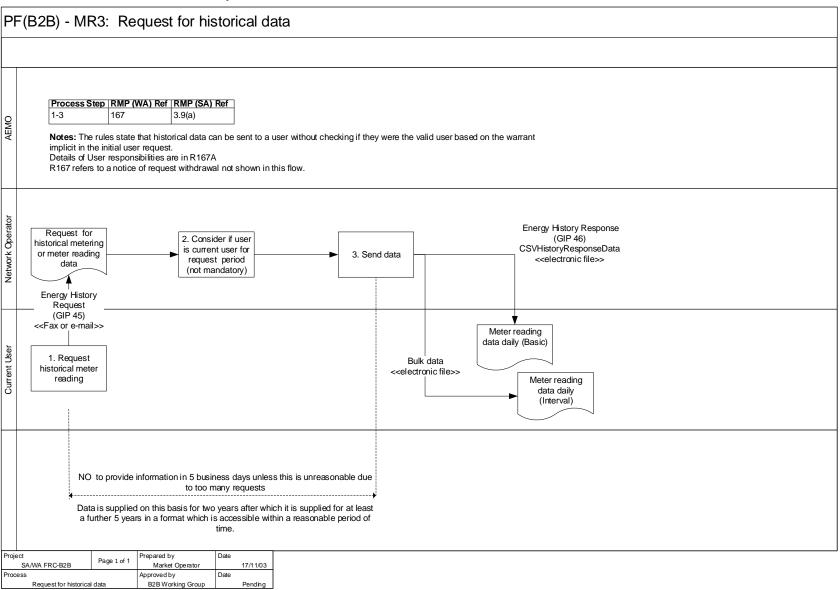


#### 4.2. Process Flow: MR2: Request for change to Meter Reading Schedule



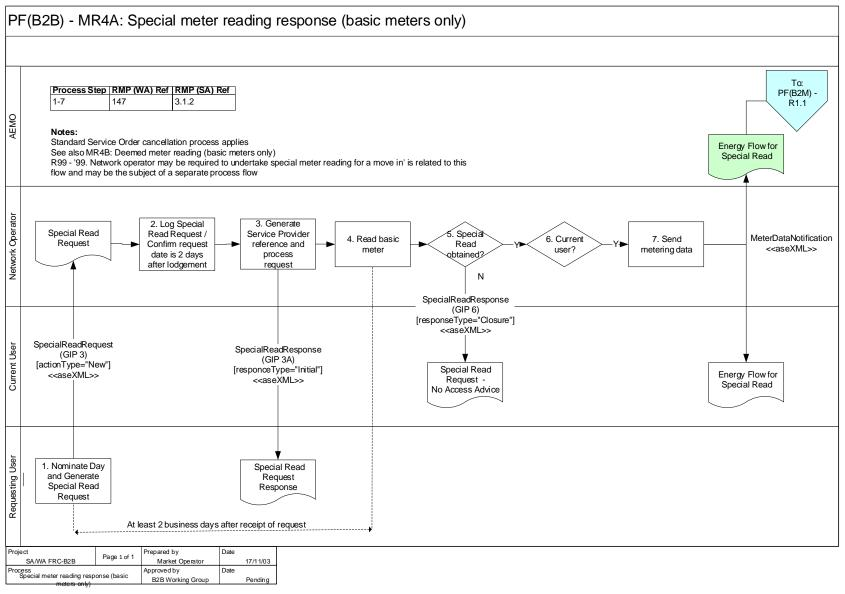


#### 4.3. Process Flow: MR3: Request for historical data



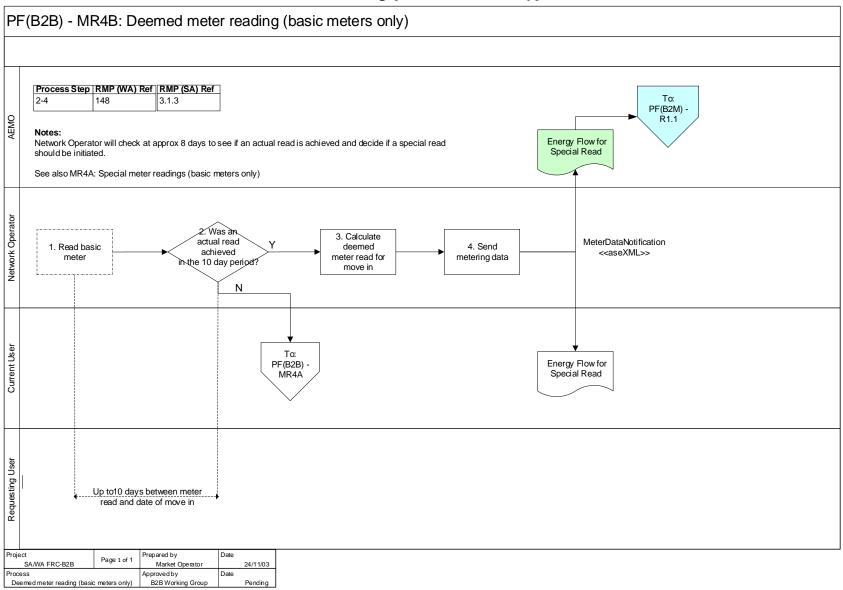


#### 4.4. Process Flow: MR4A: Special meter reading response (basic meters only)



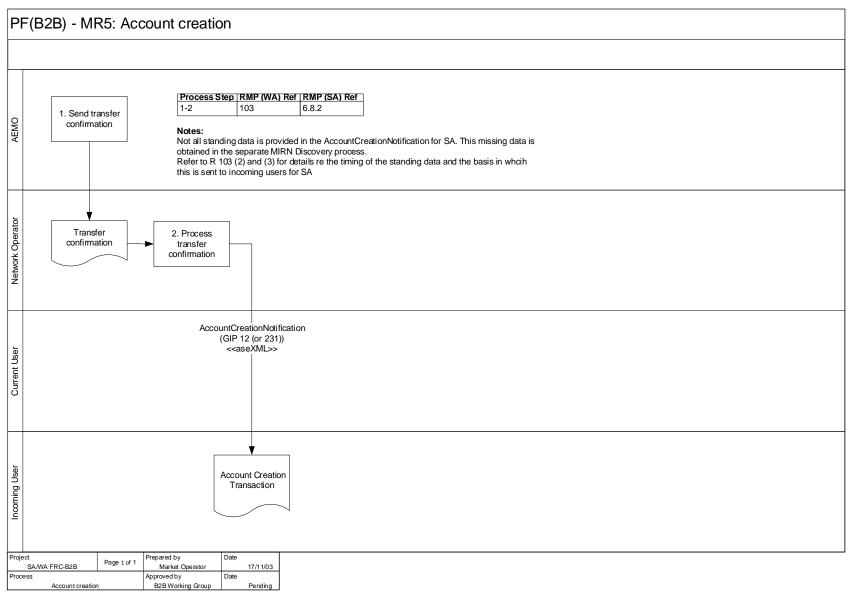


#### 4.5. Process Flow: MR4B: Deemed meter reading (basic meters only)



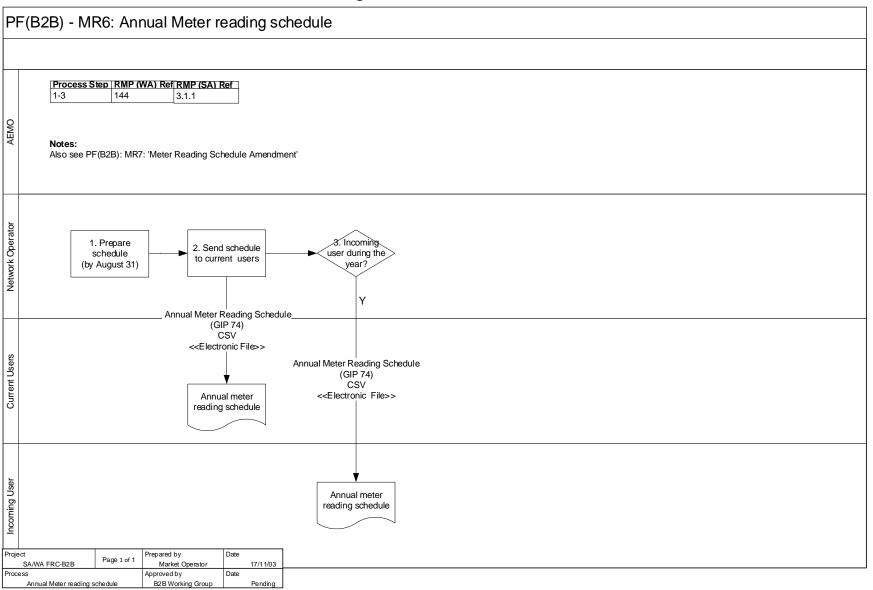


#### 4.6. Process Flow: MR5: Account creation



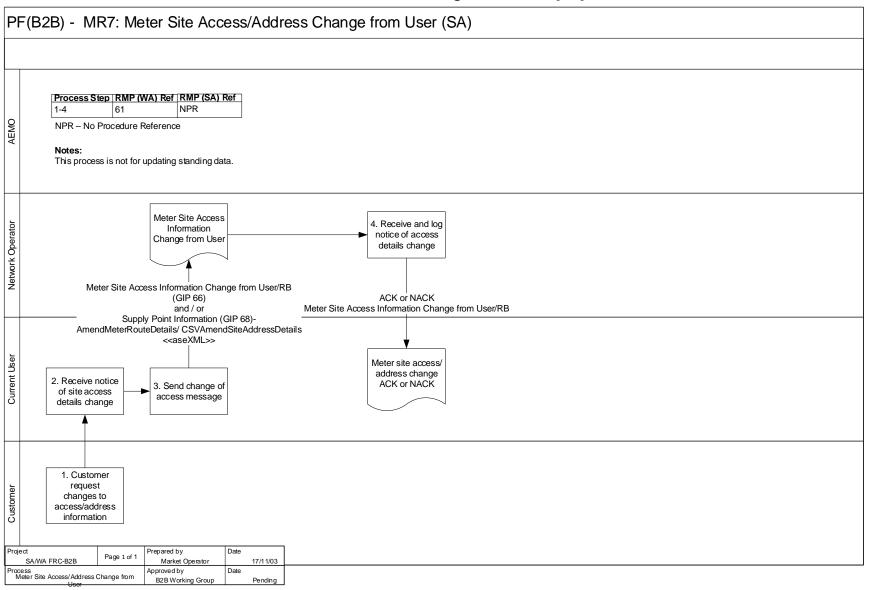


#### 4.7. Process Flow: MR6: Annual Meter reading schedule



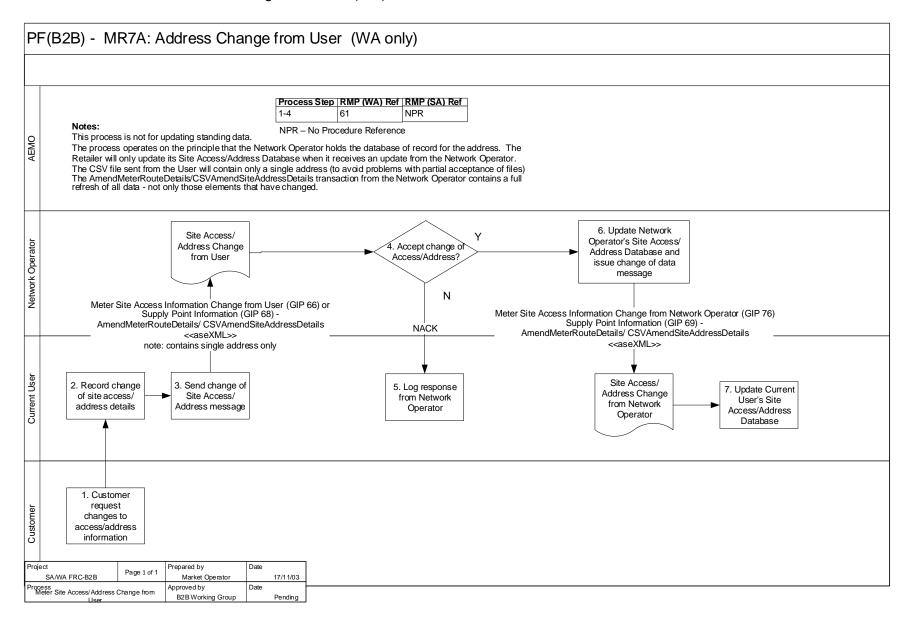


#### 4.8. Process Flow: MR7: Meter Site Access/Address Change from User (SA)






Process Flow: MR7A: Address Change from User (WA)



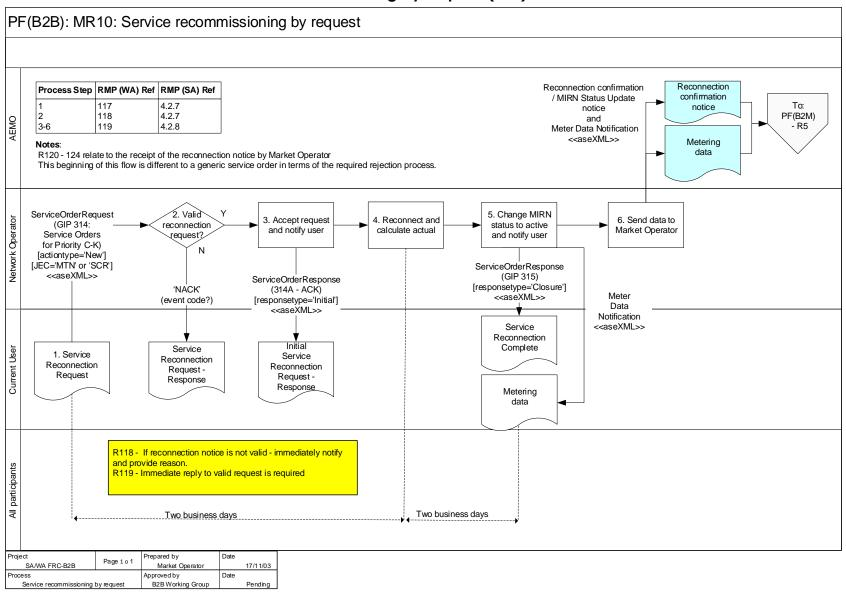


#### 4.9. Process Flow: MR8: Meter Site Access Change from NO



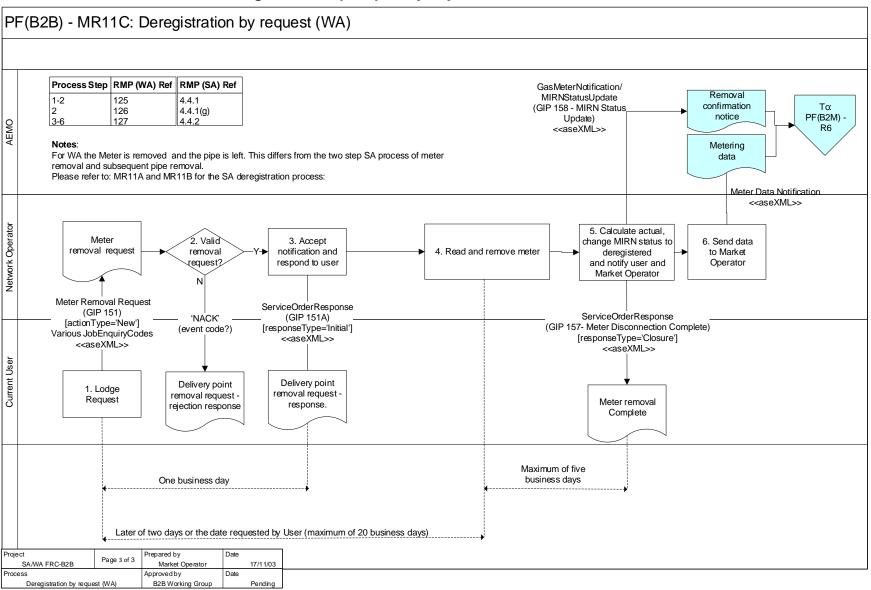


#### 4.10. Process Flow: MR10: Service recommissioning by request (WA)



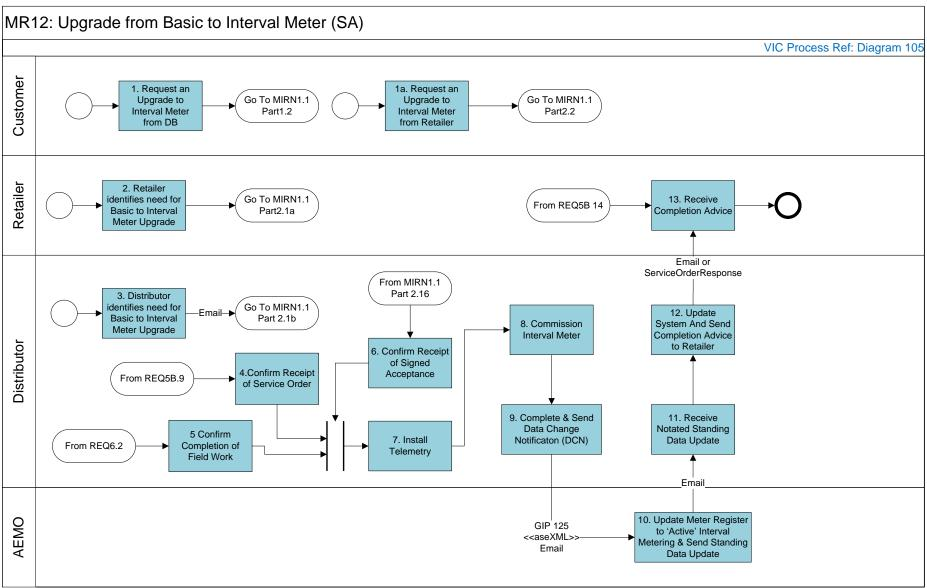


#### 4.11. Process Flow: MR11C: Deregistration by request (WA)



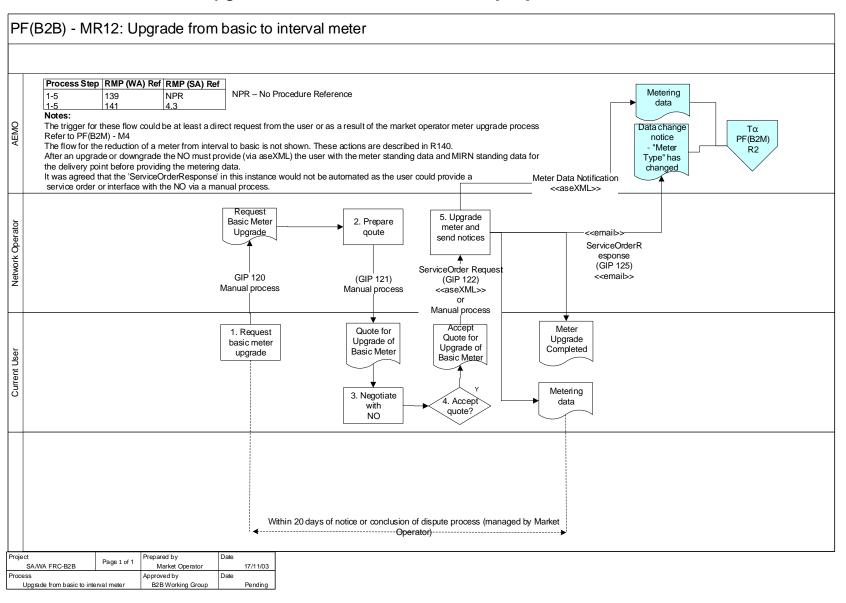


#### 4.12. Process Flow: MR12: Upgrade from basic to interval meter (SA)



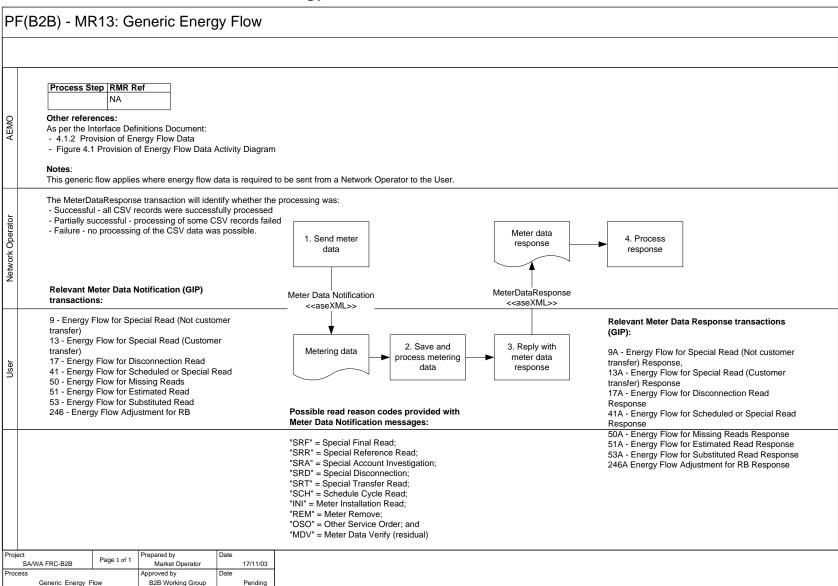


#### 4.13. Process Flow: MR12: Upgrade from basic to interval meter (WA)



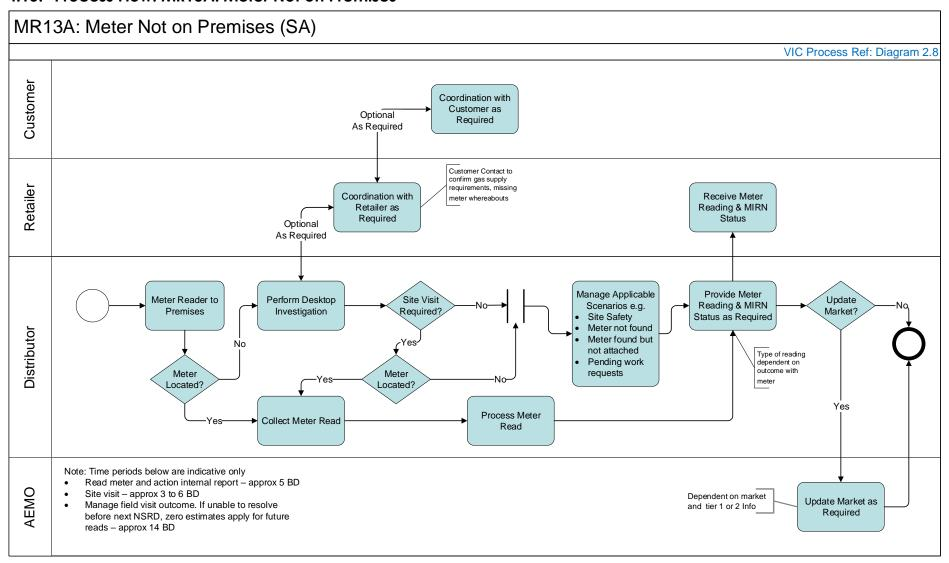


#### 4.14. Process Flow: MR13: Generic Energy Flow



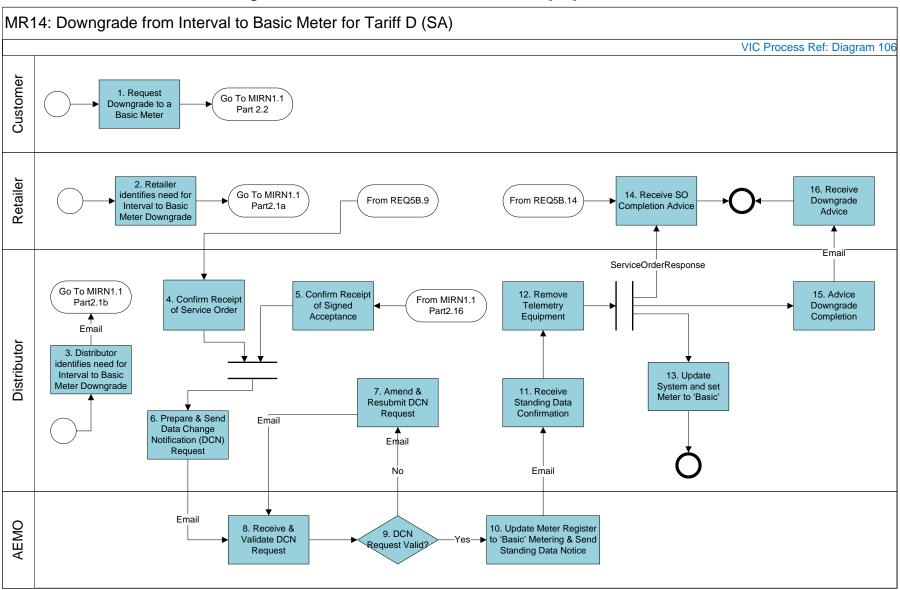


#### 4.15. Process Flow: MR13A: Meter Not on Premises





#### 4.16. Process Flow: MR14: Downgrade from Interval to Basic for Tariff D (SA)



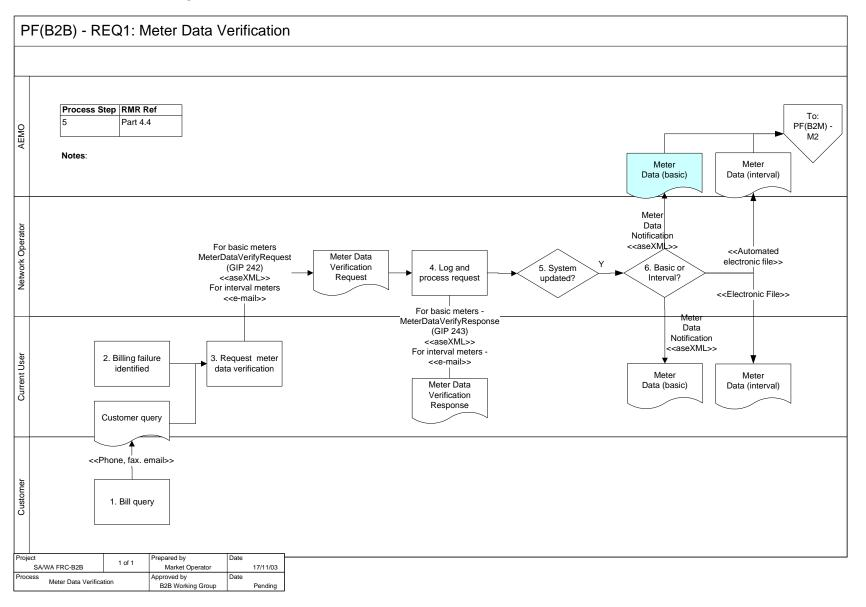


#### 5. 3. REQUESTS AND SERVICE ORDERS

## Requests and Service Orders

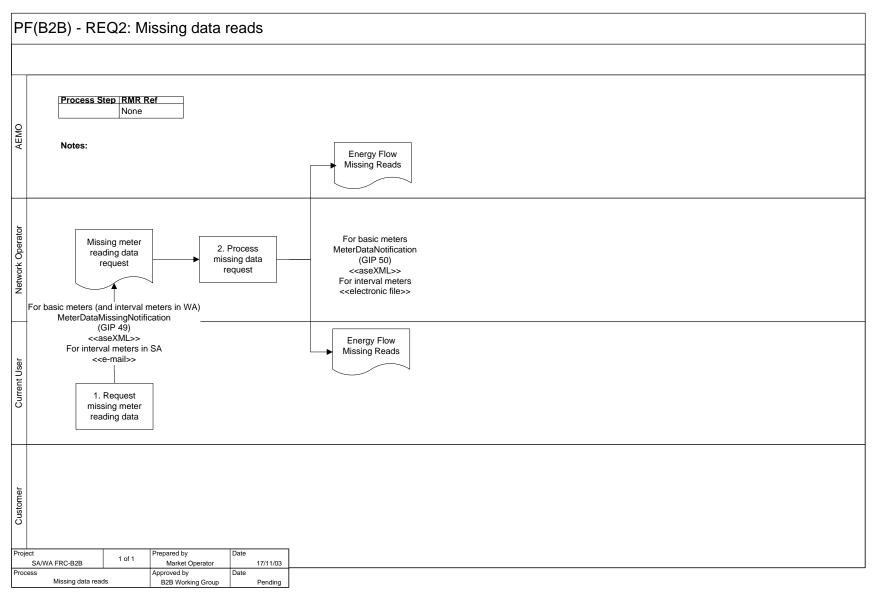


#### 5.1. Process Flow: REQ1: Meter Data Verification



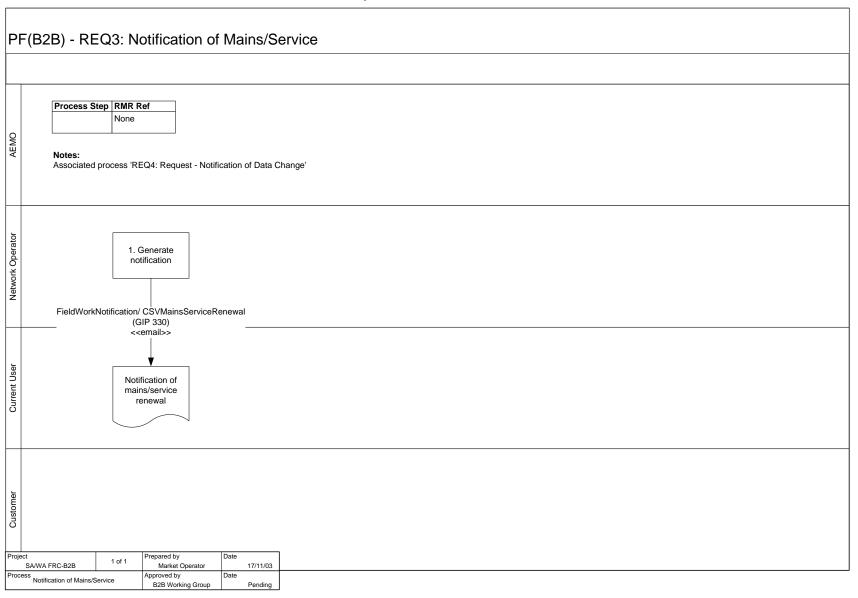


#### 5.2. Process Flow: REQ2: Missing data reads



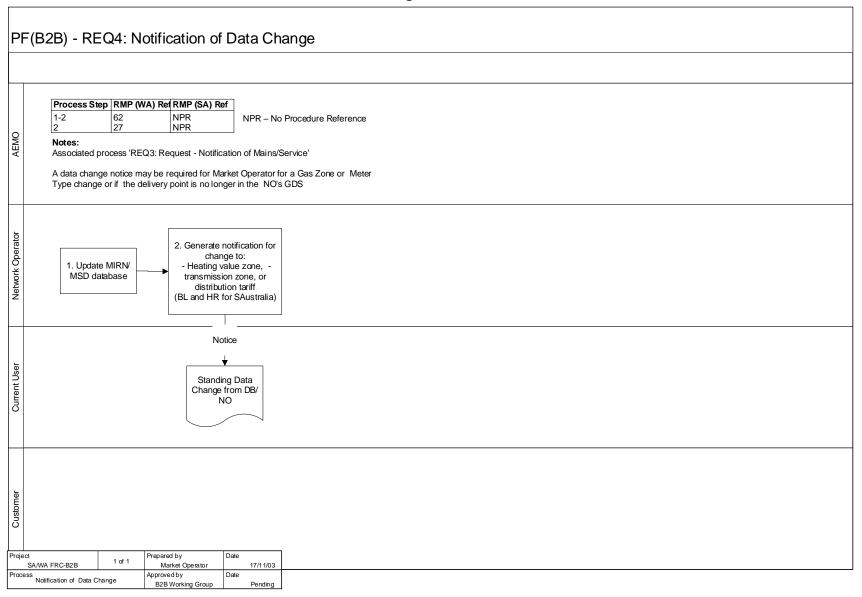


#### 5.3. Process Flow: REQ3: Notification of Mains/Service



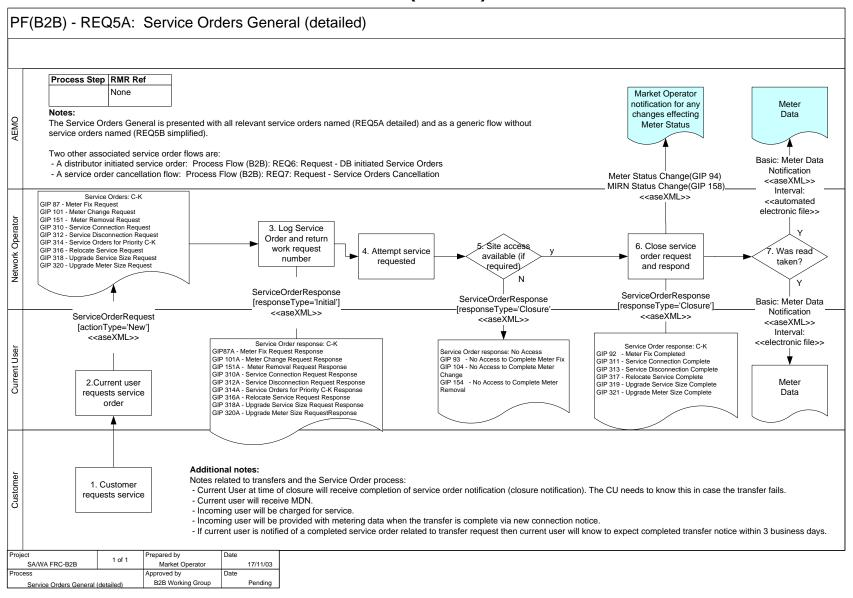


#### 5.4. Process Flow: REQ4: Notification of Data Change



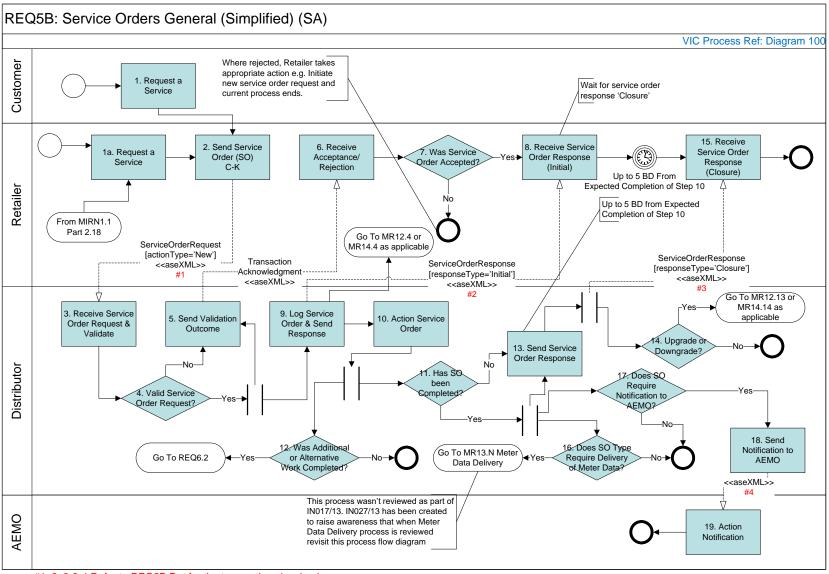


#### 5.5. Process Flow: REQ5A: Service Orders General (detailed) WA



### AEMO AUSTRALIAN ENERGY MARKET OPERATO

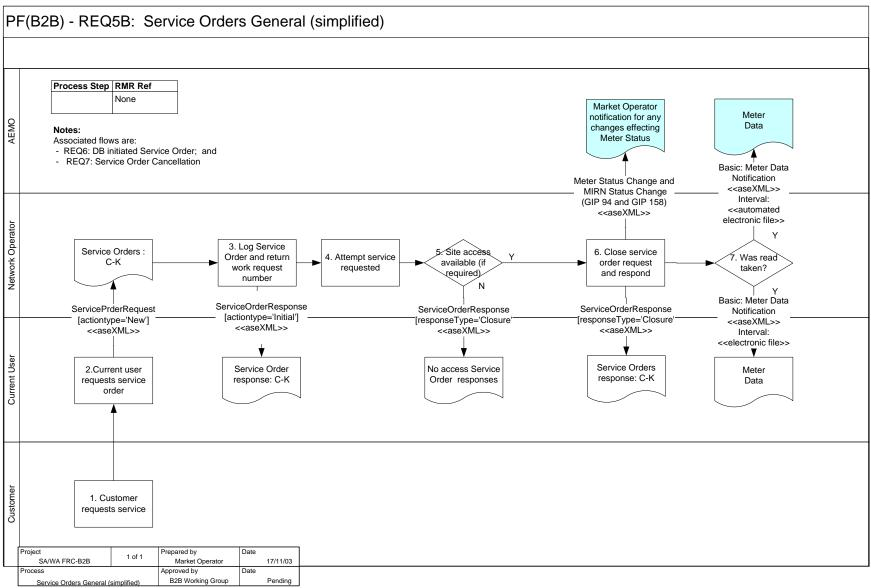
#### 5.6. Process Flow: REQ5B: Service Orders General (SA - simplified)



#1, 2, 3 & 4 Refer to REQ5B Det for the transactions involved



#### 5.7. Process Flow: REQ5B: Service Orders General (WA - simplified)





### 5.8. REQ5B: Det: Service Orders Transaction Table (SA)

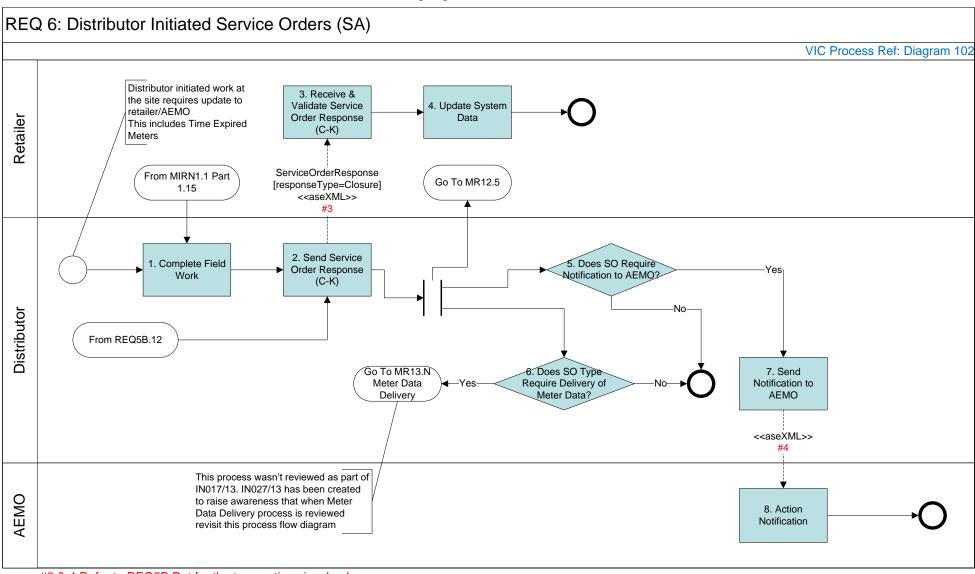
**REQ5B Det: Service Order Transaction Table** 

#1 Service Orders Request C-K	#2 Service Order Response C-K (Initial)	#3 Service Order Response C-K (Final)	#4 Status Change Response
GIP 87 - Meter Fix Request (JEC = MFX)	GIP 87A - Meter Fix Request Response	GIP 92 - Meter Fix Completed	GIP 94 - Meter Fix Notification
		GIP 93 - No Access to Complete Meter Fix	
GIP 101 - Meter Change Request (JEC = MCH)	GIP 101A - Meter Change Request Response	GIP 104 - No Access to Complete Meter Change	
		GIP 108 - Meter Change Completed	
		GIP 125 - Meter Upgrade Completed	
GIP 151 - Meter Removal Request (JEC = MRM)	GIP 151A - Meter Removal Request Response	GIP 154 - No Access to Complete Meter Removal	GIP 158 - MIRN Status Update Notification
		GIP 157 - Meter Removal Completed	
GIP 310 - Service Connection Request (JEC = SCR)	GIP 310A - Service Connection Request Response	GIP 311 - Service Connection Complete	
GIP 312 - Service Disconnection Request (JEC = SDR)	GIP 312A - Service Disconnection Request Response	GIP 313 - Service Disconnection Complete	GIP 158 - MIRN Status Update Notification
GIP 314 - Service Orders for Priority C-K (JEC = All JEC's)	GIP 314A - Service Orders for Priority C-K Response	GIP 315 - Service Orders Completed for Priority A-K	
GIP 316 - Relocate Service Request (JEC = RSR)	GIP 316A - Relocate Service Request Response	GIP 317 - Relocate Service Complete	
GIP 318 - Upgrade Service Size Request (JEC = USR)	GIP 318A - Upgrade Service Size Request Response	GIP 319 - Upgrade Service Size Complete	
GIP 320 - Upgrade Meter Size Request (JEC = UMS)	GIP 320A - Upgrade Meter Size Request Response	GIP 321 - Upgrade Meter Size Complete	

JEC = Job Enquiry



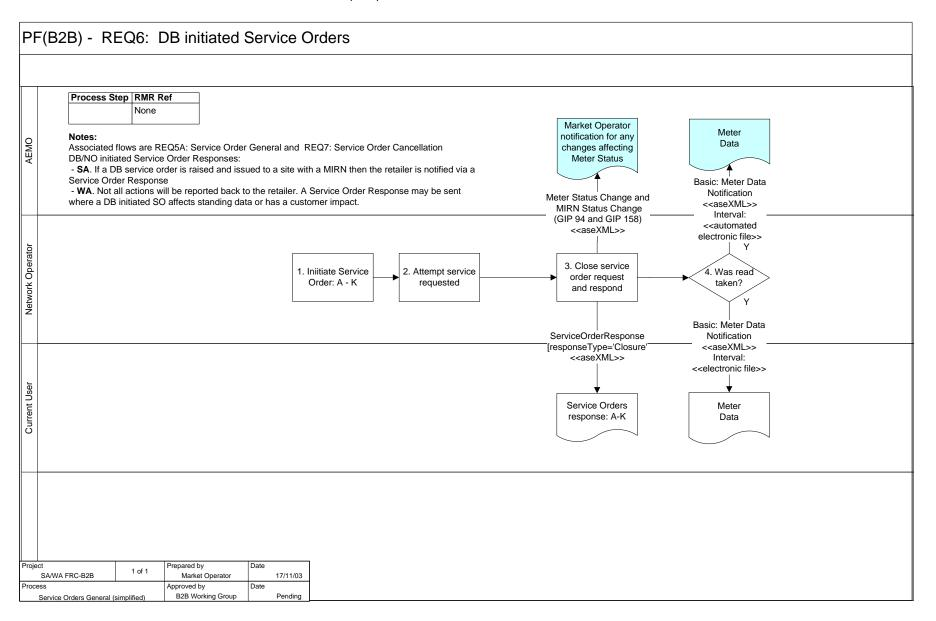
#### 5.9. Process Flow: REQ6: DB initiated Service Orders (SA)



#3 & 4 Refer to REQ5B Det for the transactions involved

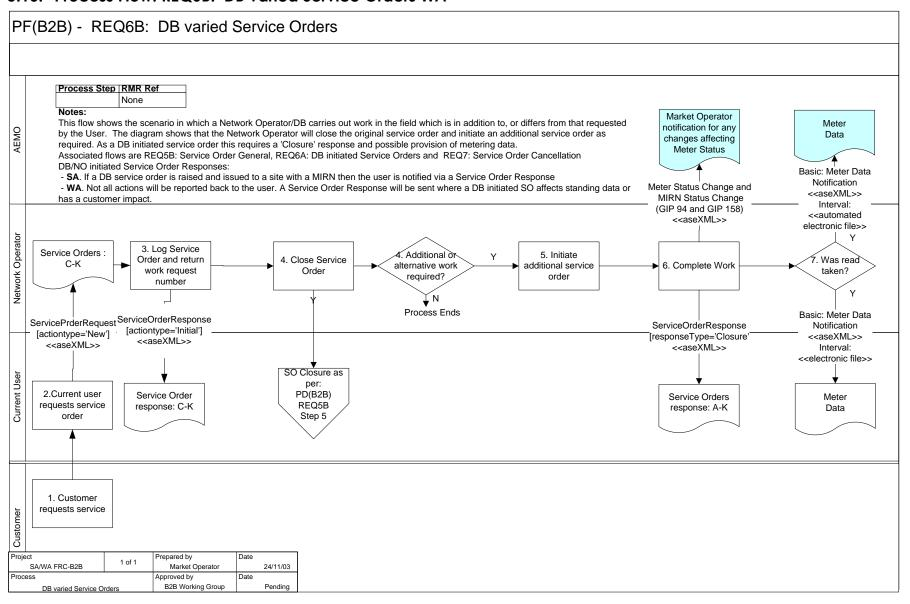


Process Flow: REQ6: DB initiated Service Orders (WA)





#### 5.10. Process Flow: REQ6B: DB varied Service Orders WA





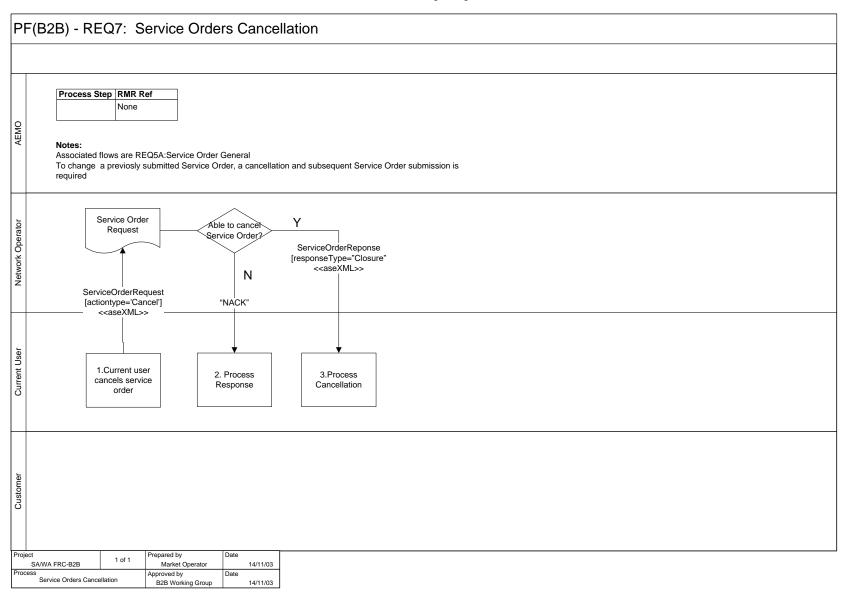
#### 5.11. Process Flow: REQ7: Retailer Initiated Service Orders Cancellation (SA)

#### REQ 7: Retailer Initiated Service Orders Cancellation (SA) VIC Process Ref: Diagram 101 Customer Same day cancellations 1. Request a must also be phoned through Where cancellation is rejected Service order to the original SO will continue to be Cancelled be actioned Retailer takes appropriate action 2. Send Service 7. Was SO 1a. Request a 6. Receive 9. Update System Order (SO) 8. Receive Service Service order to Acceptance/ Cancellation Retailer Order Response Cancellation Data be Cancelled Rejection Accepted? C-K ServiceOrderRequest [actionType='Cancel'] <<aseXML>> Transaction Acknowledgment ServiceOrderResponse <<aseXML>> [responseType=Closure] <<aseXML>> Up to 5 BD from Expected Completion of Step 10 3. Receive Service 5. Send Validation Order Cancellation Outcome & Validate 12. Send Service Order Response Distributor Yes Valid Service 10. Attempt to 1. Can Initial SO **Order Cancel** Cancel Initial SO be Cancelled? Request? Request Where cancellation is rejected the original SO will continue to be actioned

#1 & 3 Refer to REQ5B Det for the transactions involved

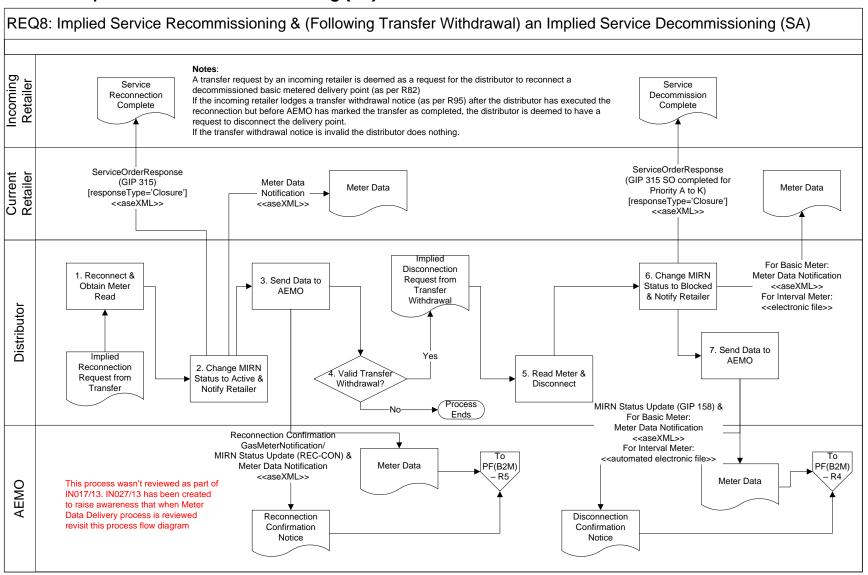


#### 5.12. Process Flow: REQ7: Service Orders Cancellation (WA)



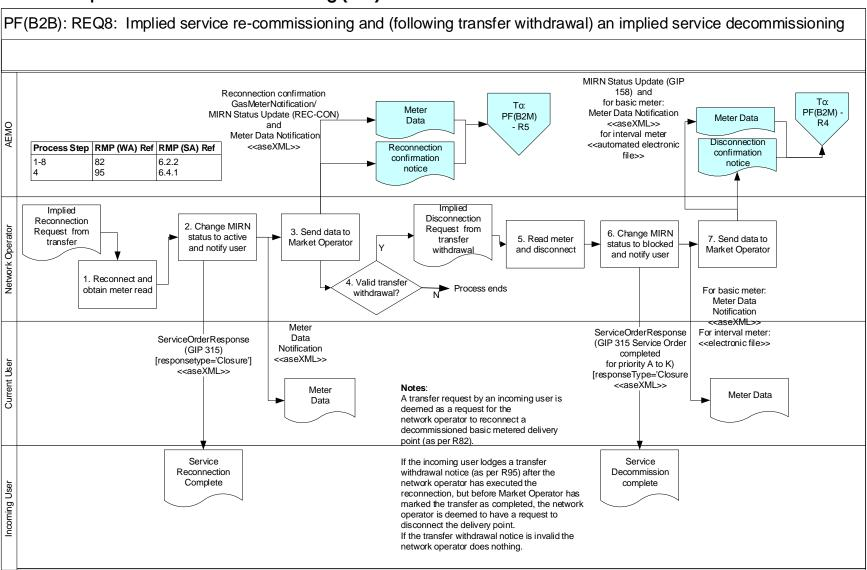


# 5.13. Process Flow: REQ8: Implied service recommissioning and (following transfer withdrawal) an implied service de-commissioning (SA)





# 5.14. Process Flow: REQ8: Implied service re-commissioning and (following transfer withdrawal) an implied service de-commissioning (WA)



Page 50 of 50